



# Article Farmers' Knowledge, Perceptions and Attitudes on Crop-Dairy Goat Integration Farming System in Elgeyo Marakwet County

Juliana Cheboi<sup>1,\*</sup>, Henry Greathead<sup>2</sup>, Thobela Nkukwana<sup>3</sup> and Marshall Keyster<sup>4</sup>

- <sup>1</sup> Department of Plant Science and Crop Protection, University of Nairobi, Nairobi P.O. Box 30197-00100, Kenya
- <sup>2</sup> School of Biology, University of Leeds, Leeds LS2 9JT, UK; h.m.r.greathead@leeds.ac.uk
- <sup>3</sup> Department of Animal Sciences, University of Pretoria, Pretoria 0002, South Africa; thobela.nkukwana@up.ac.za
- <sup>4</sup> Department of Biotechnology, University of the Western Cape, Cape Town 7535, South Africa; mkeyster@uwc.ac.za
- \* Correspondence: juliana.cheboi@uonbi.ac.ke; Tel.: +254-727298411

Abstract: Several interventions have been promoted in dry areas to improve food and nutrition insecurity. However, studies on the key drivers influencing adoption and uptake are limited. Therefore, research was undertaken to investigate farmers' knowledge, perceptions and attitudes on an integrated crop-dairy goat farming system in Elgeyo Marakwet. A cross-sectional study entailing a household survey of 201 respondents, six key informant interviews and eight focus group discussions was undertaken. This study utilized a multi-stage sampling procedure to sample the farmers and calculated the sample size using Krejcie and Morgan tables. Quantitative data were subjected to descriptive and inferential statistics using SPSS software version 22, while qualitative data were analysed using N-vivo software version 10 through the Framework Analysis method. The findings show that drought (84.6%), change in rainfall pattern (77.6%), farm size (57.2%), unavailability of quality seeds (52.2%), fodder acreage (58.7%), diseases (69.7%) and pest severity (68.7%) are the principal drivers for adoption of the integrated crop-dairy goat farming system. Dairy goats are associated with women in this community since they are regarded as small animals and have no monetary value, hence increasing the participation of women in the access, control and decision making of agricultural resources. To increase adoption, strategies focusing on improving water supply, quality seeds, agro-veterinary services and production are advocated.

**Keywords:** climate-smart agriculture; improved household livelihoods; sustainable food; nutrition and income; smallholder farmers; integrated farming system; adoption indicators; Elgeyo Marakwet County

# 1. Introduction

Agriculture continues to contribute significantly to Kenya's economic growth, accounting for 20% of the country's Gross Domestic Product (GDP) and an additional 27% indirectly through its links [1]. In Kenya, agronomy employs more than 40% of the total labour force and more than 70% of the rural population [2], contributing 65% of the country's total export revenues [2]. The agricultural GDP largely comprises the crop, livestock and fishing sub-sectors, which each contribute about 78%, 20% and 2%, respectively [2]. However, due to the negative impacts of climate change on the production of crops, pastures and cattle, agriculture has significantly declined in contribution. Reduced agricultural output, crop losses and infrastructural damage are some of the most detrimental effects of climate change in Africa, including Kenya [3]. Kenya's most vulnerable areas to climate change are the drier regions where the effects of climate change are huge. Thirty-eight percent of Kenya's population lives in this dry region popularly known as arid and semi-arid lands (ASAL), which account for 89% of Kenya's land area [4]. The ASALs are characterized by droughts, weather shocks, poverty, flooding, soil degradation and overgrazing, which, in



Citation: Cheboi, J.; Greathead, H.; Nkukwana, T.; Keyster, M. Farmers' Knowledge, Perceptions and Attitudes on Crop-Dairy Goat Integration Farming System in Elgeyo Marakwet County. *Sustainability* **2024**, *16*, 164. https:// doi.org/10.3390/su16010164

Academic Editor: Michael S. Carolan

Received: 30 October 2023 Revised: 18 December 2023 Accepted: 21 December 2023 Published: 23 December 2023



**Copyright:** © 2023 by the authors. Licensee MDPI, Basel, Switzerland. This article is an open access article distributed under the terms and conditions of the Creative Commons Attribution (CC BY) license (https:// creativecommons.org/licenses/by/ 4.0/). turn, compromise food and nutrition security and livelihoods [3,5,6]. Recurrent drought, food insecurity and undernutrition, changed patterns of diseases and environmental degradation are further undermining people's way of life [3,6].

These changes have a particularly negative impact on smallholder farmers in this dry region, which frequently experience livestock losses, crop failures and other losses of income and livelihood [1,2,5]. The climate change response of agri-food systems toward food security, adaptation and mitigation depends critically on climate-smart crops. Goats (*Capra hircus*) are a good example because of their ability to produce meat, leather, milk and manure that is used as fertilizer in arid and semi-arid regions [7]. As stated by the FAO (2015), building the resilience of agricultural systems by implementing measures that are very system- and local-specific is very important [8]. It is critical to keep in mind that growing forage and feed crops is a crucial part of developing resistance to climate change [8]. Crops like pigeonpea and orange flesh sweet potatoes provide a range of adaptation options as human foods, animals feed and soil enhancement [9]. Tot Division in Elgeyo Marakwet County is ranked as one of the ASAL zones in Kenya. The area is prone to cattle rustling, low livestock production, low crop production and patriarchal systems. Livestock and subsistence farming are the main sources of livelihood to most households. However, food insecurity and malnutrition still remain a major challenge.

To address these challenges, there is a need to promote famine intervention projects with the intention of reducing food and nutritional insecurities. One of the identified projects was an integrated climate-smart crop–dairy goat farming system, which entailed the promotion of dairy goats, pigeonpea and sweet potatoes implemented among women and youth farmers' groups. Pigeonpea and sweet potato are good cover crops that fix nitrogen into the soil and minimize soil erosion, respectively [10,11]. On the other hand, dairy goats occupy little space, mature early and have a high survival rate in drought environments [12]. To improve climate change adaptation, it is important to comprehend smallholder farmers' knowledge, perspectives, cultural norms and attitudes toward novel interventions like climate-smart agriculture, including its indicators, causes, impacts and challenges [5]. The information may highlight shortcomings in agronomic intervention and practices [13] and provide evidence to improve community-based climate change adaptation programs [14]. Using a mixed-methods approach, this article evaluates farmers' knowledge, attitudes and practices in the adoption of climate-smart crop-dairy goat farming system among smallholders in Elgeyo Marakwet County, Kenya.

#### 2. Materials and Methods

#### 2.1. Study Site

This study was undertaken in Tot Division, Elgeyo Marakwet County, which is one of Kenya's 47 counties. It is located in the former Rift Valley Province, with its capital and largest town in Iten. It borders the counties of West Pokot to the North, Baringo County to the East, Uasin Gishu to the southwest and Trans Nzoia to the Northwest (Figure 1). Tot Division is ranked as one of the ASAL zones in Kenya. The area is prone to cattle rustling, low livestock production, low crop production and patriarchal systems. Livestock and subsistence farming are the main sources of livelihood to most households.

#### 2.2. Study Design

This study uses a mixed-methods approach to evaluate the influence of knowledge, attitudes and practices in the adoption of a climate-smart crop-dairy goat farming system among smallholder farmers in Tot Division, Elgeyo Marakwet County, Kenya, in 2023. The qualitative and quantitative approaches are important for triangulation purposes and assist in generating holistic evidence for improvements in the uptake of the integrated program and overcomes the inherent drawbacks brought on by using a single method.

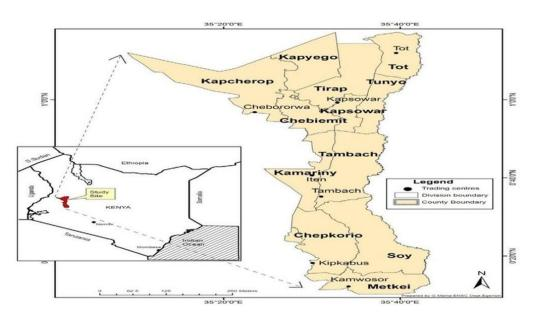


Figure 1. Map of Kenya showing the study site; Tot division; Elgeyo Marakwet County.

#### 2.3. Sampling Procedure and Sample Size Calculation

Farmers who had implemented the integrated farming system were chosen using a multi-stage sampling technique to participate in the survey. A purposeful selection of the sub-County was performed in the initial phase. About 201 farmers were chosen at random from a list created with the assistance of sub-County livestock and agricultural officers from four locations (Mokoro, Murkutwo, Ketut and Chechan) based on Krejcie and Morgan tables. A thematic questionnaire was used to collect data on farmers' demographics, household characteristics, knowledge, perceptions and attitudes on adoption of integrated crop-goat dairy farming. The knowledge, perception and attitude were quantified using Likert-like scale questions.

Key informant interviews (KIIs) and focus group discussions (FGDs) were conducted to contribute to the qualitative data. Key informant interviews were undertaken among 6 key stakeholders who are knowledgeable on integration farming system, comprising 2 agricultural extension officers, 2 administrative officers and 2 model farmers. A total of eight independent focus group discussions for each gender were conducted. The FGDs were stratified by gender and age into two sessions each for men over 35, women over 35, mixed youth groups between 18 and 35 years old and two mixed sessions of men and women over 35 years. The FGDs were spread across the four locations, and each group had a minimum of 10 participants. Groups and participants were selected in consultation with group leaders and agricultural extension officers. The FGD guide focused on the understanding of the integrated crop-dairy goat production system, farming experience, benefits, push and pull factors, extension officer support, value addition approaches, constraints and opportunities. Six key interviews were undertaken with informants knowledgeable and willing to share information related to the study with bias to farming model relevance, coherence, coverage, effectiveness, sustainability and potential impact. Discussions and interviews were conducted in local dialects by a trained team of facilitators and interviewers. Notes and recordings were made following consent from the participants, then transcribed and translated into English.

#### 2.4. Data Analysis

The data were collected and entered into Kobo and then exported to SPSS for descriptive, inferential and factor analysis, and composite scores were calculated. Quantitative data were analysed using SPSS software version 22 and subjected to descriptive and inferential statistics factor analysis, and composite scores were calculated, while qualitative data were analysed in N-vivo software version 10 through the Framework Analysis method.

# 3. Results

# 3.1. Socio-demographic Characteristics of the Respondents

The socio-demographic characteristics of the farmers are presented in Table 1. The majority of the respondents were female (83.1%), married (91%), lived in a permanent house (63.2%) and had a diverse education background. Most respondents had attained secondary education (36.3%), primary (33.8%) and tertiary (20.4%), with fewer people having no formal education (5.0%) and adult education (4.5%). The average family size was  $6.39 \pm 2.408$ , with an average number of under-5 year olds of  $0.78 \pm 0.850$ . The main source of water for farming was from the river (58%). The majority of the respondents (92.5%) farmed less than one hectare of land that was mainly inherited (98.5%).

Table 1. Socio-demographic and economic characteristics of the respondents.

Parameter	Frequency; % ( <i>n</i> = 201)	
Gender		
Female	167 (83.1%)	
Male	34 (16.9%)	
Relationship to the Household head		
Self	41 (20.4%)	
Wife	146 (72.6%)	
Family member	14 (7.0%)	
Level of education		
No formal education	10 (5.0%)	
Adult education	9 (4.5%)	
Primary school	68 (33.8%)	
Secondary school	73 (36.3%)	
Tertiary	41 (20.4%)	
Marital status		
Single	8 (4.0%)	
Married	183 (91.0%)	
Widowed	10 (5.0%)	
Main occupation		
Food Crop farming	89 (44.3%)	
Livestock farming	50 (24.9%)	
Trader/Service	46 (22.9%)	
Formal salaried employee	16 (8.0%)	
Type of house		
Permanent	127 (63.2%)	
Semi-permanent	74 (36.8%)	
Source of water for farming		
Piped	77 (38.3%)	
River	118 (58.7%)	
Rainfall	6 (3.0%)	
Water accessibility		
Always	33 (16.4%)	
Very often	27 (13.4%)	
Sometimes	116 (57.7%)	
Rarely	25 (12.4%)	
Average family size	$6.39 \pm 2.408$	
Average number of under 5 years old	$0.78\pm0.850$	
verage land size of integrated farming (hectares)	$0.72 \pm 1.402$	

#### 3.2. Dairy Goat Production System

#### 3.2.1. Dairy Goat Farming Practices

All the respondents kept 1–5 dairy goats; the average was 1.70  $\pm$ 0.901. The dairy goats were either donated by an NGO (49.3%), farmer purchased (23.4%), group exchanged (18.4%) or government supplied (9.0%). The average milk production per farmer was 1.5 L per day and was sold at an average price of KSH 100.23  $\pm$  0.642. The majority of the farmers had practiced dairy farming for one year (40.8%) and some for two years (37.8%). These farmers identified that the improved breeds are profitable despite the challenge of being susceptible to pests and diseases like East coast fever.

"The improved goats are susceptible to diseases hence needs very close management. This has resulted to a decrease in the number of goats that we have currently from the previous number"

Embok and Chamkau group.

# 3.2.2. Income Generation

The majority of the farmers generated income through selling manure (52.2%), culling male goats (47.8%) and selling milk (44.8%; Figure 2). However, the market for male goats was poor due to oversupply. This was shared by the Cherugus group during focus group discussions.

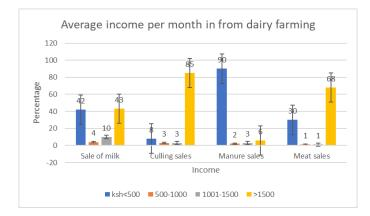


Figure 2. Range of prices of generated income from diverse products per month.

"The male goats do really well, but where to sell them is a problem. This is due to over production in the markets when every group produces the same. One may even end up selling at a loss. The number produced exceed the consuming population. This now calls for formation of cooperatives to negotiate the market price. The female goat is fetching good price at a minimum of Kshs. 10,000"

#### Cherugus FGD.

The farmers utilized their income from dairy goat farming in various ways, as shown in Table 2. They use the income to sustain basic needs like buying food very frequently (32.7%), while 37.8% frequently used it to pay school fees and pay medical bills (19.8%).

This was emphasized by most groups in the focus group discussions:

"This project has really helped us. We have managed to pay school fees for our children, pay medical bills and provide milk to our children hence reducing the malnutrition rate"

(Chemir, Kamtolim and Kutos women group FGD).

Income Use % ( <i>n</i> = 201)				
	Not Frequently (%)	Frequently (%)	Very Frequently (%)	Total (%)
Purchase food	41.8	25.5	32.7	100
Purchase of clothes	98.2	0	1.8	100
Paying fees	45	37.8	17.1	100
Medical purpose	66.7	19.8	13.5	100

Table 2. Various ways of income of utilization from dairy goat farming in the households.

# 3.2.3. Breeds of Goats Kept

A total of three dairy goat breeds were reported to have been donated to farmers (Toggenburg, Alpine and Saanen) in the community. In addition to the dairy goats, 46.3% still kept local goats primarily for home consumption (96.8%), income (89.2%) and for social prestige (9.7%). The average price for a mature dairy goat was KSH 10,826.37  $\pm$  1923.06 compared to KSH 5000 for a local breed. The dairy goats were reported to be higher yielding (92.5%), more profitable (82.3%), but costlier to keep (51.2%) than the local breeds. This was expressed by one of the farmers who said:

"The improved breeds have really helped us by improving our livelihood and has solved hunger issues. These breeds can give an average of two litres of milk per day which one can sell at Kshs. 100 per litre while the local breed can yield a half a litre"

(Kamtolim women group FGD).

#### 3.2.4. Production Systems

The farmers employed diverse production systems (Figure 3). Semi-zero grazing (45%) was a commonly used dairy production system. Other methods included zero grazing 39%, tethering 12% and free range 4%. Owning improved goats and practicing the integrated farming system appeared to enhance the safety of humans and animals, given that people do not have to look for pasture away from the homestead, unlike the traditional animals, characterized to be browsers and kept in a free-range system, hence reducing the risk of encountering bandits, as reported by one of the respondents.

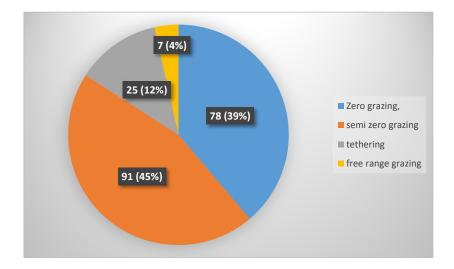


Figure 3. Varied types of dairy goat production systems.

"Our area is a cattle rustling zone therefore, does not allow us to own a large number of goats because there is risk of losing them to bandits but with these few improved breeds you can own about five of them with easy management and high milk production"

 $(Embok\ youth\ group\ FGD).$ 

# 3.3. Pigeonpea Farming

#### Types of Pigeonpea grown and traits of preference:

This study revealed that few (17.9%) of the respondents in the Endo ward grow Pigeonpea. However, the medium-duration variety (63.9%) is commonly grown, followed by long-duration (27.8%), with the least being short-duration (1.5%). The medium-duration varieties were preferred as they are high yielding (97.1%), early maturing (82.4%) and cook fast (67%). Long duration was preferred due to their tolerance to pests and diseases (100; Table 3). The adoption of Pigeonpea would improve production, consumption and healthy diets. The negative drivers across the three varieties are a lack of good taste and long cooking time, as explained by some respondents.

Table 3. Types of Pigeonpea preferred by the farmers and traits of preference.

	Early Maturing	High Yielding	Good Taste	Pest and Disease Tolerance	Cooks Very Fast
Short duration	96	83	22	70	39
Medium duration	82.4	97.1	133	67	67
Long duration	10	20	0	100	30

The numbers indicate the percentage of farmers preferring a particular type of pigeonpea based on the respective trait.

"These Pigeonpea have a very bad smell, taste and take the whole day cooking consuming our firewood and charcoal. However, our animals love the leaves and pods and when they feed on them, they produce a lot of milk. They also survive with little water"

(Chemir women group, FGD).

#### 3.4. Sweet Potato Production

A total of three sweet potato varieties were identified to be cultivated in the study area (white, yellow and orange fleshed). Sweet potato was grown by 10% of the study respondents, and the universally grown cultivar was red-skin white-fleshed sweet potatoes. Good taste (80%), tolerance to pest and diseases (60%), early maturity (60%), high yielding (50%) and cooking time (45%) were the key drivers to its preference. The average area under sweet potatoes was  $0.30 \pm 0.041$  hectares, with average production of  $106.05 \pm 160.12$  kg/ha. The small area under production is due to limited seed sources. Some respondents explained that:

"We don't have specific source of seed. Majority of us obtained it from friends, we also recycle the seed more than 6 years. A new variety called orange fleshed was recently introduced by the County government but because of drought the crop did not survive and we lost the seed material. Training farmers on seed sourcing and preservation is more likely to increase adoption"

(Chamkau youth group, FGD).

# 3.4.1. Benefits of the Integrated Crop–Dairy Goat Farming System

Farmers embraced the integrated crop–dairy goat farming system, as per the evidence from the survey data, key informant interviews and focus group discussions. One of the key informants (livestock extension officer) said "Farmers have embraced integrated crop–dairy goat farming system. This is because if you compared goats to cows, a dairy goat is a very small animal and you can take care of it within a small space, less feed and shorter gestation period, whereas a cow you will have to look for a lot of feeds that can cost you the whole day. Additionally, the climate smart crops were introduced and truly people adopted them. Its adoption is partial because of extreme drought and the change in the climatic conditions". However, sweet potatoes do not appear to have been fully embraced, partly because of climate-related issues and limited seed source, as narrated by the livestock extension officer: "When it is rainy you find that people are growing it, but when there is drought, they just disappear on their own". Participants' understanding of the integrated crop–dairy goat system was grounded on the integrated crop–dairy goat farming goals and process, community benefits and diverse cohort of beneficiaries. The evidence from key informant interviews and focus group discussions suggests that the integrated crop–dairy goat system was aimed at improving livelihoods of the community through the introduction of adaptable dairy goat breeds and drought-resistant crops that are highly nutritional and environmentally beneficial, as explained by two participants from Chamkau (youth group) and Kamtolim (women group) during focus group discussions.

"We understand integrated crop-dairy goat farming system that is one of the modern agricultures that involves planting of improved seeds and keeping improved goats"

# (Chamkau youth group FGD).

"In addition, integrated crop–dairy goat system was introduced by the county government to women and youth groups with an intention of creating employment and empowering them in this community through formation of farmer's groups"

(*Embok youth group FGD*).

"The project has truly improved our living and farming standards. We received five modern goats and diverse seeds for improved sweet potatoes and Pigeonpea"

(Kamtolim women group FGD).

This preposition was supported by one of the key informants, who explained that "The Pigeonpeas are drought tolerant and require little amount of water to survive. Since its introduction to this community, the crop has offered diverse benefits. Its leaves and empty pods are utilized as animal feeds and the grains are for human consumption" (extension officer-livestock, KII).

The majority of the respondents (73.6%) practiced the integrated farming system at the group level, and only 26.4% had cascaded the practice to the individual level. The key benefits from integrated crop–dairy farming included improved nutritional status, increased income, reduced dependency and a reduction in idleness/engagement in vices such as alcohol brewing and consumption, as reported by the participants.

"Integrated farming has really helped us by improving our livelihood and reducing hunger issues". It has also solved malnutrition issues among our children. It enabled us to form groups which reduced idleness among our members. We have also gained knowledge on how to prepare Kitchen gardening utilizing the goat manure. This has enabled us to continuously supply our homesteads with vegetables hence saving time and money. Additionally, our men stopped drinking alcohol and playing pools"

#### (Chamkau youth group).

Similar narrations were reported by farmers from Cherugus women group: "Life was a little hard (before integrated farming) because we used to buy almost everything but after we planted the improved crops our nutritional status improved, we got more ways of generating income for example selling grains and milk".

One of the respondents from Chamkau youth group reported that "Integrated project has enhanced family, clan and group bonding and reduced social economy gaps within the community. It has reduced the social class gaps since we started having continuous production in terms of food and milk access".

Another respondent from Kamtolim women Group explained that "Integrated crop dairy farming has improved our economy and health of our families. The newly introduced goats are good source of milk. As a result, the rate of malnutrition has greatly reduced. In addition, the crop varieties give a good yield and fetches good money in comparison to the indigenous variety".

3.4.2. Farmers' Knowledge on Pigeonpea and Sweet Potatoes

The findings revealed that farmers held varied and specific knowledge regarding the importance, use and farming of pigeonpea and sweet potatoes. Against the 201 respondents, 80.1% agreed that pigeonpea and sweet potatoes are easier to grow in comparison to other

crops due to their good adaptability (82.6%) to harsh climatic conditions and resistance to disease infestation. Further, 86% and 79.1% of the farmers agreed with propositions that Pigeonpea and sweet potatoes are important commodities for feed supplementation in dairy goat farming and household food security. This is due to their high content of essential vitamins and protein (54.2%), as reported by 63.7% and 54.2% of the farmers, respectively. Proteins and vitamins can provide calories and eliminate nutrient deficiencies among children, pregnant women and the elderly. Pigeonpea and sweet potatoes contain essential vitamins as well as supplementary protein and calories for animal health (61.7%). The two crops also improve soil fertility (84.1%), provide employment opportunities (52.7%) and generate income for the rural population (68.7%; Table 4).

**Table 4.** Level of knowledge on pigeonpea and sweet potato production based on the responses to the questions.

Knowledge Levels	True (%)	Factor Loading 1 <sup>a</sup>	Factor Loading 2 <sup> b</sup>
Pigeonpea and sweet potatoes are well adapted to harsh climatic conditions and disease infestation	82.6		0.936
Pigeonpea and sweet potatoes are easier to grow in comparison to other crops	80.1		0.902
Pigeonpea and sweet potatoes are important commodities for household food security	79.1		0.697
Pigeonpea and sweet potatoes are important commodities for feed supplementation in dairy goat farming	86.1		0.782
Pigeonpea and sweet potatoes production provide employment opportunities for the HH members	52.7	0.729	
Pigeonpea and sweet potatoes production generate income for the rural population	68.7	0.727	
Pigeonpea and sweet potatoes production improve soil fertility	84.1		0.707
Pigeonpea and sweet potatoes contain essential vitamins as well as supplementary protein and calories for human healthy	61.7	0.929	
The high protein and vitamin contents in Pigeonpea and sweet potatoes can eliminate deficiencies among children, pregnant women and the elderly	54.2	0.889	
Pigeonpea and sweet potatoes contain essential vitamins as well as supplementary protein and calories for animal healthy	63.7	0.926	
Eigenvalues		5.49	1.720
Eigenvalues percentage contribution		54.95	17.220
Cumulative percentage of variance explained		54.95	72.160
Kaiser-Meyer-Olkin Measure of Sampling Adequacy		0.881	
Determinant		0.109	
Scale of reliability		0.906	
Bartlett's Test of Sphericity Chi-Square (degrees of freedom)		1354.97 *** (45)	

\*\*\* represent significance at 1% level. <sup>a</sup> Factor 1; represents high preference of variables relating to SMART crop nutritional and economic importance. <sup>b</sup> Factor 2; represents high factor loadings on variables relating to SMART crops adaptability and inputs.

Variations in farmer's knowledge in the adoption of integrated crop–dairy goat farming are summarized into two-factor solutions in Table 4. Factor loadings explain the knowledge and answer preferences. Factor loadings that were greater than 0.3 were considered in interpreting the results. The two-knowledge score explained 72.1% of the variation in farmers 'knowledge. 3.4.3. Perception of Farmers in the Adoption of Integrated Climate-Smart Crop–Dairy Goat Farming

Drought (84.6%), change in rainfall pattern (77.6%), diseases (69.7%), pest severity (68.7%), farm size (57.2%), fodder acreage (58.7%) and unavailability of quality seeds (52.2%) were strongly perceived to influence the level of adoption of the integrated cropdairy goat production system (Table 5). The respondents also agreed that land ownership in the community favours young men 65.2%) but not women (65.7%). Cultural norms and traditions have positively impacted the adoption of the project by women. As explained by one of the key informants, *"The improved dairy goats are perceived by men to be exotic in the community and cannot be used in celebrating cultural activities"* (Extension officer-livestock, KII).

Table 5. Perception scoring and factor loading on integrated crop-dairy goat farming system.

Perception on Integrated Crop-dairy Goat Farming (%)	To a Great Extent	Factor Loading 1 <sup>a</sup>	Factor Loading 2 <sup>b</sup>
What extent does the farm size influence the adoption of integrated crop-dairy goat production system	57.2		0.698
What extent does the fodder acreage influence the dairy goat production	58.7	0.816	
What extent does the unavailability of seeds influence integrated crop-dairy goat production system	52.2	0.637	
What extent does the gender norms in this community influence the implementing integrated crop–dairy goat production system	29.4	0.609	
What extent does land ownership in this community hinder youth from adopting integrated crop–dairy goat production system	34.8	0.857	
What extent does drought influence the level of adopting integrated crop-dairy goat production system	84.6	0.814	
What extent does change in rainfall pattern in the community influence the level of adopting integrated crop-dairy goat production system	77.6	21.4	0.813
What extent does the severity of pest in the community influences the level of adopting integrated crop–dairy goat production system	68.7		0.815
What extent does the diseases in the community influence the level of adopting integrated crop–dairy goat production system	69.7		0.661

<sup>a</sup> Factor 1: represents high factor loadings of variables relating to asset influence. <sup>b</sup> Factor 2: represents high factor loadings on variables relating to impact of climate change.

This was also supported by Cherugus women group, who reported that "These improved goats are not used in tradition ceremonies such as ancestor appease because they are believed not to have the value needed according to our elders". This formed an opportunity for women to take up the project with an intension of producing milk and improving their income, hence empowering their financial power as reported by Kutos women group, "Nowadays, people have come to know that the improved dairy goats can help the entire family by providing milk and selling the surplus to increase income. We have no problem with women owning the improved dairy goats since they are exotic to the community. The milk production from these goats are quite amazing. This has led to reduction in malnutrition rate" (Kutos women group, FGD).

Significant variations in farmers' perception in the adoption of integrated farming system were reported, as summarized into two-factor loadings (Table 5). Seventy-two percent of the variance in the variables is explained by the corresponding factors for the adoption of integration (scale of reliability). The Kaiser–Meyer–Olkin measure of

sampling adequacy was 0.751, which is greater than the recommended minimum of 0.6. This implies that there is inter-correlation among the selected variables. Therefore, an unbiased inference can be made from the perception scores generated. Factor loadings that were greater than 0.3 were considered in interpreting the results. The two-perception score combined explained 62.8% of the variation in farmers' perception.

3.4.4. Attitudes of Farmers in the Adoption of Integrated Climate-Smart Crop–Dairy Goat Farming

This study reported several disagreements and agreements on some of the attitude parameters contributing to the adoption of the integrated system. The participants disagreed that integrated crop–dairy goat farming is a women's activity (48.8%), a poor people's farming activity (51.2%), a cumbersome activity (44.3%), not a profitable farming venture (45.3%) and village elders disapprove adoption of crop–dairy goat integrated farming systems (53.7%) (Table 6).

 Table 6. Attitude levels and factor loading in the adoption of integrated farming system.

Attitudes	Disagree (100%)	Strongly Agree (100%)	Factor Loading 1 <sup>a</sup>	Factor Loading 2 <sup>b</sup>	Factor Loading 3 <sup>c</sup>
Integrated crop-dairy goat farming is a women's activities/business	48.8				0.624
Integrated crop-dairy goat is a poor people's farming activity	51.2			0.760	
Integrated crop-dairy goat is a cumbersome activity	44.3		-0.803		
Integrated crop-dairy goat is not a profitable farming venture	45.3				0.824
Gatekeepers disapprove your adoption of crop–dairy goat integrated farming system	53.7		0.749		
Adoption of integrated crop-dairy goat production system on your farm has/will protect the environment		79.6		0.716	
Eigenvalues			1.43	1.198	1.012
Eigenvalues percentage contribution			23.75	19.970	16.87
Cumulative percentage of variance explained			23.85	43.820	60.69
Kaiser-Meyer-Olkin Measure of Sampling Adequacy			0.516		
Determinant			0.817		
Scale of reliability			0.56		
Bartlett's Test of Sphericity Chi-Square (degrees of freedom)			39.818 *** (15)		

\*\*\* represent significance at 1% level. <sup>a</sup> Factor 1: may represents high factor loadings of variables relating to an increased farming workload. <sup>b</sup> Factor 2: may presents high factor loadings on variables relating to crop–dairy goat integration benefits. <sup>c</sup> Factor 3: may presents high factor loadings on variables relating to crop–dairy goat integration acceptability.

The significant variation in farmers' attitude in the adoption of integrated farming is summarized into three-factor solutions (Table 6). Fifty-seven percent of the variance in the variables is explained by the corresponding factors for the adoption of integration (scale of reliability). The Kaiser–Meyer–Olkin measure of sampling adequacy was 0.516, which is lower than the recommended minimum of 0.6. This implies that there is inadequate inter-correlation among the variables selected. Therefore, an unbiased inference can be

made from the attitude scores generated. Factor loadings that were greater than 0.3 were considered in interpreting the results. The three-attitude scores explain 60.7% of the variation in farmers' attitude.

# 4. Discussion

#### 4.1. Socio-Demographic Characteristics of the Respondents

The findings of this study may be skewed because the integrated farming was modelled through organized women and youth groups. Nevertheless, the finding suggest that women are receptive to integrated crop-dairy goat farming. This is supportive of the need to empower women groups as champions of change, particularly in male-centric communities and conflict-prone regions. Our proposition supports the call by the Food and Agriculture Organization (FAO) for increased female empowerment by enhancing the role of women in agricultural activities [15]. Most of the respondents were married and educated, suggesting that level of education, marital status and families' responsibility entice people to agricultural innovation. This is supported by the finding that marital status has a beneficial influence on the capacity of smallholder women to innovate in agriculture [16]. Furthermost lands in this community are owned by clans and handed down through hereditary means, a phenomenon that may explain the two hectares' average farm size cultivated by farmers. The handing over from one generation to next may explain why farms are small and fragmented. The two hectares' farm size is synonymous with small-scale farmers globally [15]. Water for irrigation was sourced predominantly from rivers, channelled through water furrows owned and managed by clans. The water furrow management system operates on non-bureaucratic principles that water is distributed based on rights to a particular furrow, and each clan decides how to divide the water among members. Women are not allowed to take part in directing and diverting the water from the furrows to their fields [17].

#### 4.2. Knowledge of Farmers in the Adoption of Integrated Climate Smart Crop–Dairy Goat Farming

Integrated crop–dairy goat farming was embraced with less enthusiasm regarding sweet potatoes due to less access to a seed source. The integrated system was adopted because the dairy goats are easy to manage and produce more milk compared to local breeds. The medium-duration pigeonpea was a commonly adopted cultivar due to its good taste and tolerance to pest and diseases, early maturity, high yields and requirement for less cooking time. Likewise, the red sweet potato variety was commonly adopted due to its high yields and drought resilience. The goal to enhance household income, nutritional status, dependency and reduce idleness were the driving forces behind the adoption of integrated farming. These drivers are supported by the available literature [18–20]. The adoption of integrated farming is high at the group level but low at household levels. This may be attributed to the economy of scale theory, stable labour force, more investible talents and increased synergistic power [21]. The goats have, however, not been incorporated into use in cultural practices such as wedding cultural ceremonies.

This study revealed that farmers were knowledgeable that pigeonpea and sweet potatoes are easier to grow in comparison to other crops due to their good adaptability to harsh climatic conditions and resistance to disease infestation. Because of their high levels of protein and critical vitamins, which can offer calories and eradicate deficiency among youngsters, pregnant women and the elderly, the crops also provide significant feed supplementation for dairy goats. These attributes are key indicators for adoption. The respondents agreed with the statement that pigeonpea and sweet potato production provide employment opportunities for household members and improve soil fertility. However, there is inadequate knowledge on value addition and record keeping. Low value addition is a worthwhile venture to increase farm returns and extend product shelf life. As a result of training, a significant positive correlation was noted in farmer's knowledge on integrated

farming approaches among the adopters. These results agree with [23], who revealed significant and positive correlations between knowledge and farmers' adoption behaviour.

#### 4.3. Perception of Farmers in the Adoption of Integrated Climate Smart Crop–Dairy Goat Farming

Respondents perceived drought, change in rainfall pattern, diseases and pest severity as the principal drivers for adoption of the integrated crop–dairy goat production system. Additionally, farmers perceived land ownership and management as reasons for women not adopting the crop–dairy goat production system. The qualitative study revealed that ownership of property was mostly the domain of men in Marakwet. This finding agrees with early studies who reported that ownership of land, cattle stock and rights of disposal were vested in old males [24]. Given that land is a key resource in agriculture, enhancing the rights of women to land ownership and its management is paramount. This is supported by [25], who wrote that women who own land will participate in a greater number of agricultural decisions.

Farm size, unavailability of quality seeds, prices of fodder seeds and fodder acreage were perceived to be key challenges in the adoption of the integrated crop–dairy goat production system. Similarly, Wambugu et al. (2011) [26] reported that ineffective delivery of seeds, extension and research services, inhibitive policies, political interference and frequent droughts hinder the scaling of adoption practice in East Africa. However, cultural practice, labour and plant weeds were rarely perceived to influence the level of adoption. Cultural norms were reported to positively correlate to adoption, suggesting that culture plays a significant role in adoption and behaviour.

#### 4.4. Attitudes of Farmers in the Adoption of Integrated Climate Smart Crop–Dairy Goat Farming

The taste, appearance and quality of pigeonpea grains are not as good as that of other legumes like common beans. The results contradict with findings reported by Saxena that pigeonpea is preferred because of good taste, attractive green colour and good appearance [26]. These attributes depend on the variety and type of grains utilized, green or dry. Nevertheless, pigeonpeas are cheap to produce and maintain compared to other legumes. This is because pigeonpea is among the crops that can survive and yield grains during dry spells when other crops have died due to its osmotic adjustments [27]. Integrated crop–dairy goat farming is a profitable farming venture and neither cumbersome nor a poor-person farming activity. However, it is a time-consuming process compared to the free-range rearing of goats.

#### 5. Conclusions

Designing pathways for adoption and assessing farmers' knowledge, attitudes and practices regarding a new technology are crucial. This study provides evidence that existing groups in society are critical entry points for the introduction and scaling up the adoption practices. The current study revealed that knowledge, attitudes and perception of farmers are critical drivers in the adoption of the integrated climate-smart crop-dairy goat farming system as they influence decision making. Drought, change in rainfall pattern, farm size, unavailability of quality seeds, fodder acreage, diseases and pest severity are reported as the principal drivers for the adoption of the integrated crop-dairy goat production system. Additionally, farmers perceived land ownership and management as reasons for women not adopting the crop-dairy goat production system. To increase adoption, strategies focusing on improving water supply, quality seeds, agro-veterinary services and production should be advocated. In order to entice more groups and enhance the production and consumption of climate-smart crops, there is a need to upscale efforts to inform farmers about the nutritional benefits of the dairy goat milk, orange-fleshed sweet potato and pigeonpea. The Elgeyo Marakwet County administration must include the initiative in their County Integrated Development Plan in order to encourage the sustainable production and consumption of crops and milk products for better nutrition and livelihoods.

Author Contributions: Conceptualization, J.C., H.G., T.N. and M.K.; methodology, J.C., H.G. and T.N.; software, J.C.; validation, J.C., H.G., T.N. and M.K. formal analysis, J.C.; investigation, J.C.; resources, J.C.; data curation, J.C. and H.G.; writing—original draft preparation, J.C., H.G., T.N. and M.K.; writing—review and editing, J.C., H.G. and T.N.; visualization, J.C. and H.G.; supervision, J.C. project administration, J.C.; funding acquisition, J.C. All authors have read and agreed to the published version of the manuscript.

**Funding:** The research was funded by the Food Systems Research Network for Africa (FSNet-Africa). FSNet-Africa is funded by the Global Challenges Research Fund (GCRF) as a Research Excellence project under the partnership between UK Research and Innovation (UKRI) and the African Research Universities Alliance (ARUA). FSNet-Africa is a flagship project in the ARUA Centre of Excellence in Sustainable Food Systems (ARUA-SFS), which is hosted by the University of Pretoria (South Africa) in collaboration with the University of Nairobi (Grant number: ES/T015128/1).

**Institutional Review Board Statement:** The study protocol was reviewed and approved by the KNH-UoN Ethics and Research Committee (https://erc.uonbi.ac.ke/index.php/, accessed on 29 November 2022). Then research permit to undertake the research was provided by The National Council of Science, Technology, and Innovations (NACOSTI-Kenya).

**Informed Consent Statement:** All study participants gave their freely informed consent to participate in the study. Principles of respect and confidentiality were maintained throughout the study.

**Data Availability Statement:** The data presented in this study are available on request from the corresponding author.

Acknowledgments: The authors acknowledge FSNET-Africa for the fellowship and technical support from the County government of Elgeyo Marakwet, Agricultural extension officers, chiefs and village elders. We also thank the farmers from Endo ward, Tot division, for participating in the survey.

**Conflicts of Interest:** The authors declare no conflicts of interest. The funders had no role in the design of the study; in the collection, analyses, or interpretation of data; in the writing of the manuscript; or in the decision to publish the results.

# References

- 1. Central Bank of Kenya. Agriculture Sector Survey. 2023. Available online: https://www.centralbank.go.ke/uploads/market\_perception\_surveys/588251064\_Agriculture%20Survey%20May%202023.pdf (accessed on 29 August 2023).
- World Bank. Climate-Smart Agriculture in Kenya. 2015. Available online: https://climateknowledgeportal.worldbank.org/sites/ default/files/2019-06/CSA%20KENYA%20NOV%2018%202015.pdf (accessed on 29 August 2023).
- Whitaker, E.; Destrijcker, L.; Dieffenbacher, J.C.; Kurnoth, H.E. Climate Security Study: Kenya. 2023. Available online: https: //www.weatheringrisk.org/sites/default/files/document/Climate\_Security\_Study\_Kenya.pdf (accessed on 28 August 2023).
- 4. Government of the Republic of Kenya. Vision 2030 Development Strategy for Northern Kenya and other Arid Lands Final. 2012. Available online: https://repository.kippra.or.ke/handle/123456789/530 (accessed on 28 August 2023).
- Musafiri, C.M.; Kiboi, M.; Macharia, J.; Ng'Etich, O.K.; Kosgei, D.K.; Mulianga, B.; Okoti, M.; Ngetich, F.K. Smallholders' adaptation to climate change in Western Kenya: Considering socioeconomic, institutional and biophysical determinants. *Environ. Chall.* 2022, 7, 100489. [CrossRef]
- Tilly, A; Tima, M; Vivian, N; Mizan, M; Laura, S Climate Change Impacts on Health: Kenya Assessment on Health and Livelihoods. 2021. Available online: https://www.climatecentre.org/wp-content/uploads/RCRC\_IFRC-Country-assessments-KENYA.pdf (accessed on 28 August 2023).
- 7. Sejian, V.; Gaughan, J.; Baumgard, L.; Prasad, C. Climate Change Impact on Livestock: Adaptation and Mitigation; Springer: Berlin/Heidelberg, Germany, 2015. [CrossRef]
- 8. Food and Agriculture Organization of the United Nations (FAO). Climate Change and Food Security: Risks and Responses. 2015. Available online: https://www.fao.org/3/i5188e/I5188E.pdf (accessed on 25 August 2023).
- 9. Food and Agriculture Organization of the United Nations (FAO). *The State of Food and Agriculture. Climate Change, Agriculture and Food Security;* FAO: Rome, Italy, 2016.
- Adebayo, A.A.; Rasheed, A.S.; Joseph, A.A.; Beatrice, O.O.; Olaitan, O.B.; Monsurat, O.A. Olabode Abiola Monsurat. Seed Yield and Proximate Composition of Pigeonpea (*Cajanus cajan*) Seeds from Varying Planting Distances. 2017. Available online: http://www.openscienceonline.com/journal/ijaes (accessed on 25 August 2023).
- Motis, T. Factors to Consider When Selecting a Pigeonpea Variety. 2019. Available online: http://edn.link/2mg7y4 (accessed on 25 August 2023).
- 12. Iñiguez, L. Goats in resource-poor systems in the dry environments of West Asia, Central Asia and the Inter-Andean valleys. In *Small Ruminant Research;* Elsevier: Amsterdam, The Netherlands, 2004; pp. 137–144. [CrossRef]

- 13. Amuji, C.F. The Future of Rain-Fed Horticultural Crops Production in a Changing West African Climate. *Rev. Agric. Sci.* 2021, *9*, 206–220. [CrossRef] [PubMed]
- Musafiri, C.M.; Kiboi, M.; Macharia, J.; Ng'etich, O.K.; Kosgei, D.K.; Mulianga, B.; Ngetich, F.K. Adoption of climate-smart agricultural practices among smallholder farmers in Western Kenya: Do socioeconomic, institutional, and biophysical factors matter? *Heliyon* 2022, *8*, e08677. [CrossRef] [PubMed]
- 15. Food and Agriculture Organization of the United Nations. *The Status of Women in Agrifood Systems*; FAO: Rome, Italy, 2023. [CrossRef]
- 16. Badstue, L.; Petesch, P.; Farnworth, C.R.; Roeven, L.; Hailemariam, M. Women Farmers and Agricultural Innovation: Marital Status and Normative Expectations in Rural Ethiopia. *Sustainability* **2020**, *12*, 9847. [CrossRef]
- 17. Adams, W.M.; Watson, E.E.; Mutiso, S.K. Water, Rules and Gender: Water Rights in an Indigenous Irrigation System, Marakwet, Kenya. *Dev. Chang.* **1997**, *28*, 707–730. [CrossRef]
- Layek, J.; Das, A.; Ansari, M.A.; Mishra, V.K.; Rangappa, K.; Ravisankar, N.; Patra, S.; Baiswar, P.; Ramesh, T.; Hazarika, S.; et al. An integrated organic farming system: Innovations for farm diversification, sustainability, and livelihood improvement of hill farmers. *Front. Sustain. Food Syst.* 2023, 7, 1151113. [CrossRef]
- Schneider, K.; Gugerty, M.K. Agricultural Productivity and Poverty Reduction: Linkages and Pathways. *Evans Sch. Rev.* 2011, 121, 1–27. Available online: https://epar.evans.uw.edu/sites/default/files/Evans%20UW\_Request%20121\_Ag%20Productivity% 20and%20Poverty%20Reduction\_20110110\_ft\_0.pdf (accessed on 25 August 2023). [CrossRef]
- Dixon, J.; Boffa, J.-M.; Williams, T.O.; De Leeuw, J.; Fischer, G.; Van Velthuizen, H. Farming Systems and Food Security in Africa: Priorities for Science and Policy under Global Change. 2015. Available online: https://www.aciar.gov.au/publication/ books-and-manuals/farming-systems-and-food-security-africa-priorities-science-and-policy-under-global (accessed on 20 September 2023).
- 21. Agarwal, B. Can group farms outperform individual family farms? Empirical insights from India. *World Dev.* **2018**, *108*, 57–73. [CrossRef]
- 22. Kiaya, V. Post-Harvest Losses and Strategies to Reduce Them. 2014. Available online: https://www.actioncontrelafaim.org/wp-content/uploads/2018/01/technical\_paper\_phl\_.pdf (accessed on 20 September 2023).
- 23. Chuang, J.-H.; Wang, J.-H.; Liou, Y.-C. Farmers' Knowledge, Attitude, and Adoption of Smart Agriculture Technology in Taiwan. Int. J. Environ. Res. Public Health 2020, 17, 7236. [CrossRef] [PubMed]
- 24. Wily, L.A. The Community Land Act in Kenya Opportunities and Challenges for Communities. Land 2018, 7, 12. [CrossRef]
- 25. Yokying, P.; Lambrecht, I. Landownership and the gender gap in agriculture: Insights from northern Ghana. *Land Use Policy* **2020**, *99*, 105012. [CrossRef]
- Wambugu, C.; Place, F.; Franzel, S. Research, development and scaling-up the adoption of fodder shrub innovations in East Africa. *Int. J. Agric. Sustain.* 2011, 9, 100–109. [CrossRef]
- 27. Saxena, K.B.; Kumar, R.V.; Gowda, C.L. Vegetable pigeonpea—A review. J. Food Legumes 2010, 23, 91–98.

**Disclaimer/Publisher's Note:** The statements, opinions and data contained in all publications are solely those of the individual author(s) and contributor(s) and not of MDPI and/or the editor(s). MDPI and/or the editor(s) disclaim responsibility for any injury to people or property resulting from any ideas, methods, instructions or products referred to in the content.