Are hippos Africa's most influential megaherbivore? A review of ecosystem engineering by the semi-aquatic common hippopotamus

Michael D. Voysey ^{1,*}, P. J. Nico de Bruyn ² and Andrew B. Davies ¹

¹Department of Organismic and Evolutionary Biology, Harvard University, 22 Divinity Avenue, Cambridge, MA 02138, USA

² Department of Zoology and Entomology, Mammal Research Institute, University of Pretoria, Private Bag X20, Hatfield 0028, South Africa

* Author for correspondence (Tel.: +1 617 496 3023; E-mail: michael_voysey@g.harvard.edu).

ABSTRACT

Megaherbivores perform vital ecosystem engineering roles, and have their last remaining stronghold in Africa. Of Africa's remaining megaherbivores, the common hippopotamus (Hippopotamus amphibius) has received the least scientific and conservation attention, despite how influential their ecosystem engineering activities appear to be. Given the potentially crucial ecosystem engineering influence of hippos, as well as mounting conservation concerns threatening their long-term persistence, a review of the evidence for hippos being ecosystem engineers, and the effects of their engineering, is both timely and necessary. In this review, we assess, (i) aspects of hippo biology that underlie their unique ecosystem engineering potential; (ii) evaluate hippo ecological impacts in terrestrial and aquatic environments; (iii) compare the ecosystem engineering influence of hippos to other extant African megaherbivores; (iv) evaluate factors most critical to hippo conservation and ecosystem engineering; and (v)highlight future research directions and challenges that may yield new insights into the ecological role of hippos, and of megaherbivores more broadly. We find that a variety of key life-history traits determine the hippo's unique influence, including their semi-aquatic lifestyle, large body size, specialised gut anatomy, muzzle structure, small and partially webbed feet, and highly gregarious nature. On land, hippos create grazing lawns that contain distinct plant communities and alter fire spatial extent, which shapes woody plant demographics and might assist in maintaining fire-sensitive riverine vegetation. In water, hippos deposit nutrient-rich dung, stimulating aquatic food chains and altering water chemistry and quality, impacting a host of different organisms. Hippo trampling and wallowing alters geomorphological processes, widening riverbanks, creating new river channels, and forming gullies along wellutilised hippo paths. Taken together, we propose that these myriad impacts combine to make hippos Africa's most influential megaherbivore, specifically because of the high diversity and intensity of their ecological impacts compared with other megaherbivores, and because of their unique capacity to transfer nutrients across ecosystem boundaries, enriching both terrestrial and aquatic ecosystems. Nonetheless, water pollution and extraction for agriculture and industry, erratic rainfall patterns and human-hippo conflict, threaten hippo ecosystem engineering and persistence. Therefore, we encourage greater consideration of the unique role of hippos as ecosystem engineers when considering the functional importance of megafauna in African ecosystems, and increased attention to declining hippo habitat and populations, which if unchecked could change the way in which many African ecosystems function.

Key words: aquatic biodiversity, conservation, *Hippopotamus amphibius*, megagrazer, transboundary nutrient cycling, savannas, megafauna.

I. INTRODUCTION

Modification of the physical environment by animals is a key ecological process. When such modifications are large enough that environmental changes are long lasting and affect other organisms, the species responsible for such modifications, or physical state changes, are referred to as ecosystem engineers (Wright & Jones, 2006). Through altering environments, ecosystem engineers not only regulate available resources, but also modify, maintain and create habitats for other species (Jones, Lawton & Shachak, 1994, 1997). However, we are only beginning to understand fully how such animals influence Earth ecosystem functioning (Malhi *et al.*, 2016; Hyvarinen *et al.*, 2021). Advancement in our understanding of animal impacts is hindered because many of the world's largest herbivores – among the most influential ecosystem engineers – are already extinct, or exist in low numbers in isolated and fragmented populations (Ripple *et al.*, 2015; Atwood *et al.*, 2020). Yet, where they still occur, they have large impacts and continue to shape present-day ecosystems. Moreover, 'ghosts' of ecosystem engineers past continue to affect contemporary landscapes and by studying extant engineering species we stand to gain valuable insights into these legacy effects and how they continue to affect current-day ecosystem functioning (Frauendorf *et al.*, 2021; Albertson *et al.*, 2022).

Large herbivores fulfil a particularly important role as ecosystem engineers, modifying their surroundings in distinct and profound ways that promote diversity (Owen-Smith, 1987; Zimov et al., 1995; Gill, 2014; Malhi et al., 2016; Hyvarinen et al., 2021). Owing to their large body size (>1000 kg), megaherbivores are mostly immune to non-human predation (Owen-Smith, 1988), resulting in their populations being maintained closer to limits imposed by vegetation (i.e. bottom-up limited) than smaller herbivores that are subject to predation and often top-down limited (Owen-Smith, 1988). Megaherbivores have extensive impacts on vegetation structure due to their consumption of large amounts of vegetation (Cromsigt & Te Beest, 2014; Guldemond, Purdon & van Aarde, 2017), thereby shaping habitat for themselves and a variety of other species (Pringle, 2008; Le Roux, Kerley & Cromsigt, 2018). Megaherbivores are also capable of roaming over vast distances (Purdon et al., 2018), rendering them especially important for maintaining and regulating spatially expansive ecological processes, such as long-range seed dispersal (Bunney, Bond & Henley, 2017), and nutrient cycling (Doughty et al., 2016). Advancing our understanding of megaherbivore impacts is critical for understanding the role of animals in shaping ecosystem functioning in both present-day ecosystems and where megaherbivores have gone extinct (Malhi et al., 2016; Hyvarinen et al., 2021), and even for understanding the human evolutionary trajectory (Faith et al., 2018; Faith, Rowan & Du, 2019; Owen-Smith, 2021).

Well over 50 megaherbivore species are known to have existed until the late Pleistocene, distributed across all continents other than Antarctica. Today, only 13 species remain, with nine of these occurring in Africa (Malhi *et al.*, 2016). Most megaherbivore species, and a variety of other terrestrial mammals, are thought to have met a sudden demise at the end of the late Pleistocene, approximately 11,000 years ago (Owen-Smith, 1989). Explaining this global megafauna collapse has been a topic of considerable debate, with the prevailing view being that hunting by early humans led to a rapid, global megaherbivore decline (Lyons, Smith & Brown, 2004; Zuo, Smith & Charnov, 2013; Smith *et al.*, 2018; Bradshaw *et al.*, 2021), which is thought to have precipitated declines in smaller mammal species (Owen-Smith, 1987). However, recent evidence also suggests that globally decreasing atmospheric CO₂, beginning long before human arrival (~4.6 million years ago), promoted C4 grasses over C3 woody plants, leading to grassland expansion and consequent declines in megabrowsers (Faith *et al.*, 2018, 2019).

Late Pleistocene extinctions aside, there remains little debate as to the factors responsible for continued contemporary declines in large mammal populations (Ripple *et al.*, 2014, 2015) with humans undoubtedly playing a central role. The pervasive nature of exploitative hunting and land use change by encroaching human societies into previously natural areas has taken an immense toll on wildlife, especially for species that are large and long-lived (Ripple *et al.*, 2015, 2017; Atwood *et al.*, 2020). Given the ecological importance of megaherbivores and their historic and ongoing declines, there is an urgent need to advance our understanding of how megafauna impact ecosystems to anticipate the consequences of further megafauna loss. Furthermore, the current rewilding movement is resulting in the reestablishment of megaherbivore populations in select areas across the globe (Malhi *et al.*, 2016; Svenning *et al.*, 2016), with a subsequent need to understand how such reintroductions might alter ecosystems.

One prominent, yet relatively understudied megaherbivore is the common hippopotamus (Hippopotamus amphibius, hereafter hippo), the fifth-largest living land mammal after the three elephant species and the white rhinoceros Ceratotherium simum (Owen-Smith, 1988). Multiple hippo species have existed since approximately 11–15 million years ago (Mya) where they are first known from East African fossil records, and later throughout Africa, and parts of Europe and Asia (Eltringham, 1999). Today, only two extant species remain, the pygmy hippo Hexaprotodon liberiensis, a much smaller species restricted to isolated forest fragments in West Africa (Robinson, Flacke & Hentschel, 2017), and the common hippo, a water-dependent megaherbivore still occupying many of Africa's major waterways (Lewison & Pluháček, 2017). Yet despite the ubiquity of hippos historically, and their continued relative abundance in some parts of Africa (Fig. 1), hippos are poorly represented in the scientific literature and are arguably one of the least understood extant megaherbivore species (Hyvarinen et al., 2021). Their semi-aquatic life history – a relic of their distant ancestry with cetaceans (Geisler & Theodor, 2009; Boisserie et al., 2011) - nocturnal grazing habits, and notoriously dangerous disposition (Utete, 2020), make them particularly challenging to study, perhaps contributing to hippos often being overlooked when considering the ecosystem influences of megaherbivores (Owen-Smith, 1989; Hyvarinen et al., 2021).

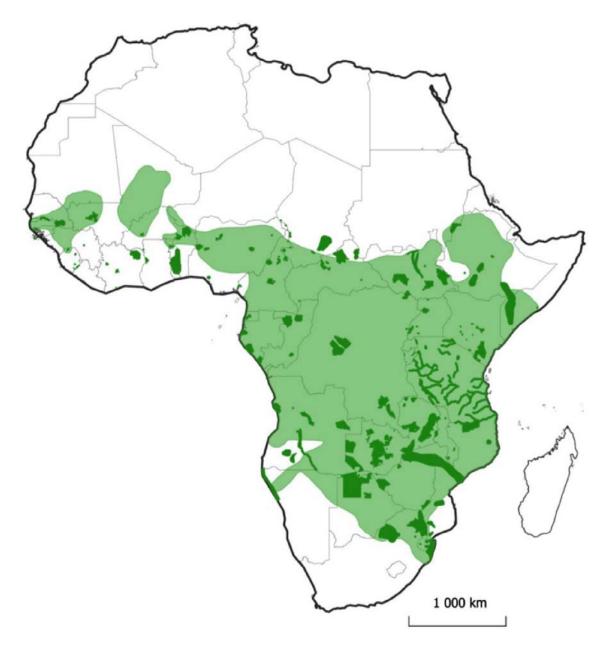


Fig. 1. Map of current (2017; dark green) and past (~1959; light green) common hippopotamus (*Hippopotamus amphibius*) distribution within sub-Saharan Africa based on the best available information from the International Union for Conservation of Nature (IUCN), adapted from Lewison (2007) and Lewison & Pluháček (2017). Before 1959, hippos are thought to have been found everywhere south of the Sahara in suitable habitat.

Indeed, surprisingly little empirical evidence, from only a few studies, exists to support the claim that hippos play an integral role in the functioning of terrestrial and aquatic ecosystems (Fig. 2). Given this lack of insight, together with a declining global population (listed as vulnerable by the IUCN; Lewison & Pluháček, 2017) and ongoing range contraction from human-driven hydrological changes, habitat degradation, poaching for bushmeat, an expanding ivory market, and increasing drought frequency and severity (Zisadza *et al.*, 2010; Ripple *et al.*, 2015; Eksteen *et al.*, 2016; Andersson & Gibson, 2017; Stears *et al.*, 2018; Smit *et al.*, 2020; Utete, 2020), a review of the unique ecosystem engineering role of hippos is both

timely and necessary. Here, we evaluate the evidence for hippos to be considered ecosystem engineers and assess whether their impacts are more consequential than those of other megaherbivores. In addition, we evaluate major conservation threats facing hippos and their potential ecosystem engineering behaviour. Specifically, we (*i*) assess aspects of hippo biology and ecology that constitute their unique ecosystem engineering potential; (*ii*) evaluate impacts that hippos have in both terrestrial and aquatic environments; (*iii*) compare the ecosystem engineering influence of hippos to that of other extant megaherbivores; (*iv*) evaluate the factors most critical to hippo conservation and persistence; and (*v*) highlight future research directions and challenges that may yield new insights into the ecological roles of hippos, and of megaherbivores more broadly, as well as assist in hippo management and conservation in an era of rapid global change.

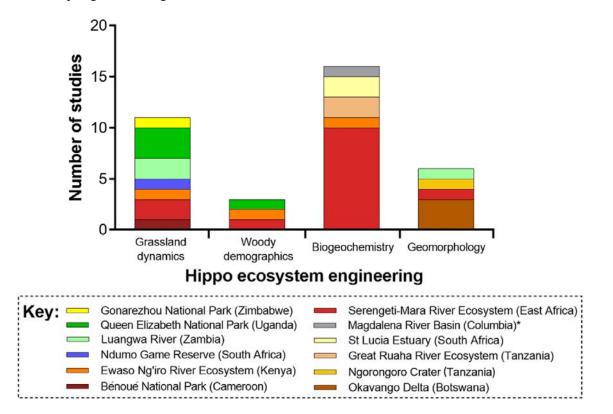


Fig. 2. The number of studies investigating hippo ecosystem engineering impacts. The reported studies are separated first into different themes of hippo ecosystem engineering (i.e. grassland dynamics, woody demographics, biogeochemistry, and geomorphology), and then according to the geographical location of the specific study area. An asterisk (*) indicates study locations that occur outside of the hippo's natural distribution. A search of the relevant scientific literature was conducted using *Web of Science* on 8th June 2022.






Fig. 3. Photographic template of key hippo ecosystem engineering features from a variety of different locations. (A) Hippos congregate in tight-knit family groups (Tembe Elephant Park, South Africa; Wayne Matthews). (B) Hippos create grazing lawns (Chobe National Park, Botswana; Ekaterina Tsvetkova). (C) 'Hippo lawn' in an African forested ecosystem (Odzala National Park, Republic of Congo; Evan Hockridge). (D) Hippos eat and disperse sausage tree fruits (Luangwa River, Zambia; Jet Eliot). (E) Hippo pathway leading to and from water (Kruger National Park, South Africa; Michael Voysey). (F) Hippo paths can become large, scoured pathways (arrows indicate the presence of an erosion gully) (Kruger National Park, South Africa; Michael Voysey). (G) Hippos open up aquatic

vegetation, creating new channels that link aquatic habitats (Kosi Bay Estuary, South Africa; Michael Voysey). (H) Pathways made by hippos become a network of river and swampland channels, maintaining water flow and connectivity for other aquatic life (Tembe Elephant Park, South Africa; Wayne Matthews). (I) Hippo paths leading from water to grazing grounds (Tembe Elephant Park, South Africa; Wayne Matthews). (J) Hippo channelling leading to increased river sinuosity and river heterogeneity (hippos in the image are encircled) (Kruger National Park, South Africa; Peter Boucher). (K) Hippos defecate large quantities of dung daily into aquatic ecosystems (Chobe River, Botswana; Claude Huot). (L) Hippos create 'middens' (i.e. nutrient hotspots) near water and along hippo paths (Kruger National Park, South Africa; Michael Voysey). (M) Large concentrations of hippo can lead to nutrient overload and water eutrophication (signs of eutrophication are indicated by arrowed green circles) (Tembe Elephant Park, South Africa; Wayne Matthews). (N) Fish eat hippo dung as well as ectoparasites occurring on hippos themselves (Mzima Springs, Tsavo East, Kenya; Mark Deeble/Vicky Stone). (O) Birds congregate near hippos to hunt fish attracted by hippo dung and invertebrates disturbed by hippo as they move through water (Mana Pools National Park, Zimbabwe; Henk Bogaard). (P) Increasing human-hippo conflict threatens the ecosystem engineering roles of hippos in some regions (Guinea-Bissau, Tete Sambu; from González et al., 2016).

II. THE MAKING OF AN ECOSYSTEM ENGINEER: THE CASE FOR HIPPOS

Ecosystem engineering impacts are exerted in accordance with the body size, behaviour, and abundance of the engineering species (Jones *et al.*, 1994; Moore, 2006). Hippos are considered important ecosystem engineers in African landscapes, because their large body size necessitates the consumption of substantial quantities of grass, thereby altering ecosystem processes such as fire regimes and nutrient transport. Hippos are also central place foragers (Lewison & Carter, 2004), making routine visits between grazing grounds and their aquatic habitat, spending most of the daytime wallowing, which can lead to considerable geomorphological change (McCarthy, Ellery & Bloem, 1998*a*; Bakker *et al.*, 2016), profoundly altering the environment and impacting a host of co-occurring species (Mosepele *et al.*, 2009). Moreover, hippos often congregate in large numbers (Fig. 3A) (Chomba, Simpamba & Nyirenda, 2013; Dutton *et al.*, 2018*b*; Stears *et al.*, 2018; Fritsch, Plebani & Downs, 2022), extenuating and amplifying their individual engineering impacts.

Adult hippos are large, routinely exceeding 1000 kg in body mass. During a culling operation of 2994 hippos between 1961 and 1966 in Queen Elizabeth National Park, Uganda, mean body mass for male and female hippos was 1393 and 1332 kg, respectively, with males being only 5% heavier than females on average (Shannon *et al.*, 2021). In Kruger National Park, South Africa, a culling operation of 104 hippos along the Letaba River yielded a mean body mass for male and female hippos of 1492 and 1325 kg, respectively (Pienaar, van Wyk & Fairall, 1966). The maximum mass of individuals from both sexes has been recorded at over 2000 kg (Bere, 1959; Pienaar *et al.*, 1966; Shannon *et al.*, 2021).

Hippo diet consists primarily of grasses, but dicotyledonous plants (forbs and woody seedlings) are occasionally ingested. Aquatic vegetation is avoided, and only eaten during times of extreme food shortage (Mugangu & Hunter, 1992). Fruits are not actively pursued, although *Faidherbia albida* pods were shown to contribute 1.9% of hippo faecal mass in samples collected along the Zambezi River (Dunham, 1990), and sausage tree (*Kigelia africana*) fruits (Fig. 3D) were found in seven out of 10 hippo stomachs in Zambia (Ansell, 1965; Namah, Midgley & Kruger, 2019). Carnivory by hippos has also been reported occasionally, mostly by scavenging as opposed to direct predation (Dudley *et al.*, 2016), suggesting that opportunistic

sources of meat could provide nutritional supplements when vegetation is scarce or of low nutritional value (Eltringham, 1999).

Hippos graze using their lips, in a similar way to the white rhinoceros (Eltringham, 1999). During grazing, hippos typically sway their heads in a side-to-side motion, plucking grasses as their lips come into close contact with the ground. Tall, tussock-forming grasses are not suitable for grazing in this manner, and are typically avoided, with this grazing technique best suited for short, lawn-forming grass species, resulting in the formation and maintenance of hippo grazing lawns (Verweij *et al.*, 2006). Their broad muzzle, reaching up to 50 cm in width, enables cropping of enough short grass to meet their nutritional requirements (Eltringham, 1999), but results in them being area-rather than species-selective grazers (Scotcher, Stewart & Breen, 1978). The hippo diet comprises a variety of grasses, most of which are short-statured species (Field, 1970; Verweij *et al.*, 2006; Olivier & Laurie, 1974*a*). Their grazing style, combined with the relatively large spatial extent of their grazing, results in hippos engineering entire plant communities, altering both the structure and species composition of savanna grasslands (Fig. 3B,C).

Hippo dung and urine scattering, which is done by rapid, side-to-side flicking of their tail (Fig. 3K), is an important aspect of hippo social biology. While some studies suggest that only males perform dung and urine scattering (Olivier & Laurie, 1974*b*), others have recorded this behaviour in both sexes (Estes, 2012). Females and sub-adult males scatter dung and urine when approached by dominant males, presumably as an act of subordination (Estes, 2012). By contrast, males scatter dung at midden sites close to the water's edge and along well-utilised hippo paths (Fig. 3L; Olivier & Laurie, 1974*b*). Thus, middens probably mark the periphery of a male hippo's territory (Estes, 2012), although hippo territoriality is poorly understood (Olivier & Laurie, 1974*b*). Other passing hippos sometimes add excrement to middens, suggesting that middens could also aid in communication and nocturnal navigation (Olivier & Laurie, 1974*b*). The manner in which hippos deposit dung and urine underpins how organic matter and key nutrients are transported across the landscape by hippos, and transferred between terrestrial and aquatic ecosystems.

Hippo family groups consist of a mature bull (upwards of 20 years old), and adult and subadult cows along with their offspring – a polygynous breeding system known as a harem whereby a single male defends access to multiple females (Smuts & Whyte, 1981). Hippo pod size is typically 10–15, but can range from 2–50 and even up to 150 animals during times of water scarcity (Estes, 2012; Inman *et al.*, 2022). Lower ranking bulls tend to occupy smaller, seemingly less satisfactory pools, and are more likely than mature bulls and females to occupy faster flowing river sections (Smuts & Whyte, 1981). Mature bulls aggressively defend access to females in the best water-based habitats, typically a 50–500 m stretch of shoreline, but are not considered territorial on land (Olivier & Laurie, 1974*b*). This social structure produces tightly associated family groups (Fig. 3A), resulting in highly concentrated aquatic ecological impacts. Furthermore, hippos are long-lived (life expectancy 35–50 years) and some individuals have been known to hold the same territories for up to 8 years in lakes and 4 years in rivers (Estes, 2012), resulting in long-lasting impacts.

Hippos inhabit a wide variety of aquatic environments, including major rivers, smaller nonperennial rivers, seasonal pans, natural lakes, wetlands, estuaries and human-made dams and weirs (Lewison & Pluháček, 2017). Unlike most other water-dependent herbivores (excluding dugongs *Dugong dugon* and manatees *Trichechus* spp.), hippos reside in the water itself, where they spend most daylight hours (Eltringham, 1999). Water is crucial to hippos for thermoregulation as they immerse their massive bodies and particularly sensitive skin (a thin epidermis with sweat glands that secrete a red, protective fluid; Saikawa *et al.*, 2004) in water to keep them cool and moist (Noirard *et al.*, 2008; Estes, 2012). To escape daytime heat, hippos typically only venture away from water at dusk, and spend the night time grazing (Smuts & Whyte, 1981). During drought, hippos may extend their grazing further away from water and into the daytime to obtain sufficient forage (Smit *et al.*, 2020). Similarly, on cool days, hippos often spend more time out of water due to the lower risk of dehydration, and are frequently observed basking on sandbanks. When in water, hippos prefer shallow areas with depths between 0.5 and 1.5 m (Chansa, Milanzi & Schone, 2011; Prinsloo, Pillay & O'Riain, 2020), gently shelving beaches (Field, 1970) and slow water velocity, which enable family groups to lie half-immersed, and where mothers can easily suckle their young (Olivier & Laurie, 1974*b*). Hippos are thus restricted to areas where there is water – confining, but also intensifying, their ecosystem engineering impacts.

The highest hippo population densities are known from the Luangwa River, Zambia, where up to 42 individuals per km of river have been documented (Tembo, 1987; Chomba *et al.*, 2013). High to moderate hippo densities have also been observed along the Great Ruaha River (26 animals km⁻¹; Stears *et al.*, 2018), Mara River (27 animals km⁻¹; Kanga *et al.*, 2011), Lake Edward (19 animals km⁻¹ shoreline; Lock, 1972), and in Kruger National Park along the Sabie (18 animals km⁻¹), Olifants (14 animals km⁻¹), and Letaba rivers (13 animals km⁻¹) (Smit *et al.*, 2020). These potential high densities, combined with their daily commute between water and grazing grounds, often using the same pathways (Fig. 3E; Lock, 1972), suggest that hippos can have profound influences on the geomorphology of both terrestrial and aquatic environments. Such effects include the mechanical actions of their partially webbed feet, which are small relative to their body size (Eltringham, 1999). These impacts compound over decades and centuries, especially where hippos occur at high densities.

III. HIPPO INFLUENCES ON TERRESTRIAL AND AQUATIC ENVIRONMENTS

Evidence suggests that behavioural and morphological traits of hippos, including their semiaquatic lifestyle, make them an ideal candidate for extensive ecosystem engineering impacts. A unique facet of hippo ecology compared with other megaherbivores is their tendency to consume large quantities of vegetation from restricted parts of the terrestrial landscape, and then return to water where they defecate, thereby enriching aquatic environments with nutrients from terrestrial ecosystems, and impacting a host of ecosystem processes on land and in water (Fig. 4).

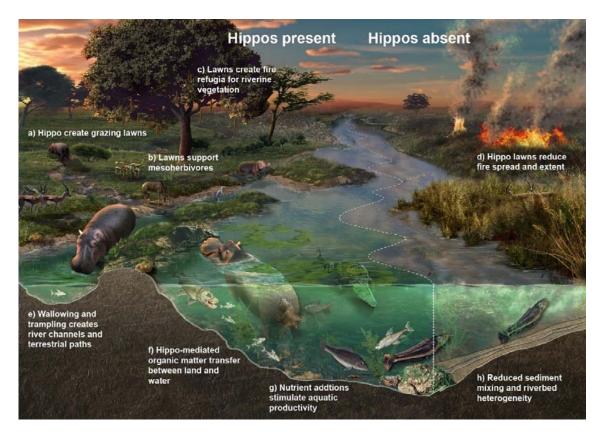


Fig. 4. Hippos play important ecosystem engineering roles in both terrestrial (a–e) and aquatic (e–h) environments. The absence of hippos from environments where they once occurred is likely to result in diminished ecological function. Figure prepared in collaboration with Nicolle Fuller/SayStudio.

(1) The role of hippos in grazing lawn ecology

Hippos are grazers, foraging predominantly on C₄ grasses in savannas. Their high muzzlewidth to body size ratio and muscular sharp-edged lips (Lock, 1972), make them highly suited to grazing lawn establishment by cropping grass just above the soil (Fig. 3B,C; Hempson et al., 2015). Grazing lawns, or 'hippo lawns' when established by hippos (Olivier & Laurie, 1974b; Verweij et al., 2006), are a distinct grassland community type characterised by short-statured grass species highly tolerant of grazing due to unique morphological adaptations, such as stolons and rhizomes, that keep important plant parts out of reach of grazers (Hempson et al., 2015). These lawn grasses allocate more resources to nutrient-rich leaves than carbondense stems, and thus produce more grass leaf material per bite than tall erect-growing grass species. Accordingly, grazing lawns are highly productive and support large grazer populations, but require constant and repeated grazing for their maintenance. Although smaller herbivore species can maintain these short-grass patches, large-bodied short-grass specialists are often vital for their establishment (e.g. hippo, white rhino, and to a lesser extent wildebeest Connochaetes taurinus) because these species are capable of consuming sufficient grass of low quality to initiate a switch in grass species composition (Hempson et al., 2015). Grazing lawns created specifically by hippos have been found to be important for the subsistence of smaller mammalian herbivores, e.g. kob Kobus kob (Verweij et al., 2006), impala Aepyceros melampus (O'Connor & Campbell, 1986), and warthog *Phacochoerus africanus* (Lock, 1972), and a variety of other taxa, including birds and invertebrates (Olivier & Laurie, 1974a; Eltringham, 1999).

Hippo grazing, and the extent of hippo-derived grazing lawns, is constrained by distance to water (Kanga *et al.*, 2011), but to what extent is less well known. In Queen Elizabeth National Park, Uganda, Lock (1972) observed that hippo grazing impacts, and the presence of lawn grass species, decline approximately 3.2 km from water. Other studies suggest that the maximum distance of hippo lawns from water is much shorter, e.g. 1.25 km (Olivier & Laurie, 1974*b*). Similarly, the prevalence of 'hippo lawns' in different environments is not well understood. Hippo lawn prevalence likely depends on the relative abundance of hippos in an area, but other factors, such as terrain and forage availability, are also likely to play a deterministic role. Understanding spatial variation in hippo impacts is likely to be key for understanding their unique role as ecosystem engineers in much the same way that comprehending spatial variation in elephant impacts has been critical for the understanding and management of spatial heterogeneity (Owen-Smith *et al.*, 2006; Smit & Ferreira, 2010).

Hippo importance for grazing lawn establishment is predicted to be heightened in high-rainfall regions, where grass biomass is high, because only very large herbivores can consume enough grass biomass to keep grass short (Hempson *et al.*, 2015). Here, the hippo's enormous body size enables it to consume large quantities of forage, opening up tall-grass areas and initiating grazing lawns in areas that would otherwise be too dense and risky for smaller grazers more susceptible to predation (Sinclair, Mduma & Brashares, 2003; Radloff & du Toit, 2004; Owen-Smith & Mills, 2008; Le Roux *et al.*, 2018). However, where rainfall and productivity are high, hippos also move shorter distances because forage is easily accessible (Olivier & Laurie, 1974*b*; O'Connor & Campbell, 1986), potentially resulting in grazing lawns are likely to be less spatially constrained by water, and establishment and maintenance by smaller herbivores could be more influential because of lower grass productivity and biomass (Verweij *et al.*, 2006).

Hippos are often assumed to facilitate grazing lawn establishment and maintenance. However, the pulling action of hippo grazing can also uproot grasses (Lock, 1972). Such uprooting could be counterproductive to grazing lawn establishment and potentially lead to grassland degradation, such as terrace erosion documented on the banks of the Mara River (Olivier & Laurie, 1974b). Hippo foraging behaviour - grazing on land but a large portion of egestion in water (McCauley et al., 2015) - could also deprive grazing lawns of key nutrients. Smaller grazers typically return nutrients to lawns after foraging, via dung and urine deposition, which increases soil and foliar nutrients and further attracts grazers, maintaining lawns (Hempson et al., 2015). However, hippos may destabilise this positive feedback loop (Lock, 1972; Owen-Smith, 1988; Stock, Bond & van der Vijver, 2010), in similar ways that white rhino and elephant do, as a result of the insensitivity of these species to predators relative to smallerbodied herbivores, leading to less incentive to remain in high-visibility 'predator-safe' areas and thus to the return of digested material elsewhere in the landscape (Le Roux et al., 2018). Consequences of nutrient export away from lawns by hippos remain largely unknown, but are potentially inconsequential if these hippo lawns are established in already nutrient-rich river floodplains.

(2) Direct and indirect impacts of hippos on woody plant demographics

Traditionally considered obligate grazers, consuming mostly C₄ grasses, growing evidence indicates that hippos incorporate more herbaceous (forbs) and woody C₃ plants in their diet than previously assumed (Cerling *et al.*, 2008; Chritz *et al.*, 2016). The dietary fraction of C₃ biomass consumed by hippos relative to other grazers appears to lie between species typically

considered pure grazers (e.g. zebra *Equus quagga*, buffalo *Syncerus caffer*, warthog *Phacochoerus africanus*), which consume hardly any C₃ material, and mixed feeders such as impala (Cerling *et al.*, 2008). Increased proportions of C₃ plants (i.e. forbs and woody plants) in hippos diets tends to coincide with periods or sites of low grass availability, such as where woody plants have expanded into the grass layer due to woody encroachment, or during drought (Chritz *et al.*, 2016). Implications of such dietary flexibility for savanna grasslands remain to be thoroughly explored, but preliminary evidence suggests that hippos may play a role in regulating woody plant structure at young demographic stages, namely seedlings and small saplings. For instance, McCauley *et al.* (2018) demonstrated that while hippos did not significantly impact woody plant abundance in control compared to exclosure plots over a three-year period, hippo presence significantly reduced woody plant height. It could be that hippos only consume woody seedlings and saplings as a by-product while grazing because their broad muzzle permits a relatively low degree of selectivity (Eltringham, 1999). Nevertheless, this foraging behaviour results in heavily grazed, short-grass areas remaining largely devoid of woody plants, perhaps even in the absence of browsers (Voysey *et al.*, 2020).

Arguably the most important impact of hippos in shaping woody plant demographics may come about indirectly, via their impact on fire regimes, particularly fire spread. In addition to herbivory, fire is a major limiting factor for woody plant survival and recruitment in savannas, causing high seedling and sapling mortality, and preventing young trees from growing tall and producing seeds (Case & Staver, 2016; Gignoux et al., 2009; Higgins et al., 2007). Heavily grazed, short-grass areas established by hippos can act as fire breaks, leading to fire suppression. Along the Mara River, for instance, short grass patches created by hippos were interspersed with a matrix of high-density acacia thorn trees (Acacia kockii, A. gerardii, and A. drepanolobium) growing amongst tall grass swards that had escaped seasonal fires because of hippo-induced patchiness in grass biomass (Olivier & Laurie, 1974b). Where hippos create such patchiness, there is insufficient fuel available for fires to spread, creating a patch mosaic of burnt and unburnt areas and promoting landscape-scale heterogeneity in tree survival and recruitment. Since hippos are constrained to water (Kanga et al., 2013; Stears et al., 2019), fire suppression from hippo grazing is likely to be particularly important for maintaining densely wooded areas along rivers (Olivier & Laurie, 1974b; Smit & Archibald, 2019), and could be important for the ecological diversity and persistence of fire-sensitive riparian vegetation and woody species, e.g. sycamore fig (Ficus sycomorus). Hippos could further aid riparian vegetation by facilitating seed dispersal for select tree species. Hippos are known to consume the fruit of riparian sausage trees (Fig. 4D), with sausage tree fruits found in a high proportion of hippo stomachs (Ansell, 1965), suggesting a potentially important role of hippos in their seed dispersal (Namah et al., 2019).

(3) Hippo influences on geomorphology, both on land and in water

Hippo trail formation represents an important geomorphological process (Fig. 3E; McCarthy *et al.*, 1998*a*; Deocampo, 2002; Mosepele *et al.*, 2009). Over time, hippo trails become free of vegetation, resulting in the development of scoured pathways that can be up to 5 m wide and 1 m deep (Fig. 3F; McCarthy *et al.*, 1998*a*; Deocampo, 2002), which can lead to the development of new river channels (Fig. 3G, H). Similarly, hippo trails can become a source of wetland expansion, breaking through embankments, and opening up water flow into new areas and away from others (Fig. 3G,H; McCarthy *et al.*, 1998*a*). Moreover, hippos prevent existing river channels from becoming clogged by sediments and aquatic vegetation when wading through water (Fig. 3H–J), even though they do not eat aquatic plants (Naiman & Rogers, 1997). The best documented impacts of hippos on fluvial geomorphology originate

from the Okavango Delta, Botswana, where hippos are key determinants of wetland responses to changing seasonal conditions and may be more important than any other megafauna species in shaping this vast wetland ecosystem (McCarthy *et al.*, 1998*a*). The Nqoga Channel, for example, is thought to have originated directly from hippo activity (Tinley, 1966; McCarthy *et al.*, 1998*a*). Conversely, declines in hippo populations elsewhere, due to exploitation and hunting, may have led to channel closure (Stigand, 1923; McCarthy & Ellery, 1995).

Although hippos are widely considered pivotal in determining fluvial characteristics of wetlands (e.g. McCarthy *et al.*, 1998*a*; Mosepele *et al.*, 2009), little empirical support is available. A more comprehensive understanding of their impact in comparison with other important hydrological determinants is required. Aspects such as seasonality of water flow, substrate type, and the actions of other ecosystem engineers, such as island formation by termite mounds (McCarthy, Ellery & Dangerfield, 1998*b*) and elephants, which also regularly venture into water (Mosepele *et al.*, 2009), warrant consideration. Likewise, in other important aquatic habitats for hippos (e.g. rivers, seasonal pans), very little research has been conducted to establish the abundance and frequency of hippo-derived geomorphological features, despite anecdotal evidence suggesting they are widespread and common.

(4) Biogeochemical cycling by hippos in rivers and other waterways

Animals that move between ecosystems can strongly influence the transboundary flow of material and nutrients (Polis, Anderson & Holt, 1997; Vanni, 2002; Ellis-Soto et al., 2021). For both the donor and recipient ecosystem, resource flow can have a significant impact on ecological function, such as nutrient cycling (Vanni, 2002), primary productivity (Marcarelli et al., 2011) and food-web dynamics (Leroux & Loreau, 2008). Hippo-mediated organic matter flow from terrestrial to aquatic ecosystems is a prime example of an animal-mediated resource subsidy, whereby large quantities of organic matter are transferred daily from one ecosystem to another. Given that a single adult hippo consumes $\sim 40-50$ kg of organic matter (wet mass) during a single nocturnal foraging excursion on land (Lewison & Carter, 2004; Pennisi, 2014), with a large proportion of this forage intake later egested in water *via* dung and urine (Fig. 3K), hippo nutrient subsidies into aquatic environments can be substantial. Recent estimates of hippo organic matter loading into the Mara River suggest that a resident hippo population of ~4000 individuals egest ~36,200 kg faeces day⁻¹ into the river (Subalusky *et al.*, 2015). The proportion of material egested into water likely depends on how much time hippos spend in water, which is thought to vary throughout the year (Subalusky et al., 2015; Schoelynck et al., 2019).

Daily loading of organic matter and nutrients by hippos into waterways plays a critical and complex, although still relatively understudied, role in biogeochemical cycling. Recent studies suggest that the availability of key nutrients and chemical constituents in aquatic environments is altered by hippos (Subalusky *et al.*, 2015, 2018; Stears *et al.*, 2018; Dawson *et al.*, 2020; Dutton *et al.*, 2020), including limiting nutrients for plants such as N and P (Masese *et al.*, 2020), which can alter ecosystem functioning by promoting plant and algal growth when deposited in sufficient quantities (Subalusky *et al.*, 2015; McCauley *et al.*, 2018). In terrestrial settings, hippo grazing does not appear to increase the concentrations of plant limiting nutrients (e.g. N and P) as these are probably deposited in water instead (McCauley *et al.*, 2018; Subalusky *et al.*, 2018; Masese *et al.*, 2020). Thus, hippo-vectored nutrient inputs are thought to invigorate aquatic life more strongly, increasing the diversity of aquatic communities (Mosepele *et al.*, 2009). Even expanding non-native hippo populations in Columbia (Subalusky

et al., 2021; Castelblanco-Martinez et al., 2021) have been shown to stimulate aquatic ecosystem metabolism (Shurin et al., 2020).

The cycling of Si is another important biogeochemical process impacted by hippos (Schoelynck *et al.*, 2019). The unique role of hippos in the Si cycle lies in their ability to process grass material containing Si and egest it directly into water, circumventing the slower process of Si entering water *via* soil additions. Consequently, hippos contribute up to 76% of the total Si flux in the Mara River (Schoelynck *et al.*, 2019). The ecological significance of this hippo-induced surge in Si availability is still being investigated, but it is thought to increase the primary productivity of diatom-dominated phytoplankton communities that could otherwise be suppressed if hippos were absent (Schoelynck *et al.*, 2019). Yet, the extent to which overall river ecosystem health depends on direct Si inputs from hippos remains unexplored.

At some sites and during drier periods excessive organic matter loading and nutrient input by hippos can result in nutrient overload in aquatic environments (Fig. 3M; Dutton et al., 2020), leading to hypoxia and large-scale die-offs of fish communities (Dutton et al., 2018b), and the alteration of food-web dynamics towards higher bacterial contributions (Dawson et al., 2020). High water discharge (e.g. during the wet season) facilitates flushing of hippo-derived organic matter downstream, enabling nutrients to disperse widely. By contrast, stagnant water with low discharge (e.g. in the dry season) leads to organic matter and sediment build-up in more isolated river sections and pools, which can lead to water eutrophication, lower dissolved oxygen levels, and increased water turbidity and sediment loads (Wolanski & Gereta, 1999; Dutton et al., 2018a; Stears et al., 2018). Such conditions can be further exacerbated during dry periods when hippos aggregate in large numbers where water persists (Stommel, Hofer & East, 2016; Fritsch et al., 2022), which can also have direct impacts on species co-occurring with hippos. For instance, during the dry season, high-density hippo pools have lower dissolved oxygen than pools with low hippo density, compelling fish to position themselves higher up in the water column where sufficient oxygen is available. High-density hippo pools consequently attract more fish-eating birds because their prey is closer to the water surface and therefore easier to catch (Stears & McCauley, 2018). River characteristics and flow regimes, seasonal context and the interplay between water availability and hippo density can therefore significantly alter hippo effects on biogeochemical cycling (Mosepele et al., 2009; Stears et al., 2018; Dutton et al., 2020), which, in turn, can affect a diverse array of other species (Stears & McCauley, 2018; Dawson et al., 2020).

Developing an understanding of how hippo ecological impacts may vary in response to changing river flow regimes is becoming increasingly critical. As African savannas become hotter and more arid (Arnell & Gosling, 2013; Nicholson, 2017), hippos may be forced into smaller and more isolated aquatic habitats (Fritsch *et al.*, 2022), increasing the likelihood of subsidy overload to the detriment of aquatic biodiversity (Dawson *et al.*, 2016; Dutton *et al.*, 2018b; Masese *et al.*, 2018). In future, and already in some areas (Smit *et al.*, 2020), such a dilemma could become analogous to the problem of growing elephant numbers in small, fenced reserves, whereby high elephant abundance leads to unintended vegetation responses and declines in biodiversity (Kerley & Landman, 2006; Guldemond *et al.*, 2017). Nonetheless, high hippo numbers historically may have also led to considerable ecological change, and therefore we have no ecological reference state for hippo ecosystem engineering in African waterways (Moss, 2015). Thus, it would be prudent for scientists and managers alike to continue to develop our understanding of how changing river flow regimes might alter the ecological roles of hippos.

IV. COMPARISON OF HIPPOS WITH OTHER AFRICAN MEGAHERBIVORES

Hippos appear to influence a greater diversity of ecosystem components than any other African megaherbivore (Table 1), primarily because of their impacts in both terrestrial and aquatic environments. No other megaherbivore has such notable impacts across more than one ecosystem type, even though other megaherbivores may also occasionally venture into water to gain access to adjoining terrestrial habitats or to cool down and wallow (Naiman & Rogers, 1997; Mosepele et al., 2009; Cromsigt & Te Beest, 2014). In rivers, wetlands and other major waterways, hippos shape not only the physical ground via trampling, but also the biogeochemistry of the entire aquatic environment (Subalusky et al., 2015; Stears et al., 2018; Dutton et al., 2020). In essence, hippos regulate and modify the entire living medium of water. which other aquatic and semi-aquatic species are dependent on (ranging from diatoms to fish, birds and crocodiles), some of which require relatively specialised conditions that hippos have the potential to modify (Dutton et al., 2018a,b). Terrestrial megaherbivores, in comparison, are less capable of altering the medium in which other animals exist, i.e. the atmosphere, even though toppling of trees by elephants can regulate aboveground carbon storage (Berzaghi et al., 2019; Davies & Asner, 2019), and fermentation of plant material inside large herbivore stomachs can contribute to global methane emissions (Smith et al., 2016). Even when considering only their terrestrial influence, hippos have a diverse array of impacts that are comparable to those of other terrestrial megaherbivores (Table 1).

On land, the ecological role of hippos is most comparable to that of the white rhino, a similar sized megagrazer. While white rhinos also reduce grass biomass, create grazing lawns and promote patchiness in fire regimes (Waldram, Bond & Stock, 2008; Cromsigt & Te Beest, 2014), they are less constrained by proximity to water than hippos. It is unclear how characteristics, such as species composition and spatial distribution, of grazing lawns created by these two megagrazers compare, although structurally they are expected to be similar. In light of widespread population declines of white rhino due to rampant poaching (Ferreira *et al.*, 2017, 2018), it is pertinent to consider whether these two megagrazers are capable of complementing each other functionally. Specifically, we need to determine the capacity to which hippos are capable of replacing the functional roles of white rhino should these be extirpated either locally or outright.

Elephants also consume large quantities of grass material, particularly during the wet season when grass is most abundant and nutritious (Codron *et al.*, 2006). However, elephants do not crop grass short like hippos and white rhinos, but rather pluck clumps of tall grass from the soil using their trunk; their grazing is therefore not thought to lead to grazing lawn formation or shape fire regimes. However, elephants exert strong influences on woody vegetation (Guldemond *et al.*, 2017) through consumption, tree felling (Asner & Levick, 2012), and seed dispersal (Dudley, 2000; Cochrane, 2003; Bunney *et al.*, 2017). These impacts on woody vegetation can lead to large-scale ecosystem effects on nutrient cycling (Skarpe *et al.*, 2004; Parker, Bernard & Adendorff, 2009), fire regimes (Kimuyu *et al.*, 2014), carbon storage (Davies & Asner, 2019; Berzaghi *et al.*, 2019) and habitat availability for other species (Table 1; Kerley & Landman, 2006; Guldemond *et al.*, 2017). Hippos have comparatively fewer direct impacts on woody vegetation (McCauley *et al.*, 2018), but their indirect impacts on woody vegetation than currently realised. Thus, hippos could have similar, although more cryptic and indirect, impacts on woody vegetation as elephants.

Table 1. The ecological engineering influence of hippos and other extant African megaherbivores on various ecosystem components. Hippos influence a greater number of ecosystem components than any other African megaherbivore, largely due to their additional engineering role in aquatic ecosystems. Column headings adapted from Hyvarinen *et al.* (2021).

Megaherbivore species	Vegetation structure	Terrestrial biodiversity	Fire	Seed dispersal	Biogeochemistry	River hydrology and geomorphology	Aquatic biodiversity
Common hippopotamus (Hippopotamus amphibius) Adult body mass: 1365–2600 kg Population: 115,000–130,000	lawns, especially near water. ¹ Consume	herbivore species, and	altering local fire regimes along water	(sausage tree), ⁴ and other riverine	of organic matter and nutrients away from terrestrial feeding grounds into aquatic habitats (e.g.	Extensive impact on water chemistry,	primary productivity and aquatic biodiversity (e.g. invertebrates, fish) through
Africansavannaandforestelephant(LoxodontaafricanaandL.cyclotis)AdultbodyAdultbodymass:2500-6000 kgPopulation:415,000415,000	Topple and damage large trees, reduce woody cover and	including insects	quantities of grass biomass, reducing fuel available for fires	tree species. ^{14,15} Ingestion of seeds helps prevent insect	reduces aboveground carbon in savannas. ¹⁹		No known effects
White rhinoceros (<i>Ceratotherium</i> <i>simum</i>) Adult body mass: 1600–23,00 kg Population: 17,212–18,915	Transform tall grassland into grazing lawns. Less constrained by water than hippos. ²¹	Nutritious lawns attract smaller herbivore species, and provide safety from predators. ²¹ Short grass areas attract unique bird communities. ²²	Create grazing lawns that act as natural fire breaks, altering local fire regimes ²¹	Might assist in the dispersal of grass seeds.	Export nutrients away from nutrient-rich grazing lawns due to less fear of predation than smaller herbivores. ²³ Create nutrient-rich dung middens. ²¹	No known effects	No known effects
Black rhinoceros (<i>Diceros bicornis</i>) Adult body mass: 700–13,00 kg Population: 5630	Open up high-density wooded areas, and change woody structure towards smaller size classes. ²⁴	No known effects	Might improve fire permeability into otherwise densely wooded areas. ²⁴	disperse the seeds of	Create nutrient-rich dung	No known effects	No known effects

Megaherbivore species	Vegetation structure	Terrestrial biodiversity	Fire	Seed dispersal		River hydrology geomorphology	and Aquatic biodiversity
reticulata, G. camelopardalis, and G. tippelskirchi) Adult body mass:	Prune the tops of trees, changing tree architecture, and reducing overall tree height, further	Extensive browsing	No known effects	Consume and disperse the seeds of a number of <i>Acacia</i> tree species. ^{25,28}	No known effects	No known effects	No known effects

1, Verweij *et al.* (2006); 2, McCauley *et al.* (2018); 3, Olivier & Laurie (1974*b*); 4, Namah *et al.* (2019); 5, Dunham (1990); 6, Subalusky *et al.* (2015); 7, McCarthy *et al.* (1998*a*); 8, Mosepele *et al.* (2009); 9, Stears *et al.* (2018); 10, Stears & McCauley (2018); 11, Guldemond *et al.* (2017); 12, Kerley & Landman (2006); 13, Kimuyu *et al.* (2014); 14, Bunney *et al.* (2017); 15, Dudley (2000); 16, Cochrane (2003); 17, Skarpe *et al.* (2004); 18, Parker *et al.* (2009); 19, Davies & Asner (2019); 20, Berzaghi *et al.* (2019); 21, Waldram *et al.* (2008); 22, Krook *et al.* (2007); 23, Le Roux *et al.* (2018); 24, Luske *et al.* (2009); 25, Coe & Coe (1987); 26, Tatman *et al.* (2000); 27, Bond & Loffell (2001); 28, Miller (1996).

Megabrowsers, i.e. giraffes and black rhinos, have seemingly little overlap with hippos from a dietary or ecosystem engineering perspective. However, black rhinos have been shown to browse more frequently on grazing lawns than tall-grass areas because the small size classes of acacia trees they prefer are more visible and detectable when grass is short (Emsley & Adcock, 1994; Bond, Smythe & Balfour, 2001). Since hippos also reduce the height of woody seedlings and saplings on grazing lawns (McCauley *et al.*, 2018), both black rhinos and hippos could be important for maintaining open lawns. Hippos and megabrowsers could also overlap in their role as seed dispersers (Miller, 1996). Hippos eat the fruits and seed pods of certain riparian trees, which they probably also disperse and help germinate (Dunham, 1990; Namah *et al.*, 2019), and giraffes, black rhinos and elephants disperse seeds from a wide variety of savanna and forest tree species [e.g. *Tieghemella heckelii* (Feer, 1995); *Acacia erioloba, Schlerocarya birrea* (Dudley, 2000); *Balanites wilsoniana* (Cochrane, 2003)]. However, hippos appear to consume and disperse seeds from different tree species than these megabrowsers, perhaps leading to complementary rather than overlapping contributions to ecosystem-level seed dispersal.

As megaherbivores pass through the landscape, they attract a diverse array of organisms. For instance, some birds (e.g. red and yellow-billed oxpeckers; Buphagus erythrorynchus and B. africanus, respectively) eat a variety of ticks (Ixodoidea) directly off their large-herbivore hosts, including from hippos (Dean & MacDonald, 1981; Petney & Kok, 1993; Weeks, 2000). Large herbivores also flush invertebrates (e.g. grasshoppers and butterflies), assisting the foraging of insect-eating birds (e.g. cattle egrets Bubulcus ibis and fork-tailed drongos Dicrurus adsimilis) (Dean & MacDonald, 1981; Kioko et al., 2016; Mikula et al., 2018). In water, hippos fulfil a similar function. Certain fish species, such as mudfish Labeobarbus and Barbus spp., African catfish Clarias gariepinus, and Mozambique tilapia Oreochromis mossambicus have been observed foraging on hippo dung and aquatic invertebrates disturbed by hippos in water (McCauley et al., 2015; Dawson et al., 2020). Mudfish have also been observed feeding directly off hippos, probably on ectoparasites and dead flesh near wounds (Fig. 3N). These findings support anecdotes of fishermen improving their catch success when fishing near hippos (Eltringham, 1999; Mosepele et al., 2009). Similarly, fish-eating birds (e.g. grey heron Ardea cinerea, pied kingfisher Ceryle rudis, and various cormorant species) display feeding associations with hippos, sometimes perching and hunting directly from their backs (Fig. 3O; Eltringham, 1999). Above water, but still in aquatic habitats, African jacana Actophilornis africanus, exhibit a feeding association with hippos by eating ectoparasites off their skin and insects that they flush (Ruggiero, 1996), in much the same way that non-wading birds feed alongside terrestrial megaherbivores (Dean & MacDonald, 1981).

Despite their large body size, hippos contrast with other megaherbivores by being central place foragers, returning to roughly the same place after each foraging excursion (Eltringham, 1999; Lewison & Carter, 2004). Moreover, hippos spend approximately 12–18 h per day in water (Subalusky *et al.*, 2015). Consequently, hippos do not roam or forage over as spatially expansive areas as other megaherbivores, but likely utilise the landscape more intensively in areas that they do occupy, resulting in more concentrated and localised engineering impacts. However, all megaherbivores, including hippos, are less susceptible to predators than are smaller herbivores, and, as a result, the spatial distribution of their impacts is less influenced by predator-induced landscapes of fear (Le Roux *et al.*, 2018). Therefore, hippo grazing and associated impacts are less influenced by landscape features that provide safety from predators for smaller grazers (e.g. blue wildebeest *Connochaetes taurinus* selecting predator-safe hillcrests; Yoganand & Owen-Smith, 2014).

Lastly, compared to other large herbivores, hippos have approximately half the daily forage intake relative to body mass (Field, 1970; Schwarm *et al.*, 2006; Clauss *et al.*, 2007). Hippos are also the only megaherbivore (and largest living species on Earth) with a foregut fermentation anatomy (Field, 1973; Eltringham, 1999). Consequently, they have a higher gut retention time compared with other megaherbivores (e.g. elephants; Clauss *et al.*, 2007), and lower daily forage intake relative to body mass, which could result from a combination of their anatomy and much higher nutrient content of their diet. Hippos can therefore afford to spend less time foraging than other megaherbivores (Clauss *et al.*, 2003). Moreover, hippos semi-aquatic lifestyle results in lower thermal stress (Coughlin & Fish, 2009), which could contribute to their reduced energy expenditure and shorter foraging time compared with other megaherbivores (Wyatt & Eltringham, 1974; Owen-Smith, 1988). Nevertheless, because hippos are required to consume high-quality grass, they need to forage in very specific areas, further concentrating their impacts. Furthermore, the considerable time hippos spend in water and not grazing facilitates hippo-induced geomorphological change, which is not the case for other megaherbivores.

V. HIPPO CONSERVATION AND HUMAN INFLUENCES ON HIPPO ECOSYSTEM ENGINEERING

African rivers are typically seasonal, experiencing reduced water flow in the dry season. However, rampant water extraction to support growing agricultural demands and changing rainfall patterns due to human-induced climate change are disrupting natural flow regimes and flow rates, causing a decline in the ecological status of rivers globally (Nilsson *et al.*, 2005; McClain, 2013; McClain *et al.*, 2014). Hydrological changes to African watersheds have the potential to eliminate hippos entirely from certain regions, and are likely to intensify hippo effects on biogeochemical cycling. For example, nearly two decades of mouth closure in South Africa's St Lucia Estuary, driven by drought and upstream anthropogenic catchment modification, has caused excessive build-up of hippo organic matter on the estuary bed, which has led to declines in the abundance, biomass and richness of benthic macroinvertebrate communities and microphytobenthic biomass (Dawson *et al.*, 2016), as well as increased bacterial biomarker levels amongst resident fish populations (Dawson *et al.*, 2020).

Effective river management is crucial for the long-term persistence of viable hippo populations (Eksteen *et al.*, 2016). Agricultural expansion into river floodplains, and water extraction for crop irrigation threaten river health and hippo population persistence (Kanga *et al.*, 2012; Timbuka, 2012; Eksteen *et al.*, 2016; Stommel *et al.*, 2016). Expanding agriculture in the vicinity of rivers encourages river siltation, filling up hippo pools with sediment (Dutton *et al.*, 2018*a*), and increases water demand for crop irrigation, resulting in lower and more erratic water levels and increasing hippo encounter rates with people. Therefore, the primary conservation intervention for hippos should be responsible water flow and river quality management (Dutton *et al.*, 2020). Interventions should limit water extraction and eliminate pollutants and excessive nutrients that could exacerbate hippo impacts (Eksteen *et al.*, 2016).

Other conservation actions for hippos include buffer zones along rivers that exclude agriculture and human settlement, and providing adequate space for hippos to live alongside people and avoid frequent conflict (Stears *et al.*, 2019). Corridors between croplands could provide safe hippo passageway, and these approaches should be explored in areas where people and hippos coexist. Another pragmatic conservation measure that warrants consideration is the artificial supplementation of water bodies. Man-made dams and weirs have often provided the only lifeline for hippos under severe scenarios of river siltation, water extraction and pollution

(Jacobsen & Kleynhans, 1993; Utete, 2020). Management initiatives that create hippo habitat are likely to increase the spatial extent of hippo grazing and connectedness between grazing grounds, which warrants consideration before implementation (Smit *et al.*, 2020).

Crucial to the persistence of hippo ecosystem engineering is an integrated understanding of hippos in social-ecological systems (Post, 2017). Hippos are unpredictable and dangerous, and are responsible for a greater loss of human life than any other large African animal other than crocodiles (Dunham et al., 2010; Chomba et al., 2012). Hippos are also notorious crop raiders (Fig. 3P; Clarke, 1953; Mkanda, 1994; Kendall, 2011; Massé, 2016; González et al., 2016), and are well known for attacking local fishermen (Eltringham, 1999). Conversely, human exploitation of hippos and their habitat is responsible for their population decline in many areas (Lewison, 2007; Zisadza et al., 2010; Kanga et al., 2012; Scholte & Iyah, 2016; Utete, 2020). Hippos often venture outside protected areas because their aquatic habitats render fences less restrictive to their movements, making hippos more prone to encounters with people than many other large mammals (Mackie, Dunham & Ghiurghi, 2013; Post, 2017; Baker et al., 2020). Furthermore, hippos venturing into human-inhabited landscapes, often referred to as 'problem animals', are routinely shot and killed (Mkanda, 1994; Chomba et al., 2012; Utete, 2020) without much consideration for their vulnerable conservation status (Lewison & Pluháček, 2017). Therefore, ensuring human-hippo coexistence and maintaining the unique ecosystem engineering role of hippos requires a far more nuanced understanding of the complex interactions between hippos and people (van Houdt & Traill, 2022).

Effective hippo conservation should begin with a theoretical framework for managing humanhippo interactions in complex social–ecological systems, with consideration for the uniqueness of hippo behaviour (e.g. nocturnal and semi-aquatic lifestyle). Studies seeking to understand the severity of human–hippo conflict across different environments and human populations, as well as the effectiveness of solutions to prevent and reduce the impacts of human–hippo conflict are essential (Van Houdt & Traill, 2022). Notably, where they occur alongside people in relative harmony, hippos probably help support human livelihoods, for example, by bolstering nutrient inputs that stimulate aquatic food chains (Subalusky *et al.*, 2018), promoting robust fish populations (Mosepele *et al.*, 2009; McCauley *et al.*, 2015; Stears *et al.*, 2018), or attracting ecotourism. Thus, hippo conservation is not only important for maintaining the unique ecosystem engineering role of hippos, but also for supporting human livelihoods, as long as conflicts between people and hippos are addressed.

Hydrological changes and increased climatic variability are predicted to exacerbate disease outbreaks among wildlife (Dorner *et al.*, 2006, Collender *et al.*, 2016; Wang *et al.*, 2021). For hippos, their semi-aquatic life history, gregarious nature, and ability to engineer aquatic environments render them not only vulnerable to disease (Dutton *et al.*, 2021), but also potential vectors and creators of environments conducive to disease proliferation. An example is the transmission of anthrax, a zoonotic disease caused by the soil-dwelling bacteria *Bacillus anthracis* (Van Ness, 1971; Hampson *et al.*, 2011). Anthrax has a low potential for direct live animal-to-animal transmission, and infection is mainly through direct uptake of spores from the environment (Van Ness, 1971; Hampson *et al.*, 2011). However, occurrences of carnivory and cannibalism among hippos have been identified as an additional mode of anthrax transmission between individuals (Dudley *et al.*, 2016) with several documented anthrax outbreaks involving hippos (Driciru *et al.*, 2018; Stears *et al.*, 2021). In Uganda's Queen Elizabeth National Park, anthrax infections amongst hippos spread in a direction that matched the natural water flow as infected hippo carcasses were carried downstream, interspersing among live animals, and facilitating disease transmission (Driciru *et al.*, 2018). Stears *et al.*

(2021) observed that hippo-induced anthrax transmissions moved in the opposite direction to natural water flow due to anthropogenic modifications of the Great Ruaha River's natural flow, causing extreme drying and prompting anthrax-infected hippos to walk upstream in search of aquatic refugia.

VI. FUTURE RESEARCH DIRECTIONS AND CHALLENGES

Unravelling the ecosystem engineering role of hippos is challenging because of their semiaquatic lifestyle and nocturnal grazing behaviour, which makes direct observational studies difficult. Moreover, hippos are highly unpredictable and notoriously dangerous to field researchers, particularly when out of water. To combat these challenges, alternative approaches to observing hippos have become increasingly useful. For instance, observations of captive animals have assisted in determining excretion and egestion rates of hippos (Schwarm *et al.*, 2006; Subalusky *et al.*, 2015), and drone imagery has become a viable method for counting hippos (Linchant *et al.*, 2018; Inman *et al.*, 2019; Fritsch & Downs, 2020). Nevertheless, many scientific challenges remain. Hippo population dynamics and many aspects of their social lives remain unknown despite group size and density likely being key for determining hippo engineering impacts (Sayer & Rakha, 1974; Inman *et al.*, 2022; Fritsch *et al.*, 2022). Understanding hippo population dynamics, and ecological impact, would benefit tremendously from the establishment of methods to assign individuals with unique identifiers (e.g. ear tags or natural marks), thus enabling individual life histories and populations to be tracked over time.

One research direction that would significantly improve our ability to decipher hippo ecological impacts, and assist with uncovering their behavioural and social dynamics, is the study of hippo movements. Animal movements underpin how key resources are utilised to survive and reproduce (Kays et al., 2015) and can assist with understanding animal nutrient subsidies and transport (Ellis-Soto et al., 2021). Hippo movement patterns remain an almost unexplored facet of their ecology (but see Stears et al., 2019), especially when compared with other megaherbivores. In many respects, the night time habits of hippos remain completely undocumented. Ultimately, this lack of insight on where hippos go severely hampers our ability to understand their ecological impacts, as well as to conserve and manage them effectively, especially in human-dominated landscapes. A more nuanced perspective of hippo movements would facilitate much greater insight into their ecological role, and how this role might vary in different habitats. For example, hippo movement and ecological impact could differ with water body type as different aquatic habitats (e.g. rivers, dams, estuaries) vary in terms of the seasonal occupancy of hippos (Fritsch et al., 2022). Hippo movement studies could also help demonstrate where in the landscape their impacts are most concentrated and at what distance away from water these effects dissipate. Movement studies could also elucidate whether the ecological effects of hippos overlap and interact spatially with those of other megaherbivores.

The challenges facing hippo movement studies are not trivial. First, hippos pose a real danger to handlers and veterinarians attempting to attach tracking devices. Second, hippos are highly sensitive to the opioid-containing drugs traditionally used for immobilisation, with approximately one in three hippos dying during tranquilisation (Peter Buss, personal communication). Third, only certain environments are conducive for hippo tranquilisation. If darting is attempted too close to water, hippos can retreat into water before they are darted. Alternatively, if a hippo is successfully darted but then retreats to water before the tranquiliser can take effect, it can drown. However, recent advances in drug combinations used to immobilise hippos have helped to maintain their breathing response, lowering the risk of drowning and reducing death rates overall (Stalder *et al.*, 2012; Boothe *et al.*, 2016). Lastly, an effective device attachment method for hippos is still to be devised because their stout necks prevent the use of neck collars.

To date, the only published study on hippo movements made use of ankle collars-modified versions of collars used for tracking rhinos (Stears et al., 2019; Pfannerstill et al., 2022). Using this approach, Stears et al. (2019) successfully tracked the movements of 10 male hippos, for a maximum of 1 year per animal in the Great Ruaha River ecosystem. Males were selected because they were predicted to show greater responses to hydrological variability and because they are easier to isolate for darting. Hippo movement data from this study provide unique insights into the ecosystem engineering role of hippos. For example, Stears et al. (2019) demonstrated that male hippo movements are highly constrained to water, but that these movements vary considerably by age class and season. During the wet season, home range size of large sub-adult males was threefold greater than dominant and small sub-adult males. Large sub-adults expanded their home ranges (dry season 2.5 km²; wet season 13 km²) and made substantial upstream movements in the wet season (~15 km), presumably to explore new habitats and avoid competition with dominant males. Home range sizes for all age classes were most similar during the peak dry season (<3 km²) when hippos were most confined to water. These movement data are especially informative because they depict where in the landscape hippos are likely to have the greatest ecological impact. However, additional hippo tracking studies, with larger sample sizes that include females, are required to provide more comprehensive baseline information on hippo spatial ecology.

While hippo movements underpin the spatial extent of their impacts, they alone cannot tell us what the actual impacts of hippos are on vegetation. Thus, ascertaining hippo grazing impacts, and fully revealing their dietary flexibility, requires alternative approaches. One approach to investigate this has been the use of exclosure experiments. To our knowledge, only three studies have attempted this approach for hippos specifically (O'Connor & Campbell, 1986; Verweij et al., 2006; McCauley et al., 2018), and this handful of experiments represent most of what we currently know about hippo impacts on grazing systems. Together, these studies demonstrate that near water, and during particular times of year, hippos create and maintain productive short-grass ecosystems, and suppress woody plant height in regularly grazed areas (Verweij et al., 2006; McCauley et al., 2018). Further advances in hippo exclosure experimental design could be made by applying exclosures at varying distances from water to determine at what distance away from water hippo grazing impacts become diluted or disappear entirely. Furthermore, although hippos are widely considered grazers (Scotcher et al., 1978), evidence from exclosure experiments (McCauley et al., 2018) and dietary studies suggest that they also incorporate forbs and woody material into their diet (Cerling et al., 2008; Chritz et al., 2016). Uncovering the dietary flexibility of hippos, and thus their impact on plant communities, may be especially relevant given the increasing prevalence and severity of drought, thus reducing grass availability for hippos and other herbivores (Chritz et al., 2016; Utete et al., 2017; Smit et al., 2020). Approaches such as dietary DNA metabarcoding (De Sousa, Silva & Xavier, 2019), could be useful in revealing flexibility of hippo diets across seasons and in different habitats (Subalusky & Post, 2018).

The role of environmental context on hippo ecosystem engineering is also poorly understood (Dutton *et al.*, 2020). The magnitude and direction of hippo impacts appears to be highly dependent on characteristics of their aquatic habitat. Thus, as with elephants and other megaherbivores, hippo ecological impact is likely contingent on environmental factors. For instance, habitats with large water volumes (e.g. perennial rivers, dams and lakes) enable

hippos to aggregate in greater numbers but at lower local densities. Larger expanses of water also dilute dung inputs, reducing the potential for nutrient overload and eutrophication of water bodies. By contrast, habitats characterised by smaller water volumes (e.g. non-perennial rivers, seasonal pans) restrict hippos to smaller and more isolated aquatic habitats (Stommel et al., 2016), but likely concentrate their nutrient additions and facilitate the accumulation of dung and nutrients at levels that can be harmful to other organisms, as well as spatially restricting their grazing. Similar comparisons can be made across or within regions that differ in rainfall patterns over space and time. The increased prevalence and severity of drought across Africa (Gizaw & Gan, 2017; Ahmadalipour et al., 2019; Haile et al., 2020) might alter the relationship that hippos have with their environment. As many ecosystems become hotter and drier, hippos will likely be forced to move further away from water to find suitable grazing, increasing the likelihood of human-hippo encounters. During times of drought, people are also likely to be more desperate and less tolerant of interactions with hippos, e.g. crop raiding, further escalating conflict. Therefore, gradients of aridity are likely important determinants of hippo ecosystem engineering and a key driver of human-hippo conflict severity. Future research aimed at determining the validity of this hypothesis, as well as how other environmental factors might drive variability in the ecological and social impacts of hippos, is warranted.

VII. CONCLUSIONS

- 1) Hippo morphology and natural history determine their unique ecosystem impacts, which we postulate are more diverse than any other extant megaherbivore (Table 1, Fig. 4). Because hippos are semi-aquatic, they serve as important aquatic–terrestrial linkages, *via* their transboundary transport of nutrients, and *via* the pathways and channels they create between land and water.
- 2) Due to their considerable impact in both terrestrial and aquatic ecosystems, no other megaherbivore is capable of fully replicating the ecological roles of hippos. Nonetheless, across broad landscapes that do not have suitable hippo habitat, hippos likely have minimal influence. Here, terrestrial megaherbivores that are less constrained by water and still have relatively healthy populations, e.g. elephants and giraffes (Table 1), probably engineer considerably larger areas than hippos.
- 3) However, at local scales and in areas of suitable hippo habitat, we postulate that hippos impact their environment more intensively, albeit in sometimes cryptic ways. Hippos are infrequently observed grazing even though they consume vast quantities of vegetation. Water quality and other metrics of aquatic health and diversity impacted by hippos are possibly less conspicuous than terrestrial impacts, but no less important.
- 4) Ecosystems experiencing severe declines in hippo populations, or where hippos have been eradicated entirely, are likely to be significantly poorer ecologically. For instance, a lack of short-grass grazing lawns along rivers where hippos have been extirpated could increase fire prevalence along river banks, suppressing fire-sensitive riparian woody species.
- 5) Fewer 'hippo lawns' are likely to attract fewer mesoherbivores, reducing the hippo's facilitative role, and potentially increasing predation rates as herbivores lack open areas in which to take refuge from predators, but still need to come to water to drink.
- 6) Nutrient transfer between land and water is critical for stimulating aquatic productivity, and without such nutrient addition by hippos, the abundance and diversity of aquatic life will be diminished.
- 7) Even within areas that have seemingly intact hippo populations, hippo abundance is likely consequential for determining their overall ecosystem engineering influence, and

conservation managers should seek to ensure that landscapes sustain healthy hippo populations that lead to a diverse array of ecosystem influences.

- 8) Human activities have a strong capacity to alter the outcome of hippo ecosystem engineering by altering water availability, flow rates and water quality, which can lead to alternative ecosystem responses. For example, water extraction and nutrient runoff from agriculture in conjunction with hippo nutrient additions can lead to eutrophication of aquatic environments.
- 9) Hippos have received less conservation and scientific attention than other megaherbivores. Yet, hippo populations are becoming increasingly vulnerable to both natural and human-induced threats. Of particular concern is habitat loss and increasing human-hippo conflict due to expansion of agriculture and human activities onto floodplains, mismanagement of freshwater ecosystems, and increased drought prevalence, which can have a negative influence on hippo population stability.
- 10) If such trends continue, much is at stake for African landscapes. Ecosystem functions driven in large part by hippos could be lost should the species disappear from certain areas. We encourage greater consideration of hippos and their unique role as ecosystem engineers when considering the functional importance of megafauna.

REFERENCES

Ahmadalipour, A., Moradkhani, H., Castelletti, A. & Magliocca, N. (2019). Future drought risk in Africa: integrating vulnerability, climate change, and population growth. *Science of the Total Environment* 662, 672–686.

Albertson, L. K., Sklar, L. S., Tumolo, B. B., Cross, W. F., Collins, S. F. & Woods, H. A. (2022). The ghosts of ecosystem engineers: legacy effects of biogenic modifications. *Functional Ecology*. https://doi.org/10.1111/1365-2435.14222.

Andersson, A. & Gibson, L. (2017). Missing teeth: discordances in the trade of hippo ivory between Africa and Hong Kong. *African Journal of Ecology* 56, 235–243.

Ansell, W. F. H. (1965). Feeding habits of *Hippopotamus amphibious* Linn. Puka 3, 171.

Arnell, N. W. & Gosling, S. N. (2013). The impacts of climate change on river flow regimes at the global scale. *Journal of Hydrology* 486, 351–364.

Asner, G. P. & Levick, S. R. (2012). Landscape-scale effects of herbivores on treefall in African savannas. *Ecological Letters* 15, 1211–1217.

Atwood, T. B., Valentine, S. A., Hammill, E., McCauley, D. J., Madin, E. M. P., Beard, K. H. & Pearse, W. D. (2020). Herbivores at the highest risk of extinction among mammals, birds, and reptiles. *Science. Advances* 6, eabb8458.

Baker, L. R., Che, J., Teneke, V. N., Kadala, E., Uba, M. S., Geoffrey, N. & Haskainu, C. (2020). Common hippopotamus in Nigeria: new census data and literature review confirm the conservation importance of sites outside protected areas. *Aquatic Conservation: Marine and Freshwater Ecosystems* 30, 1996–2003.

Bakker, E. S., Pagès, J. F., Arthur, R. & Alcoverro, T. (2016). Assessing the role of large herbivores in the structuring and functioning of freshwater and marine angiosperm ecosystems. *Ecography* 39, 162–179.

Bere, R. M. (1959). Queen Elizabeth National Park: Uganda the hippopotamus problem and experiment. *Oryx* 5, 116–124.

Berzaghi, F., Longo, M., Ciais, P., Blake, S., Bretagnolle, F., Vieira, S., Scaranello, M., Scarascia-Mugnozza, G. & Doughty, C. E. (2019). Carbon stocks in central African forests enhanced by elephant disturbance. *Nature Geoscience* 12, 725–729.

Boisserie, J.-R., Fisher, R. E., Lihoreau, F. & Weston, E. M. (2011). Evolving between land and water: key questions on the emergence and history of the Hippopotamidae (Hippopotamoidea, Cetancodonta, Cetartiodactyla). *Biological Reviews* 86, 601–625.

Bond, W. J. & Loffell, D. (2001). Introduction of giraffe changes acacia distribution in a South African savanna. *African Journal of Ecology* 39, 286–294.

Bond, W. J., Smythe, K. A. & Balfour, D. A. (2001). Acacia species turnover in space and time in an African savanna. *Journal of Biogeography* 28, 117–128.

Boothe, M., Kottwitz, J., Harmon, R., Citino, S. B., Zuba, J. R. & Boothe, D. M. (2016). Results of the mega vertebrate analgesia survey: giraffe and hippopotamus. *Journal of Zoo and Wildlife Medicine* 47, 1049–1056.

Bradshaw, C. J. A., Johnson, C. N., Llewelyn, J., Weisbecker, V., Strona, G. & Saltré, F. (2021). Relative demographic susceptibility does not explain the extinction chronology of Sahul's megafauna. *eLife* 10, e63870.

Bunney, K., Bond, W. J. & Henley, M. (2017). Seed dispersal kernel of the largest surviving megaherbivore – the African savanna elephant. *Biotropica* 49, 395–401.

Case, M. F. & Staver, A. C. (2016). Fire prevents woody encroachment only at higher- thanhistorical frequencies in a south African savanna. *Journal of Applied Ecology* 54, 955–962.

Castelblanco-Martínez, D. N., Moreno-Arias, R. A., Velasco, J. A., Moreno-Bernal, J. W., Restrepo, S., Noguera-Urbano, E. A., Baptiste, M. P., García-Loaiza, L. M. & Jiménez, G. (2021). A hippo in the room: predicting the persistence and dispersion of an invasive mega-vertebrate in Colombia, South America. *Biological Conservation* 253, 10893.

Cerling, T. E., Harris, J. M., Hart, J. A., Kaleme, P., Klingel, H., Leakey, M. G., Levin, N. E., Lewison, R. L. & Passey, B. H. (2008). Stable isotope ecology of the common hippopotamus. *Journal of Ecology* 276, 204–212.

Chansa, W., Milanzi, J. & Schone, P. (2011). Influence of river geomorphologic features on hippopotamus density distribution along the Luangwa River, Zambia: river geomorphology and hippo distribution. *African Journal of Ecology* 492, 221–226.

Chomba, C., Senzota, R., Chabwela, H., Mwitwa, J. & Nyirenda, V. (2012). Patterns of human – wildlife conflicts in Zambia, causes, consequences and management responses. *Journal of Ecology and the Natural Environment* 4, 303–313.

Chomba, C., Simpamba, T. & Nyirenda, V. (2013). Has the Luangwa (Zambia) hippopotamus population stabilized after reaching its asymptote? What are the management challenges? *Open Journal of Ecology* 3, 395–406.

Chritz, K. L., Blumenthal, S. A., Cerling, T. E. & Klingel, H. (2016). Hippopotamus (*H. amphibius*) diet change indicates herbaceous plant encroachment following megaherbivore population collapse. *Scientific Reports* 6, 32807.

Clarke, J. R. (1953). The hippopotamus in Gambia, West Africa. *Journal of Mammalogy* 34, 299–315.

Clauss, M., Frey, R., Kiefer, B., Lechner-Doll, M., Loehlein, W., Polster, C., Rössner, G. E. & Streich, W. J. (2003). The maximum attainable body size of herbivorous mammals: morphophysiological constraints on foregut, and adaptations of hindgut fermenters. *Oecologia* 136, 14–27.

Clauss, M., Streich, J., Schwarm, A., Ortmann, S. & Hummel, J. (2007). The relationship of food intake and ingesta passage predicts feeding ecology in two different megaherbivore groups. *Oikos* 116, 209–216.

Cochrane, E. P. (2003). The need to be eaten: *Balanites wilsoniana* with and without elephant seed-dispersal. *Journal of Tropical Ecology* 19, 579–589.

Codron, J., Lee-Thorp, J. A., Sponheimer, M., Codron, D., Grant, R. C. & De Ruiter, D. J. (2006). Elephant (*Loxodonta africana*) diets in Kruger National Park, South Africa: spatial and landscape differences. *Journal of Mammalogy* 87, 27–34.

Coe, M. & Coe, C. (1987). Large herbivores, acacia trees and bruchid beetles. *South African Journal of Science* 83, 624–635.

Collender, P. A., Cooke, O. C., Bryant, L. D., Kjeldsen, T. R. & Remais, J. V. (2016). Estimating the microbiological risks associated with inland flood events: bridging theory and models of pathogen transport. *Critical Reviews in Environmental Science and Technology* 46, 1787–1833.

Coughlin, B. L. & Fish, F. E. (2009). Hippopotamus underwater locomotion: reduced- gravity movements for a massive mammal. *Journal of Mammalogy* 90, 675–679.

Cromsigt, J. P. G. M. & Te Beest, M. (2014). Restoration of a megaherbivore: landscape-level impacts of white rhinoceros in Kruger National Park, South Africa. *Journal of Ecology* 102, 566–575.

Davies, A. B. & Asner, G. P. (2019). Elephants limit aboveground carbon gains in African savannas. *Global Change Biology* 25, 1368–1382.

Dawson, J., Pillay, D., Perissinotto, R. & Richoux, N. B. (2020). Fatty acid analyses provide novel insights on hippo defecation and consequences for aquatic food webs. *Scientific Reports* 10, 12039.

Dawson, J., Pillay, D., Roberts, P. J. & Perissinotto, R. (2016). Declines in benthic macroinvertebrate community metrics and microphytobenthic biomass in an estuarine lake following enrichment by hippo dung. *Scientific Reports* 6, 37359.

De Sousa, L. L., Silva, S. M. & Xavier, R. (2019). DNA metabarcoding in diet studies: unveiling ecological aspects in aquatic and terrestrial ecosystems. *Environmental DNA* 1, 199–214.

Dean, W. R. J. & MacDonald, I. A. W. (1981). A review of African birds feeding in association with mammals. *Ostrich* 52, 135–155.

Deocampo, D. M. (2002). Sedimentary structures generated by *Hippopotamus amphibius* in a Lake-margin Wetland, Ngorongoro Crater, Tanzania. *Research Letters* 17, 212–217.

Dorner, S. M., Anderson, W. B., Slawson, R. M., Kouwen, N. & Huck, P. M. (2006). Hydrologic modeling of pathogen fate and transport. *Environmental Science & Technology* 40, 4746–4753.

Doughty, C. E., Roman, J., Faurby, S., Wolf, A., Haque, A., Bakker, E. S., Malhi, Y., Dunning, J. B. Jr. & Svenning, J.-C. (2016). Global nutrient transport in a world of giants. *Proceedings* of the National Academy of Sciences 113, 868–873.

Driciru, M., Rwego, I. B., Asiimwe, B., Travis, D. A., Alvarez, J., Vanderwaal, K. & Pelican, K. (2018). Spatio-temporal epidemiology of anthrax in *hippopotamus amphibious* in queen Elizabeth protected area, Uganda. *PLoS One* 13, e0206922.

Dudley, J. P. (2000). Seed dispersal by elephants in semiarid woodland habitats of Hwange National Park, Zimbabwe. *Biotropica* 32, 556–561.

Dudley, J. P., Mudenda, B., Leendertz, F. H., Dorward, L. J., Castro, J. D., Subalusky, A. L. & Clauss, M. (2016). Carnivory in the common hippopotamus *Hippopotamus amphibius*: implications for the ecology and epidemiology of anthrax in African landscapes. *Mammal Review* 46, 191–203.

Dunham, K. M. (1990). Fruit production by *Acacia albida* trees in Zambezi riverine woodlands. *Journal of Tropical Ecology* 6, 445–457.

Dunham, K. M., Ghiurghi, A., Cumbi, R. & Urbano, F. (2010). Human–wildlife conflict in Mozambique: a national perspective, with emphasis on wildlife attacks on humans. *Oryx* 44, 185–193.

Dutton, C. L., Subalusky, A. L., Anisfeld, S. C., Njoroge, L., Rosi, E. J. & Post, D. M. (2018*a*). The influence of a semi-arid sub-catchment on suspended sediments in the Mara River, Kenya. *PLoS One* 13, e0192828.

Dutton, C. L., Subalusky, A. L., Hamilton, S. K., Bayer, E. C., Njoroge, L., Rosi, E. J. & Post, D. M. (2020). Alternative biogeochemical states of river pools mediated by hippo use and flow variability. *Ecosystems* 24, 284–300.

Dutton, C. L., Subalusky, A. L., Hamilton, S. K., Rosi, E. J. & Post, D. M. (2018*b*). Organic matter loading by hippopotami causes subsidy overload resulting in downstream hypoxia and fish kills. *Nature Communications* 9, 1951.

Dutton, C. L., Subalusky, A. L., Sanchez, A., Estrela, S., Lu, N., Hamilton, S. K., Njoroge, L., Rosi, E. J. & Post, D. M. (2021). The meta-gut: hippo inputs lead to community coalescence of animal and environmental microbiomes. *Scientific Reports* 11, e23117.

Eksteen, J., Goodman, P., Whyte, I., Downs, C. & Taylor, R. (2016). A conservation assessment of *Hippopotamus amphibius*. In The Red List of Mammals of South Africa, Swaziland and Lesotho (eds M. F. Child, L. Roxburg, E. D. L. San and D. R. A. H. T. Davies-Mostert). South African National Biodiversity Institute and Endangered Wildlife Trust, South Africa.

Ellis-Soto, D., Ferraro, K. M., Rizzuto, M., Briggs, E., Monk, J. D. & Schmitz, O. J. (2021). A methodological roadmap to quantify animal-vectored spatial ecosystem subsidies. *Journal of Animal Ecology* 90, 1605–1622.

Eltringham, S. K. (1999). The Hippos: Natural History and Conservation. Princeton University Press, Princeton.

Emsley, R. H. & Adcock, K. (1994). Feeding ecology of black rhino. In Rhino as Game Ranch Animals (eds B. L. Penzhorn and N. P. J. Kriek), pp. 65–81. South African Veterinary Association, Faculty of Veterinary Science, University of Pretoria, Pretoria.

Estes, R. D. (2012). The Behavior Guide to African Mammals: Including Hoofed Animals, Carnivores, Primates, 20th Anniversary Edition. University of California Press, California.

Faith, J. T., Rowan, J. & Du, A. (2019). Early hominins evolved within non-analog ecosystems. *Proceedings of the National Academy of Sciences* 116, 21478–21483.

Faith, J. T., Rowan, J., Du, A. & Koch, P. L. (2018). Plio-Pleistocene decline of African megaherbivores: No evidence for ancient hominin impacts. *Science* 362, 938–941.

Feer, F. (1995). Morphology of fruits dispersed by African forest elephants. *African Journal of Ecology* 33, 279–284.

Ferreira, S. M., Bissett, C., Cowell, C. R., Gaylard, A., Greaver, C., Hayes, J., Hofmeyer, M., Moolman-Van Der Vyver, L. & Zimmermann, D. (2017). The status of rhinoceroses in south African National Parks. *Koedoe* 59, a1392.

Ferreira, S. M., Greaver, C., Nhleko, Z. & Simms, C. (2018). Realization of poaching effects on rhinoceroses in Kruger National Park, South Africa. *African Journal of Wildlife Research* 48, 013001.

Field, C. R. (1970). A study of the feeding habits of the hippopotamus (*hippopotamus amphibius* Linn.) in the queen Elizabeth National Park, Uganda, with some management implications. *Zoologica Africana* 5, 71–86.

Field, C. R. (1973). Digestion in the hippopotamus. African Journal of Ecology 11, 9–17.

Frauendorf, T. C., Subalusky, A. L., Dutton, C. L., Hamilton, S. K., Masese, F. O., Rosi, E. J., Singer, G. A. & Post, D. M. (2021). Animal legacies lost and found in river ecosystems. *Environmental Research* 16, e115011.

Fritsch, C. J. & Downs, C. T. (2020). Evaluation of low-cost consumer-grade UAVs for conducting comprehensive high-frequency population censuses of hippopotamus populations. *Conservation Science and Practice* 2, e281.

Fritsch, C. J. A., Plebani, M. & Downs, C. T. (2022). Inundation area drives hippo group aggregation and dispersal in a seasonal floodplain system. *Mammalian Biology* 102, 1811–1821.

Geisler, J. H. & Theodor, J. M. (2009). Hippopotamus and whale phylogeny. *Nature* 458, E1–E4.

Gignoux, J., Lahoreau, G., Julliard, R. & Barot, S. (2009). Establishment and early persistence of tree seedlings in an annually burned savanna. *Journal of Ecology* 97, 484–495.

Gill, J. L. (2014). Ecological impacts of the late quaternary megaherbivore extinctions. *New Phytologist* 201, 1163–1169.

Gizaw, M. S. & Gan, T. Y. (2017). Impact of climate change and El Niño episodes on droughts in sub-Saharan Africa. *Climate Dynamics* 49, 665–682.

González, L. M., Montoto, F. G. D., Mereck, T., Alves, J., Pereira, J., De Larrinoa, P. F., Maroto, A., Bolonio, L. & El-Kadhir, N. (2016). Preventing crop raiding by the vulnerable common hippopotamus *Hippopotamus amphibius* in Guinea-Bissau. *Oryx* 51, 222–229.

Guldemond, R., Purdon, A. & van Aarde, R. (2017). A systematic review of elephant impact across Africa. *PLoS One* 12, e0178935.

Haile, G. G., Tang, Q., Hosseini-Moghari, S.-M., Liu, X., Gebremicael, T. G., Leng, G., Kebede, A., Xu, X. & Yun, X. (2020). Projected impact of climate change on drought patterns over East Africa. *Earth's Futures* 8, e2020EF001502.

Hampson, K., Lembo, T., Bessell, P., Auty, H., Packer, C., Halliday, J., Beesley, C. A., Fyumagwa, R., Hoare, R., Ernest, E., Mentzel, C., Metzger, K. L., Mlengeya, T., Stamey, K., Roberts, K., *et al.* (2011). Predictability of anthrax infection in the Serengeti, Tanzania. *Journal of Applied Ecology* 48, 1333–1344.

Hempson, G. P., Archibald, S., Bond, W. J., Ellis, R. P., Grant, C. C., Kruger, F. J., Kruger, L. M., Moxley, C., Owen-Smith, N., Peel, M. J. S., Smit, I. P. J. & Vickers, K. J. (2015). Ecology of grazing lawns in Africa. *Biological Reviews* 90, 979–994.

Higgins, S. I., Bond, W. J., February, E. C., Bronn, A., Euston-Brown, D. I. W., Enslin, B., Govender, N., Rademan, L., O'Regan, S., Potgieter, A. L. F., Scheiter, S., Sowry, R., Trollope, L. & Trollope, W. S. W. (2007). Effects of four decades of fire manipulation on woody vegetation structure in savanna. *Ecology* 88, 1119–1125.

Hyvarinen, O., Te Beest, M., Le Roux, E., Kerley, G., De Groot, E., Vinita, R. & Cromsigt, J. P. G. M. (2021). Megaherbivore impacts on ecosystem and earth system functioning: the current state of the science. *Ecography* 44, 1–15.

Inman, V. L., Kingsford, R. T., Chase, M. J. & Leggett, K. E. A. (2019). Drone-based effective counting and ageing of hippopotamus (*Hippopotamus amphibius*) in the Okavango Delta in Botswana. *PLoS One* 14, e0219652.

Inman, V. L., Kingsford, R. T., Chase, M. J. & Leggett, K. E. A. (2022). Temporal and spatial patterns of common hippopotamus populations in the Okavango Delta, Botswana. *Freshwater Biology* 67, 630–642.

Jacobsen, N. H. G. & Kleynhans, C. J. (1993). The importance of weirs as refugia for hippopotami and crocodiles in the Limpopo River, South Africa. *Water SA* 19, 301–306.

Jones, C. G., Lawton, J. H. & Shachak, M. (1994). Organisms as ecosystem engineers. *Oikos* 69, 373–386.

Jones, C. G., Lawton, J. H. & Shachak, M. (1997). Positive and negative effects of organisms as physical ecosystem engineers. *Ecology* 78, 1946–1957.

Kanga, E. M., Ogutu, J. O., Olff, H. & Santema, P. (2011). Population trend and distribution of the vulnerable common hippopotamus *Hippopotamus amphibius* in the Mara region if Kenya. *Oryx* 45, 20–27.

Kanga, E. M., Ogutu, J. O., Piepho, H.-P. & Olff, H. (2012). Human–hippo conflicts in Kenya during 1997–2008: vulnerability of a megaherbivore to anthropogenic land use changes. *Journal of Land Use Science* 7, 395–406.

Kanga, E. M., Ogutu, J. O., Piepho, H.-P. & Olff, H. (2013). Hippopotamus and livestock grazing: influences on riparian vegetation and facilitation of other herbivores in the Mara region of Kenya. *Landscape and Ecological Engineering* 9, 47–58.

Kays, R., Crofoot, M. C., Jetz, W. & Wikelski, M. (2015). Terrestrial animal tracking as an eye on life and planet. *Science* 348, aaa2478.

Kendall, C. J. (2011). The spatial and agricultural basis of crop raiding by the vulnerable common hippopotamus *Hippopotamus amphibius* around Ruaha National Park, Tanzania. *Oryx* 45, 28–34.

Kerley, G. I. H. & Landman, M. (2006). The impacts of elephants on biodiversity in the Eastern Cape Subtropical Thickets. *South African Journal of Science* 102, 395–402.

Kimuyu, D. M., Sensenig, R. L., Riginos, C., Veblen, K. E. & Young, T. P. (2014). Native and domestic browsers and grazers reduce fuels, fire temperatures, and acacia ant mortality in an African savanna. *Ecological Applications* 24, 741–749.

Kioko, J., Boyd, E., Schaeffer, E., Tareen, S. & Kiffner, C. (2016). Cattle egret *Bubulcus ibis* interactions with large mammals in the Tarangire-Manyara ecosystem, Northern Tanzania. *Scopus* 36, 15–20.

Krook, K., Bond, W. J. & Hockey, P. A. R. (2007). The effect of grassland shifts on the avifauna of a South African savanna. *Ostrich* 78, 271–279.

Le Roux, E., Kerley, G. I. H. & Cromsigt, J. P. G. M. (2018). Megaherbivores modify trophic cascades triggered by fear of predation in an African savanna ecosystem. *Current Biology* 28, 1–7.

Leroux, S. J. & Loreau, M. (2008). Subsidy hypothesis and strength of trophic cascades across ecosystems. *Ecology Letters* 11, 1147–1156.

Lewison, R. (2007). Population responses to natural and human-mediated disturbances: assessing the vulnerability of the common hippopotamus (*Hippopotamus amphibius*). *African Journal of Ecology* 45, 407–415.

Lewison, R. & Pluháček, J. (2017). Hippopotamus amphibius. In The IUCN Red List of Threatened Species. International Union for Conservation of Nature and Natural Resources, Gland. Electronic file available at https://doi.org/10.2305/IUCN.UK.2017-2.RLTS.T10103A18567364.en.

Lewison, R. L. & Carter, J. (2004). Exploring behavior of an unusual megaherbivore: a spatially explicit foraging model of the hippopotamus. *Ecological Modelling* 171, 127–138.

Linchant, J., Lhoest, S., Quevauvillers, S., Lejeune, P., Vermeulen, C., Ngabinzeke, J. S., Belanganayi, B. L., Delvingt, W. & Bouché, P. (2018). UAS imagery reveals new survey opportunities for counting hippos. *PLoS One* 13, e0206413.

Lock, J. M. (1972). The effects of hippopotamus grazing on grasslands. *Journal of Ecology* 60, 445–467.

Luske, B. L., Mertens, T., Lent, P. C., De Boer, W. F. & Prins, H. H. T. (2009). Impact of black rhinoceros (*Diceros bicornis minor*) on a local population of *Euphorbia bothae* in the Great Fish River Reserve, South Africa. *African Journal of Ecology* 47, 509–517.

Lyons, S. K., Smith, F. A. & Brown, J. H. (2004). Of mice, mastodons and men: humanmediated extinctions on four continents. *Evolutionary Ecology Research* 6, 339–358.

Mackie, C. S., Dunham, K. M. & Ghiurghi, A. (2013). Current status and distribution of the vulnerable common hippopotamus *Hippopotamus amphibius* in Mozambique. *Oryx* 47, 70–76.

Malhi, Y., Doughty, C. E., Mauro, G., Smith, F. A., Svenning, J.-C. & Terborgh, J. W. (2016). Megafauna and ecosystem function from the Pleistocene to the Anthropocene. *Proceedings of the National Academy of Sciences* 113, 838–846.

Marcarelli, A. M., Baxter, C. V., Mineau, M. M. & Hall, R. O. (2011). Quantity and quality: unifying food web and ecosystem perspectives on the role of resource subsidies in freshwaters. *Ecology* 92, 1215–1225.

Masese, F. O., Abrantes, K. G., Gettel, G. M., Irvine, K., Bouillon, S. & McClain, M. E. (2018). Trophic structure of an African savanna river and organic matter inputs by large terrestrial herbivores: a stable isotope approach. *Freshwater Biology* 63, 1365–1380.

Masese, F. O., Kiplagat, M. J., González-Quijano, C. R., Subalusky, A. L., Dutton, C. L., Post, D. M. & Singer, G. A. (2020). Hippopotamus are distinct from domestic livestock in their resource subsidies to and effects on aquatic ecosystems. *Proceedings of the Royal Society B* 287, 20193000.

Massé, F. (2016). The political ecology of human-wildlife conflict: producing wilderness, insecurity, and displacement in the Limpopo National Park. *Conservation and Society* 14, 100–111.

McCarthy, T. S. & Ellery, W. N. (1995). The failure of the Nqoga Channel between Hamoga and Letenetso Islands, Northeastern Okavango Delta. *Botswana Notes and Records* 27, 129–150.

McCarthy, T. S., Ellery, W. N. & Bloem, A. (1998a). Some observations on the geomorphological impact of hippopotamus (*Hippopotamus amphibius* L.) in the Okavango Delta, Botswana. *African Journal of Ecology* 36, 44–56.

McCarthy, T. S., Ellery, W. N. & Dangerfield, J. M. (1998b). The role of biota in the initiation and growth of islands on the floodplain of the Okavango alluvial fan, Botswana. *Earth Surface Processes and Landforms* 23, 291–316.

McCauley, D. J., Dawson, T. E., Power, M. E., Finlay, J. C., Ogada, M., Gower, D. B., Caylor, K., Nyingi, W. D., Githaiga, J. M., Nyunja, J., Joyce, F. H., Lewison, R. L. & Brashares, J. S. (2015). Carbon stable isotopes suggest that hippopotamus-vectored nutrients subsidize aquatic consumers in an East African river. *Ecosphere* 6, 1–11.

McCauley, D. J., Graham, S. I., Dawson, T. E., Power, M. E., Ogada, M., Nyingi, W. D., Githaiga, J. M., Nyunja, J., Hughey, L. F. & Brashares, J. S. (2018). Diverse effects of the common hippopotamus on plant communities and soil chemistry. *Oecologia* 188, 821–835.

McClain, M. E. (2013). Balancing water resources development and environmental sustainability in Africa: a review of recent research findings and applications. *Ambio* 42, 549–565.

McClain, M. E., Subalusky, A. L., Anderson, E. P., Dessu, S. B., Melesse, A. M., Ndomba, P. M., Mtamba, J. O. D., Tamatamah, R. A. & Mligo, C. (2014). Comparing flow regime, channel hydraulics, and biological communities to infer flow–ecology relationships in the Mara River of Kenya and Tanzania. *Hydrological Sciences Journal* 59, 801–819.

Mikula, P., Hadrava, J., Albrecht, T. & Tryjanowski, P. (2018). Large-scale assessment of commensalistic–mutualistic associations between African birds and herbivorous mammals using internet photos. *PeerJ* 6, e4520.

Miller, M. F. (1996). Dispersal of acacia seeds by ungulates and ostriches in an African savanna. *Journal of Tropical Ecology* 12, 345–356.

Mkanda, F. X. (1994). Conflicts between hippopotamus (*Hippopotamus amphibius* L) and man in Malawi. *African Journal of Ecology* 32, 75–79.

Moore, J. W. (2006). Animal ecosystem engineers in streams. Bioscience 56, 237-246.

Mosepele, K., Moyle, P. B., Merron, G. S., Purkey, D. R. & Mosepele, B. (2009). Fish, floods, and ecosystem engineers: aquatic conservation in the Okavango Delta, Botswana. *Bioscience* 59, 53–64.

Moss, B. (2015). Mammals, freshwater reference states, and the mitigation of climate change. *Freshwater Biology* 60, 1964–1976.

Mugangu, T. E. & Hunter, M. L. (1992). Aquatic foraging by hippopotamus in Zaire: response to a food shortage? *Mammalia* 56, 345–349.

Naiman, R. J. & Rogers, K. H. (1997). Large animals and system-level characteristics in river corridors: implications for river management. *Bioscience* 47, 521–529.

Namah, J., Midgley, J. J. & Kruger, L. M. (2019). Reproductive biology of the sausage tree (*Kigelia africana*) in Kruger National Park, South Africa. *Koedoe* 61, a1512.

Nicholson, S. E. (2017). Climate and climatic variability of rainfall over eastern Africa. *Reviews of Geophysics* 55, 590–635.

Nilsson, C., Reidy, C. A., Dynesius, M. & Revenga, C. (2005). Fragmentation and flow regulation of the world's large river systems. *Science* 308, 405–408.

Noirard, C., Le Berre, M., Ramousse, R. & Lena, J. P. (2008). Seasonal variation of thermoregulatory behaviour in the Hippopotamus (*Hippopotamus amphibius*). *Journal of Ethology* 26, 191–193.

O'Connor, T. G. & Campbell, B. M. (1986). Hippopotamus habitat relationships on the Lundi River, Gonarezhou National Park, Zimbabwe. *African Journal of Ecology* 24, 7–26.

Olivier, R. C. D. & Laurie, W. A. (1974*a*). Birds associating with hippopotamuses. *The Auk* 91, 169–170.

Olivier, R. C. D. & Laurie, W. A. (1974b). Habitat utilization by hippopotamus in the Mara River. *East African Agricultural and Forestry Journal* 12, 249–271.

Owen-Smith, N. (1987). Pleistocene extinctions: the pivotal role of megaherbivores. *Paleobiology* 13, 351–362.

Owen-Smith, N. (1988). Megaherbivores: The Influence of Very Large Body Size on Ecology. Cambridge University Press, Cambridge.

Owen-Smith, N. (1989). Megafaunal extinctions: the conservation message from 11,000 years B.P. *Conservation Biology* 3, 405–412.

Owen-Smith, N. (2021). How large herbivores transform savanna ecosystems. In Only in Africa: The Ecology of Human Evolution (ed. N. Owen-Smith), pp. 199–219. Cambridge University Press, Cambridge.

Owen-Smith, N., Kerley, G. I. H., Page, B., Slotow, R. & Van Aarde, R. J. (2006). A scientific perspective on the management of elephants in the Kruger National Park and elsewhere. *South African Journal of Science* 102, 389–394.

Owen-Smith, N. & Mills, M. G. L. (2008). Predator-prey size relationships in an African largemammal food web. *Journal of Animal Ecology* 77, 173–183.

Parker, D. M., Bernard, R. T. F. & Adendorff, J. (2009). Do elephants influence the organization and function of a South African grassland? *The Rangeland Journal* 31, 395–403.

Pennisi, E. (2014). The river masters: hippos are the kingpins of Africa's waterways. *Science* 346, 802–805.

Petney, T. N. & Kok, O. B. (1993). Birds as predators of ticks (Ixodoidea) in South Africa. *Experimental and Applied Acarology* 17, 393–403.

Pfannerstill, V., Signer, J., Fitt, M., Burger, K., Balkenhol, N. & Bennitt, E. (2022). Effects of age and sex on site fidelity, movement ranges and home ranges of white and black rhinoceros translocated to the Okavango Delta, Botswana. *African Journal of Ecology* 60, 344–356.

Pienaar, U. D. V., Van Wyk, P. & Fairall, N. (1966). An experimental cropping scheme of hippopotami in the Letaba River of the Kruger National Park. *Koedoe* 9, 16–33.

Polis, G. A., Anderson, W. B. & Holt, R. D. (1997). Toward an integration of landscape and food web ecology: the dynamics of spatially subsidized food webs. *Annual Review of Ecology and Systematics* 28, 289–316.

Post, A. W. C. H. M. (2017). *Existence versus extinction: Human-hippo conflicts in Lake Victoria Area, Kenya.* Doctoral dissertation: University of Amsterdam, Amsterdam, Netherlands.

Pringle, R. M. (2008). Elephants as agents of habitat creation for small vertebrates at the patch scale. *Ecology* 89, 26–33.

Prinsloo, A. S., Pillay, D. & O'Riain, M. J. (2020). Multiscale drivers of hippopotamus distribution in the St Lucia Estuary, South Africa. *African Zoology* 55, 127–140.

Purdon, A., Mole, M. A., Chase, M. J. & Van Aarde, R. J. (2018). Partial migration in savanna elephant populations distributed across southern Africa. *Scientific Reports* 8, 11331.

Radloff, F. G. T. & Du Toit, J. T. (2004). Large predators and their prey in a southern African savanna: a predator's size determines its prey size range. *Journal of Animal Ecology* 73, 410–423.

Ripple, W. J., Estes, J. A., Beschta, R. L., Wilmers, C. C., Ritchie, E. G., Hebblewhite, M., Berger, J., Elmhagen, B., Letnic, M., Nelson, M. P., Schmitz, O. J., Smith, D. W., Wallach, A. D. & Wirsing, A. J. (2014). Status and ecological effects of the world's largest carnivores. *Science* 343, 1241484.

Ripple, W. J., Newsome, T. M., Wolf, C., Dirzo, R., Everatt, K. T., Galetti, M., Hayward, M. W., Kerley, G. I. H., Levi, T., Lindsey, P. A., MacDonald, D. W., Malhi, Y., Painter, L. E., Sandom, C. J., Terborgh, J. & Valkenburgh, B. V. (2015). Collapse of the world's largest herbivores. *Science Advances* 1, e1400103.

Ripple, W. J., Wolf, C., Newsome, T. M., Hoffmann, M., Wirsing, A. J. & McCauley, D. J. (2017). Extinction risk is most acute for the world's largest and smallest vertebrates. *Proceedings of the National Academy of Sciences* 114, 10678–10683.

Robinson, P. T., Flacke, G. L. & Hentschel, K. M. (2017). The Pygmy Hippo Story: West Africa's Enigma of the Rainforest. Oxford University Press, New York.

Ruggiero, R. G. (1996). Interspecific feeding associations: mutualism and semi-parasitism between Hippopotami *Hippopotamus amphibius* and African Jacanas *Actophilornis africanus*. *Ibis* 138, 346–348.

Saikawa, Y., Hashimoto, K., Nakata, M., Yoshihara, M., Nagai, K., Ida, M. & Komiya, T. (2004). The red sweat of the hippopotamus. *Nature* 429, 363.

Sayer, J. A. & Rakha, A. M. (1974). The age of puberty in the hippopotamus (*Hippopotamus amphibius L*.) in the Luangwa River in eastern Zambia. *African Journal of Ecology* 12, 227–232.

Schoelynck, J., Subalusky, A. L., Struyf, E., Dutton, C. L., Unzué-Belmonte, D., Van Der Vijver, B., Post, D. M., Rosi, E. J., Meire, P. & Frings, P. (2019). Hippos (*Hippopotamus amphibius*): the animal silicon pump. *Science Advances* 5, eaav0395.

Scholte, P. & Iyah, E. (2016). Declining population of the vulnerable common hippopotamus *Hippopotamus amphibius* in Bénoué National Park, Cameroon (1976–2013): the importance of conservation presence. *Oryx* 50, 506–513.

Schwarm, A., Ortmann, S., Hofer, H., Streich, W. J., Flach, E. J., Kuhne, R., Hummel, J., Castell, J. C. & Clauss, M. (2006). Digestion studies in captive Hippopotamidae: a group of large ungulates with an unusually low metabolic rate. *Journal of Animal Physiology and Animal Nutrition* 90, 200–308.

Scotcher, J. S. B., Stewart, D. R. M. & Breen, C. M. (1978). The diet of the hippopotamus in Ndumu Game Reserve, Natal, as determined by faecal analysis. *South African Journal of Wildlife Research* 8, 1–11.

Shannon, G., Sadler, P., Smith, J., Roylance-Casson, E. & Cordes, L. S. (2021). Contrasting selection pressure on body and weapon size in a polygynous megaherbivore. *Biology Letters* 17, 20210368.

Shurin, J. B., Aranguren-Riano, N., Negro, D. D., Lopez, D. E., Jones, N. T., Laverde-R, O., Neu, A. & Ramos, A. P. (2020). Ecosystem effects of the world's largest invasive animal. *Ecology* 0, e02991.

Sinclair, A. R. E., Mduma, S. & Brashares, J. S. (2003). Patterns of predation in a diverse predator-prey system. *Nature* 425, 288–290.

Skarpe, C., Aarrestad, P. A., Andreassen, H. P., Dhillion, S. S., Dimakatso, T., Dut Toit, J. T., Halley, J., Hytteborn, H., Makhabu, S., Mari, M., Marokane, W., Masunga, G., Modise, D., Moe, S. R., Mojaphoko, R., *et al.* (2004). The return of the giants: ecological effects of an increasing elephant population. *Ambio* 33, 276–282.

Smit, I. P. & Ferreira, S. M. (2010). Management intervention affects river-bound spatial dynamics of elephants. *Biological Conservation* 143, 2172–2181.

Smit, I. P. J. & Archibald, S. (2019). Herbivore culling influences spatio-temporal patterns of fire in a semiarid savanna. *Journal of Applied Ecology* 56, 711–721.

Smit, I. P. J., Peel, M. J. S., Ferreira, S. M., Greaver, C. & Pienaar, D. J. (2020). Megaherbivore response to droughts under different management regimes: lessons from a large African savanna. *African Journal of Range and Forage Science* 37, 65–80.

Smith, F. A., Hammond, J. I., Balk, M. A., Elliott, S. M., Lyons, S. K., Pardi, M. I., Tomé, C. P., Wagner, P. J. & Westover, M. L. (2016). Exploring the influence of ancient and historic megaherbivore extirpations on the global methane budget. *Proceedings of the National Academy of Sciences* 113, 874–879.

Smith, F. A., Smith, R. E. E., Lyons, S. K. & Payne, J. L. (2018). Body size downgrading of mammals over the late Quaternary. *Science* 360, 310–313.

Smuts, G. L. & Whyte, I. J. (1981). Relationships between reproduction and environment in the Hippopotamus *Hippopotamus amphibius* in the Kruger National Park. *Koedoe* 24, 169–185.

Stalder, G. L., Petit, T., Horowitz, I., Hermes, R., Saragusty, J., Knauer, F. & Walzer, C. (2012). Use of a medetomidine-ketamine combination for anesthesia in captive common hippopotami (Hippopotamus amphibius). *Journal of the American Veterinary Medical Association* 241, 110–116.

Stears, K. & McCauley, D. J. (2018). Hippopotamus dung inputs accelerate fish predation by terrestrial consumers. *African Journal of Ecology* 56, 1034–1038.

Stears, K., McCauley, D. J., Finlay, J. C., Mpemba, J., Warrington, I. T., Mutayoba, B. M., Power, M. E., Dawson, T. E. & Brashares, J. S. (2018). Effects of the hippopotamus on the chemistry and ecology of a changing watershed. *Proceedings of the National Academy of Sciences* 115, E5028–E5037.

Stears, K., Nuñez, T. A., Muse, E. A., Mutayoba, B. M. & McCauley, D. J. (2019). Spatial ecology of male hippopotamus in a changing watershed. *Scientific Reports* 9, 15392.

Stears, K., Schmitt, M. H., Turner, W. C., Mccauley, D. J., Muse, E. A., Kiwango, H., Mathayo, D. & Mutayoba, B. M. (2021). Hippopotamus movements structure the spatiotemporal dynamics of an active anthrax outbreak. *Ecosphere* 12, e03540.

Stigand, A. G. (1923). Ngamiland. The Geographical Journal 62, 401–419.

Stock, W. D., Bond, W. J. & Van De Vijver, C. A. D. M. (2010). Herbivore and nutrient control of lawn and bunch grass distributions in a southern African savanna. *Plant Ecology* 206, 15–27.

Stommel, C., Hofer, H. & East, M. L. (2016). The effect of reduced water availability in the Great Ruaha River on the Vulnerable common hippopotamus in the Ruaha National Park, Tanzania. *PLoS One* 11, e0157145.

Subalusky, A. L., Anderson, E. P., Jiménez, G., Post, D. M., Lopez, D. E., León, S. G.-R. L. J. N., Parrish, J. F. R., Rojas, A., Solari, S. & Jiménez-Segura, L. F. (2021). Potential ecological and socio-economic effects of a novel megaherbivore introduction: the hippopotamus in Columbia. *Oryx* 55, 105–113.

Subalusky, A. L., Dutton, C. L., Njoroge, L., Rosi, E. J. & Post, D. M. (2018). Organic matter and nutrient inputs from large wildlife influence ecosystem function in the Mara River, Africa. *Ecology* 99, 2558–2574.

Subalusky, A. L., Dutton, C. L., Rosi-Marshall, E. J. & Post, D. M. (2015). The hippopotamus conveyor belt: vectors of carbon and nutrients from terrestrial grasslands to aquatic systems in sub-Saharan Africa. *Freshwater Biology* 60, 512–525.

Subalusky, A. L. & Post, D. M. (2018). Context dependency of animal resource subsidies. *Biological Reviews* 94, 517–538.

Svenning, J.-C., Pederson, P. B., Donlan, C. J., Ejrnæs, R., Faurby, S., Galetti, M., Hansen, D. M., Sandel, B., Sandom, C. J., Terbough, J. W. & Vera, F. W. M. (2016). Science for a wilder Anthropocene: synthesis and future directions for trophic rewilding research. *Proceedings of the National Academy of Sciences* 113, 898–906.

Tatman, S. C., Stevens-Wood, B. & Smith, V. B. T. (2000). Ranging behaviour and habitat usage in black rhinoceros, *Diceros bicornis*, in a Kenyan sanctuary. *African Journal of Ecology* 38, 163–172.

Tembo, A. (1987). Population status of the hippopotamus on the Luangwa River, Zambia. *African Journal of Ecology* 25, 71–77.

Timbuka, C. D. (2012). *The ecology and behaviour of the common hippopotamus, Hippopotamus amphibious L. in Katavi National Park, Tanzania: responses to varying water resources.* Doctoral dissertation: University of East Anglia, Norwich, United Kingdom.

Tinley, K. L. (1966). An Ecological Reconnaissance of the Moremi Wildlife Reserve. Okavango Wild Life Society, Botswana.

Utete, B. (2020). A review of some aspects of the ecology, population trends, threats and conservation strategies for the common hippopotamus, *Hippopotamus amphibius* L, in Zimbabwe. *African Zoology* 55, 187–200.

Utete, B., Tsamba, J., Chenoitezvi, E. & Kavhu, B. (2017). Analysis of the abundance and spatial distribution of the common hippopotamus, (*Hippopotamus amphibius*) in the Manjirenji Dam, Zimbabwe, to inform conservation and detect human–wildlife conflict hot spots. *African Journal of Ecology* 55, 754–759.

Van Houdt, S. & Traill, L. W. (2022). A synthesis of human conflict with an African megaherbivore; the common hippopotamus. *Frontiers in Conservation Science* 3, 954722.

Van Ness, G. B. (1971). Ecology of anthrax. Science 172, 1303–1307.

Vanni, M. J. (2002). Nutrient cycling by animals in freshwater ecosystems. *Annual Review of Ecology and Systematics* 33, 341–370.

Verweij, R. J. T., Verrelst, J., Loth, P. E., Heitkönig, I. M. A. & Brunsting, A. M. H. (2006). Grazing lawns contribute to the subsistence of mesoherbivores on dystrophic savannas. *Oikos* 114, 108–116.

Voysey, M. D., Archibald, S., Bond, W. J., Donaldson, J. E., Staver, A. C. & Greve, M. (2020). The role of browsers in maintaining the openness of savanna grazing lawns. *Journal of Ecology* 109, 913–926.

Waldram, M. S., Bond, W. J. & Stock, W. D. (2008). Ecological engineering by a mega- grazer: white rhino impacts on a south African savanna. *Ecosystems* 11, 101–112.

Wang, H., Xu, C., Liu, Y., Jeppesen, E., Svenning, J.-C., Wu, J., Zhang, W., Zhou, T., Wang, P., Nangombe, S., Ma, J., Duan, H., Fang, J. & Xie, P. (2021). From unusual suspect to serial killer: cyanotoxins boosted by climate change may jeopardize megafauna. *The Innovation* 2, 100092.

Weeks, P. (2000). Red-billed oxpeckers: vampires or tickbirds? *Behavioral Ecology* 11, 154–160.

Wolanski, E. & Gereta, E. (1999). Oxygen cycle in a hippo pool, Serengeti National Park, Tanzania. *African Journal of Ecology* 37, 419–423.

Wright, J. P. & Jones, C. G. (2006). The concept of organisms as ecosystem engineers ten years on: Progress, limitations and challenges. *Bioscience* 56, 203–209.

Wyatt, J. R. & Eltringham, S. K. (1974). The daily activity of the elephant in the Rwenzori National Park, Uganda. *East African Wildlife Journal* 12, 273–289.

Yoganand, K. & Owen-Smith, N. (2014). Restricted habitat use by an African savanna herbivore through the seasonal cycle: key resources concept expanded. *Ecography* 37, 969–982.

Zimov, S. A., Chuprynin, V. I., Oreshko, A. P., Chapin Iii, F. S. & Reynolds, J. F. (1995). Steppe-tundra transition: a herbivore-driven biome shift at the end of the Pleistocene. *The American Naturalist* 146, 765–794.

Zisadza, P., Gandiwa, E., Van Der Westhuizen, H., Van Der Westhuizen, E. & Bodzo, V. (2010). Abundance, distribution and population trends of hippopotamus in Gonarezhou National Park, Zimbabwe. *South African Journal of Wildlife Research* 40, 149–157.

Zuo, W., Smith, F. A. & Charnov, E. L. (2013). A life-history approach to the late Pleistocene megafaunal extinction. *The American Naturalist* 182, 1–8.