SHORT REPORT

Sheep (Ovis aries) of Venda speakers during the second millennium AD in South Africa

Shaw Badenhorst¹ 💿 📔 Munyadziwa Magoma²

¹Evolutionary Studies Institute, University of the Witwatersrand, Johannesburg

²Department of Anthropology and Archaeology, University of Pretoria, Hatfield, South Africa

Correspondence

Shaw Badenhorst, Evolutionary Studies Institute, University of the Witwatersrand, Private Bag 3, Wits 2050, South Africa. Email: shaw.badenhorst@wits.ac.za

Abstract

Little remains known about the physical size of local sheep from southern Africa during the distant past. Early Venda speakers settled in the region during the middle of the second millennium AD, and an early site associated with them, Mutokolwe B, yielded 11 complete metapodia of sheep. This is the largest find of this nature in the southern African region for farming communities. The fauna from Mutokolwe B dates to between AD 1450 and 1550. Measurements of archeological sheep bones can help tease apart questions of breed development and socio-economic organization in the past. We used these metapodials to calculate the shoulder height of sheep. Sheep from Mutokolwe B ranged between 61.69 and 71.17 cm in shoulder size (average 66.28 cm), which is similar to other local sheep breeds such as the Nguni found in South Africa. In addition, the size of the sheep from Mutokolwe B falls within the variation of modern sheep found in southern and Eastern Africa.

KEYWORDS

caprines, environment, farmers, osteometry, Soutpansberg, withers height

INTRODUCTION 1

Osteometrical studies remain an important avenue of research in zooarcheology across the world. These studies provide information on aspects such as the evolution of species, animal domestication, sexing, and aging bones as well as environmental impacts that affect body size (Gifford-Gonzalez, 2018; von den Driesch, 1976). In West Africa, for example, the stature of domestic animals has been used to infer herd mobility and animal husbandry practices. In this region, recent studies have shown a relationship between size and mobility in sheep. Smaller sheep are kept by sedentary farmers in relatively humid environments with generalized economic strategies, whereas larger sheep are well suited for specialized, mobile pastoral lifeways in arid environments whose primary subsistence labor relates to livestock (Linseele, 2007; Stone, 2018). These studies found that livestock of smaller stature, such as dwarf sheep and goats, cannot travel for more than a few days consecutively and require water every day. Larger

breeds, however, may travel for 3 or 4 months consecutively, only requiring water after 3 of 4 days. Dwarf breeds are therefore of little use to migrating Sahelian pastoralists, which are only kept by sedentary farmers in well-watered and forested zones (MacDonald, 1995). By 2000 BC, dwarfing in livestock occurred in West Africa, most likely related to the appearance of breeds tolerant of trypanosoma. By 400 AD, larger breeds of sheep and goats appear in the region, and these could represent animals traded from nomadic pastoralists groups on seasonal visits to the Niger Delta (MacDonald & Hutton MacDonald, 2000).

Sheep (Ovis aries) are today one of the most important farm animals in the southern African region (e.g., Ramsay et al., 2000). During the last two millennia, pastoralists and farmers brought sheep to the region along with the major other domesticates: cattle, goats, chickens, and dogs (Plug & Voigt, 1985; Robbins et al., 2005, 2008). During the first and early half of the second millennium AD (AD 200-1300), caprines (sheep and goats collectively) dominate faunal

This is an open access article under the terms of the Creative Commons Attribution License, which permits use, distribution and reproduction in any medium, provided the original work is properly cited.

© 2022 The Authors. International Journal of Osteoarchaeology published by John Wiley & Sons Ltd.

assemblages from southern Africa (Badenhorst, 2011; Fraser & Badenhorst, 2014), of which sheep generally outnumber goats (*Capra hircus*) (Badenhorst, 2018). This changed during the middle to later part of the second millennium AD (AD 1300–1820s), when cattle became the most important domesticate (Badenhorst, 2010). Recent descriptions of sheep kept by farmers indicate that they were generally short-legged with long hair instead of wool (Schapera & Goodwin, 1953, p. 131; van Zyl, 1972, p. 87; Plug, 1996). Sheep have the ability to remain fat even under times of hardship (van Zyl, 1972, p. 87). It is generally accepted that in the past, they probably had fat tails and had hair, rather than wool (e.g., Plug, 1996), similar to other breeds found in many parts of Africa today (Hailey, 1957). The presence, however, of sheep with thin tails in rock art from Zimbabwe (Manhire et al., 1986) suggests the possibility of both varieties in the region during the past.

Today, there are three broad varieties of sheep in Africa. These are, first, the primitive fat-rumped, fat-tailed hair type found in eastern and southern Africa. Second, the thin-tailed hair variety is found in western Africa, and, third, thin-tailed woolled sheep are located in northern Africa (Ryder, 1983, p. 551). Dwarf sheep are common in tropical zones of West Africa with a shoulder height of less than 50 cm (Epstein, 1971). The major local sheep breeds found today in South Africa include the Blinkhaar Ronderib Afrikaner, Damara, Namaqua Afrikaner (today all associated with pastoralists), the Nguni and Pedi (today both associated with African farmers and the latter often regarded as a variety of the Nguni) (Ramsay et al., 2000). However, Epstein (1971) mentions the presence of four local sheep in the northern parts of South Africa and adjacent areas, namely the Landim (from Mozambique), Venda (recently only found in the mopani veld north of the Soutpansberg), Pedi, and Tswana. Nevertheless, sheep kept by pastoralists in South Africa are often larger than those associated with farmers, notwithstanding issues about stock improvement. For example, the Namaqua Afrikaner has a shoulder height of 74 cm (Qwabe, 2011), whereas Nguni sheep have a shoulder height of 61–63 cm (Oosthuizen, 2018), and the Pedi a shoulder height of 60 cm (Epstein, 1971). This may suggest that a similar distinction is possible in sheep sizes between pastoralists and farmers like in West Africa from the last two millennia in southern Africa. This aspect awaits further investigation.

During the second millennium AD, Venda-speaking farmers settled in the far northern corner of South Africa. They settled the region by the AD 1500s (Hanisch, 1994; Huffman, 2007; Loubser, 1989). The origins of Venda speakers are disputed, but it is apparent that they migrated from territories to the north of South Africa (Magoma, 2014). Similarly, the origin of their sheep remains uncertain. Today, the sheep kept by Venda speakers have narrow bodies and long legs with a hairy coat. The tail is long, fat, and straight. Most of these sheep are polled and lack horns (Stayt, 1931, p. 44; Epstein, 1971, p. 138). Female adult ewes of Pedi sheep, found just south of the Soutpansberg Mountains, usually measure 60 cm at shoulder height (Epstein, 1971). Their tails are moderately long, and their colors include black, white, or brown with various patterns (Ryder, 1983, p. 562).

Recently, analyses of the fauna from Mutokolwe B, and early Venda-speaking settlement, revealed complete sheep metapodia. Complete long bone specimens from livestock are virtually absent from the farming community faunal assemblages of southern Africa (Badenhorst & Magoma, 2019; Magoma et al., 2018). These complete

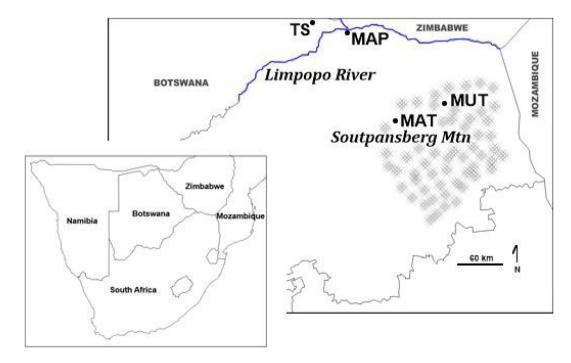


FIGURE 1 Location of Mutokolwe B and other sites mentioned in South Africa. The sourveld (current distribution) is indicated in shaded gray. MAP, Mapungubwe; MAT, Mutamba; MUT, Mutokolwe B; TS, Toutswe [Colour figure can be viewed at wileyonlinelibrary.com]

Square, layer	Element	Side	GL	BP	Factor 1	Factor 2	Factor 3	Shoulder height range (Ave)
A4, 2	Metacarpal	R	145.55	25.27	4.84	4.85	4.89	704.46-711.74 (707.37)
A4, 2	Metacarpal	R	139.65	24.38	4.84	4.85	4.89	675.91-682.89 (678.70)
A1, 4	Metacarpal	R	143.35	23.54	4.84	4.85	4.89	693.81-700.98 (696.68)
B1, 4	Metacarpal	R	137.14	22.81	4.84	4.85	4.89	663.76-670.61 (666.04)
A2, 6	Metacarpal	R	135.19	24.19	4.84	4.85	4.89	654.32-661.08 (657.02)
B4, 6	Metacarpal	L	141.00	23.47	4.84	4.85	4.89	682.44-689.49 (685.26)
B4, 6	Metacarpal	R	132.98	24.70	4.84	4.85	4.89	643.62-650.27 (646.28)
B4, 7	Metacarpal	R	130.00	21.63	4.84	4.85	4.89	629.20-635.70 (631.80)
A3, 10	Metacarpal	L	140.32	22.00	4.84	4.85	4.89	679.15-686.16 (681.95)
B2, 11	Metatarsal	R	136.79	-	4.51	4.54	4.55	616.92-622.39 (620.11)
B4, 12	Metatarsal	R	152.56	20.96	4.51	4.54	4.55	688.05-694.15 (619.61)
Range								616.92-711.74 (662.80)

TABLE 1 Shoulder height of sheep metapodia from Mutokolwe B (mm)

Note: Factor 1 is from von den Driesch and Boessneck (1974), Factor 2 from Haak (1965), and Factor 3 from Teichert (1975). Abbreviations: BP, proximal breadth; GL, greatest length.



FIGURE 2 Greatest length (GL) measurement points for sheep metapodia [Colour figure can be viewed at wileyonlinelibrary.com]

metapodia from Mutokolwe B allow us to provide stature measurements for sheep during the second millennium AD of southern Africa.

2 | MUTOKOLWE B

Mutokolwe B is a farming settlement located along the Soutpansberg Mountains in South Africa (Magoma, 2014; Figure 1). The Tshiendeulu-Kwevho, part of the Venda-speaking group, claimed they built Mutokolwe B (Loubser, 1989, p. 5). The site may have been a capital occupied by a chief, with some 1,000 to 2,000 people residing around it (Huffman, 2007; Huffman & Hanisch, 1987). The excavations found typical features associated with Venda speakers, including an audience chamber, a beer drinking hut, a cooking hut, and a messenger hut. The faunal remains were retrieved from the main midden, called Trench I, which measured 3×4 m. The midden was excavated in arbitrary layers of 10 cm each, reaching a depth of 2 m. The excavator used a 2 mm mesh size. The radiocarbon date of AD 1450 and AD 1550 confirmed the early age of the settlement. Other finds include Khami-style pottery, spindle whorls, copper and iron bangles, shell, ivory bangle fragments, and glass and land snail beads (Fish, 2000).

The fauna from Mutokolwe B is dominated by cattle remains, followed by caprines, with almost no evidence for hunting (Magoma et al., 2018). Cattle also dominate other settlements associated with Venda speakers (de Wet-Bronner, 1994, 1995a, 1995b, 1997, but see Raath Antonites & Kruger, 2012, for a very recent sample). The fauna from the site is unique; eight complete metacarpals and five complete metatarsals of cattle were found, which provided a shoulder height range of 106.90 to 129.49 cm, the most ever discovered at any farming settlement in southern Africa (Badenhorst & Magoma, 2019). It is possible that this rare find could signal feasting activities (Magoma et al., 2018). The faunal remains from Mutokolwe B have also yielded the most complete number of sheep metapodia ever reported from the entire period of farming occupation of southern Africa, and we use these to calculate the shoulder height of sheep at the site.

3 | RESULTS

Mutokolwe B yielded nine complete metacarpals, and two metatarsals of sheep (Supporting Information S1). Most specimens are right sided and distinguishable from goats (see Badenhorst, 2006). Different studies have established factors used to calculate the shoulder height of sheep based on different European breeds (Haak, 1965;

TABLE 2 Sheep astragali sizes (using the greatest length) used for shoulder height calculation (mm)

Square, layer	Element	Side	GL	Factor 1	Factor 2	Factor 3	Shoulder height range (Ave)
A2, 3	Astragalus	L	26.00	19.24	20.95	22.68	500.24-589.68 (544.87)
A4, 3	Astragalus	L	28.58	19.24	20.95	22.68	549.88-648.19 (598.94)
A2, 4	Astragalus	L	27.45	19.24	20.95	22.68	528.14-622.57 (575.26)
A3, 4	Astragalus	R	27.66	19.24	20.95	22.68	532.18-627.33 (579.66)
A4, 4	Astragalus	R	28.81	19.24	20.95	22.68	554.30-653.41 (603.76)
B4, 11	Astragalus	R	29.06	19.24	20.95	22.68	559.11-659.08 (609.00)
Range							500.24-659.08 (585.25)

Note: The factors are from Teichert (1975).

FIGURE 3 Shoulder height comparisons of Mutokolwe B sheep metacarpals and astragali (mm) showing the minimum and maximum values, the upper and lower quartiles and the average

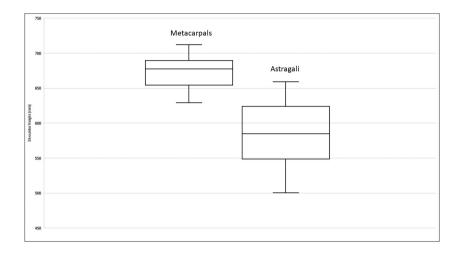
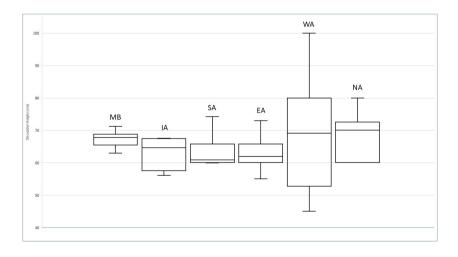


FIGURE 4 Shoulder height comparisons of sheep metacarpals from Mutokolwe B (MB), the Iron age of southern Africa (IA), and modern breeds from southern (SA), eastern (EA), western (WA), and northern Africa (NA). Averages used (cm) showing the minimum and maximum values, the upper and lower quartiles, and the average [Colour figure can be viewed at wileyonlinelibrary. com]



Teichert, 1975; von den Driesch & Boessneck, 1974). While taking into account that the application of shoulder height data of European breeds of sheep may be a limiting factor, such research has not been done for African or, specifically, southern African breeds (cf. Badenhorst, 2006). As a result, we applied them to our sample of fused, adult specimens (Table 1; Figure 2). Our results indicate that sheep are usually less than 70 cm at shoulder height but generally range between 61.69 and 71.17 cm with an overall average of 66.28 cm.

We used the greatest length of all complete sheep astragali from the Mutokolwe B sample to calculate shoulder height as a proxy for the metapodia (Table 2; Figure 3). The astragali provided a lower shoulder height for sheep at Mutokolwe B, ranging between 50.02 and 65.90 cm, with an average of 58.51 cm. The lower shoulder height values obtained from the astragali may be due to the inclusion of immature specimens, and we regard the shoulder height data based on the metapodia as a more accurate reflection of the shoulder height of sheep at Mutokolwe B.

4 | DISCUSSION AND CONCLUSION

Little remains known about the sizes of livestock from southern Africa during the past (but see for cattle and goats in particular Abatino, 2021; Badenhorst & Magoma, 2019; Badenhorst & Plug, 2003; Beukes, 2000; de Wet-Bronner, 1997; Hutten, 2005; Plug & Badenhorst, 2002; Voigt, 1983). Due to the almost complete lack of intact long bones of sheep at farming sites in southern Africa, comparative data on sheep from the last two millennia are almost completely absent. However, those studies that provided data on shoulder height of sheep in southern Africa (Supporting Information S2) show that at Toutswe and Mapungubwe (both early second millennium AD sites), the shoulder height for sheep is similar to that obtained from Mutokolwe B (dating from the middle of the second millennium AD). This may suggest a similar origin for sheep found among farmers from the second millennium AD or continuity in the presence of specific sheep breeds in the region. However, the shoulder heights based on astragali obtained from the early second millennium AD site of Mutamba is generally lower. A lower shoulder height for cattle (Badenhorst & Magoma, 2019) was also obtained from astragali at Mutokolwe B compared to the metapodia (also see von den Driesch & Boessneck, 1974). As indicated already, this may be due to the inclusion of bones from immature individuals. Nevertheless, the sheep from the second millennium AD in southern Africa is smaller than those found, for example, at Kerma in Sudan, where sheep have an average shoulder height of approximately 80 cm (Chaix & Grant, 1987). The sheep from Mutokolwe B, standing between 61.69 and 71.17 cm at shoulder height, falls within the variation of other local sheep breeds from southern and eastern Africa (Supporting Information S3; Figure 4). The local sheep of southern Africa likely originated from Eastern Africa (Epstein, 1971).

The shoulder height of livestock like sheep is influenced by factors such as breed, local environmental conditions, diet, and sexual dimorphism (e.g., Reitz & Wing, 2008). A modern study of shoulder heights of cattle kept by Venda speakers shows the influence of the local environment on livestock sizes. Cattle from local sweet-veld grazing areas have a higher shoulder height (139 cm for oxen and 124.3 to 126.2 cm for cows), while those from mixed-veld grazing is smaller (130 to 136 cm for oxen and 121 cm for cows), while those from sour-veld measured are even smaller in stature (117.2 to 118.9 cm for cows; Mansvelt & Skinner, 1962, pp. 5–7). Mutokolwe B is located in the sour-veld environment (Acocks, 1953) which could have influenced the size of sheep. However, people could also have grazed in or otherwise obtained their sheep flocks from other environments. The size of sheep is also affected by sex. Female sheep tend to be slightly smaller in stature than males (Davis, 2000). It is very likely that those individuals on the lower end of the scale in terms of shoulder height at Mutokolwe B are females and those on the higher end males.

While the sheep sample of complete metapodia is small from Mutokolwe B, the results nonetheless provide important information on the physical stature of these animals during the middle of the second millennium AD. The similarity in shoulder height between sheep from Mutokolwe B, those from other farming sites, and modern breeds supports the notion that sheep from southern Africa originated from eastern Africa (Epstein, 1971). The differences in sheep associated with pastoralists today, which are larger in size than those associated with farmers, may extend back and time and remains a topic for future research. As more samples of sheep are studied, the physical stature of this important domestic animal will be receive further attention. The use of the log scale index (Meadow, 1999) may be useful in such broader, multi-site comparisons in the region.

ACKNOWLEDGMENTS

The authors are thankful for funding from the National Research Foundation (NRF), the Department of Arts and Culture and the South African National Parks (SANParks). The Ditsong National Museum of Natural History allowed access to their collections. We thank the Tshiendeulu chieftaincy for allowing the study of the faunal remains from Mutokolwe. The reviewers of this paper provided constructive suggestions; however, any oversight remains our responsibility. Open access funding enabled and organized by Projekt DEAL.

CONFLICT OF INTEREST

The authors have no conflict of interest to report.

DATA AVAILABILITY STATEMENT

The data that support the findings of this study are available in the supporting information of this article.

ORCID

Shaw Badenhorst D https://orcid.org/0000-0002-6651-9660

REFERENCES

- Abatino, C. (2021). Exploitation and management of animal resources during the Middle Iron Age, Northern Limpopo Province, South Africa. BAR International Series 3020. In *African archaeology* (Vol. 93). BAR Publishing. https://doi.org/10.30861/9781407357263
- Acocks, J. P. H. (1953). Veld types of South Africa. In Botanical survey of South Africa memoirs (Vol. 28). Government Printer.
- Badenhorst, S. (2006). Goats (*Capra hircus*), the Khoekhoen and pastoralism: Current evidence from southern Africa. *African Archaeological Review*, 23, 45–53. https://doi.org/10.1007/s10437-006-9007-0
- Badenhorst, S. (2010). Descent of Iron age farmers in southern Africa during the last 2000 years. African Archaeological Review, 27(2), 87–106. https://doi.org/10.1007/s10437-010-9073-1
- Badenhorst, S. (2011). Measuring change: Cattle and caprines from Iron age farming sites in southern Africa. South African Archaeological Bulletin, 66(194), 167–172.
- Badenhorst, S. (2018). Exploitation of sheep (Ovis aries) and goats (Capra hircus) by Iron age farmers in southern Africa. Quaternary International, 495, 79–86. https://doi.org/10.1016/j.quaint.2017.12.023

- Badenhorst, S., & Magoma, M. (2019). The size of indigenous Venda cattle during the late Iron age in South Africa. *Journal of Archaeological Science: Reports*, 24, 231–235. https://doi.org/10.1016/j.jasrep.2019. 01.013
- Badenhorst, S., & Plug, I. (2003). The archaeozoology of goats, *Capra hircus* (Linnaeus, 1758): Their size variation during the last two millennia in southern Africa (Mammalia: Artiodactyla: Caprini). *Annals of the Transvaal Museum*, 40, 91–121.
- Baenyi, P., Meutchieye, F., Ayagirwe, B. R., Bwihangane, B. A., Karume, K., Mushagalusa, N. G., & Ngoula, F. (2018). Biodiversity of indigenous Djallonke sheep (Ovis aries) in Sudano Guinean region in Cameroon. Genetics and Biodiversity Journal, 2(2), 1–10. https://doi.org/10. 46325/gabj.v2i2.117
- Beukes, C. F. (2000). KwaGandaganda: An archaeozoological case study of the exploitation of animal resources during the early Iron age in KwaZulu-Natal. M.A. thesis. University of South Africa: Pretoria.
- Chaix, L., & Grant, A. (1987). A study of a prehistoric population of sheep (Ovis aries L.) from Kerma (Sudan). Archaeozoological and archaeological implications. Archaeozoologia, 1(1), 77–92.
- Davis, S. J. M. (2000). The effect of castration and age on the development of the Shetland sheep skeleton and a metric comparison between bones of males, females and castrates. *Journal of Archaeological Science*, 27(5), 373–390. https://doi.org/10.1006/jasc.1999.0452
- de Wet-Bronner, E. (1994). The faunal remains from four late Iron age sites in the Soutpansberg region: Part I: Tavhatshena. Southern African Field Archaeology, 3, 33–44.
- de Wet-Bronner, E. (1995a). The faunal remains from four late Iron age sites in the Soutpansberg region: Part II: Tshitheme and Dzata. Southern African Field Archaeology, 4, 18–29.
- de Wet-Bronner, E. (1995b). The faunal remains from four late Iron age sites in the Soutpansberg region: Part III: Tshirululuni. Southern African Field Archaeology, 4, 109–119.
- de Wet-Bronner, E. (1997). The cattle size variation during the late Iron age of the Soutpansberg region, South Africa. Anthropozoologica, 25(26), 677–682.
- Edea, Z. (2008). Characterization of Bonga and Horro indigenous sheep breeds of smallholders for designing community based breeding strategies in Ethiopia. MSc thesis. Dire Dawa: Haramaya University.
- Epstein, H. (1971). The origin of domestic animals of Africa. II. Africana Publishing Corp.
- Ferew, F. (2008). On-farm characterization of blackhead Somali sheep breed and its production system in Shinile and Erer districts of Shinile zone. MSc thesis. Haramaya: Haramaya University.
- Fish, W. S. (2000). Early Venda history and the Mutokolwe ruins near Tshiendeulu. MA dissertation. Johannesburg: University of the Witwatersrand.
- Fraser, L., & Badenhorst, S. (2014). Livestock use in the Limpopo Valley of southern Africa during the Iron age. South African Archaeological Bulletin, 69(200), 192–198.
- Gifford-Gonzalez, D. (2018). An introduction to zooarchaeology. Springer. https://doi.org/10.1007/978-3-319-65682-3
- Haak, D. (1965). Metrische untersuchungen an röhrenknochen bei Deutschen merinolandschafen und heidschnucken. Ludwig Maximilian University.
- Hailey, M. (1957). An African survey. Revised 1956. A study of problems arising in Africa south of the Sahara. Oxford University Press.
- Hall, S. J. G. (1999). Traditional goats and fat-tailed Sabi sheep in semi-arid northeastern Zimbabwe. Animal Genetic Resources Information, 26, 65– 73. https://doi.org/10.1017/S1014233900001206
- Hanisch, E. O. M. (1994). Legends, traditions and archaeology: A look at early Venda history. In E. V. Thomas & V. E (Eds.), *Luvhone* (pp. 54–63). Department of Education and Culture.
- Huffman, T. N. (2007). A handbook to the Iron age: The archaeology of precolonial farming societies in southern Africa. University of KwaZulu-Natal Press.

- Huffman, T. N., & Hanisch, E. O. M. (1987). Settlement hierarchies in the northern Transvaal: Zimbabwe ruins and Venda history. *African Stud*ies, 46, 79–116. https://doi.org/10.1080/00020188708707665
- Hutten, L. (2005). K2 revisited: An archaeozoological study of an Iron age site in the Northern Province, South Africa. MSc Thesis. University of Pretoria: Pretoria.
- Kassahun, A. (2000). Comparative performance evaluation of Horro and Menz sheep of Ethiopia under grazing and intensive feeding condition. PhD Dissertation. Berlin: Humboldt-University.
- Linseele, V. (2007). Archaeofaunal remains from the past 4000 years in Sahelian West Africa. Domestic livestock, subsistence strategies and environmental changes. BAR international series 1658 (Cambridge monographs in African archaeology 70). Archaeopress. https://doi.org/10. 30861/9781407300948
- Loubser, J. H. N. (1989). Archaeology and early Venda history. In J. Deacon (Ed.), The south African archaeological society Goodwin series 6 (Vol. 6) (pp. 54–61). South African Archaeological Society. https://doi.org/10. 2307/3858132
- MacDonald, K. C. (1995). Analysis of the mammalian, avian, and reptilian remains. In S. K. McIntosh (Ed.), *Excavations at Jenné-jeno*, *Hambarketolo*, and Kaniana: The 1981 season (pp. 281–319). University of California Monographs in Anthropology. University of California Press.
- MacDonald, K. C., & Hutton MacDonald, R. (2000). The origins and development of domesticated animals in arid West Africa. In R. Blench & K. MacDonald (Eds.), The origins and development of African livestock: Archaeology, genetics, linguistics and ethnography (pp. 127–162). UCL Press.
- Magoma, M. (2014). The archaeofauna of late Iron age sites in northeastern South Africa and southeastern Botswana. MA dissertation. Pretoria: University of Pretoria.
- Magoma, M., Badenhorst, S., & Pikirayi, I. (2018). Feasting among Vendaspeakers of South Africa: The late Iron age fauna from Mutokolwe. *Anthropozoologica*, 53(17), 195–205. https://doi.org/10.5252/ anthropozoologica2018v53a17
- Manhire, A. H., Parkington, J. E., Mazel, A. D., & Maggs, T. M. O. C. (1986). Cattle, sheep and horses: a review of domestic animals in the rock art of southern Africa. The south African archaeological society Goodwin series 5 (Vol. 5) (pp. 22–30). South African Archaeological Society. https://doi.org/10.2307/3858142
- Mansvelt, P. R., & Skinner, J. D. (1962). The cattle of the Bavenda: A note on indigenous cattle in the Sibasa district of northern Transvaal, with special reference to the influence of environmental conditions upon frequency distribution of calf births. Department of Agricultural Technical Services.
- Meadow, R. H. (1999). The use of size index scaling techniques for research on archaeozoological collections from the Middle East. In J. Schibler (Ed.), Historia Animalium Ex Ossibus: Beiträge zur Palaoanatomie, Archäologie, Ägyptologie, Ethnologie, und Geschichte der Tiermedizin (pp. 285–300). Verlag Marie Leidorf.
- Mengiste, T. (2008). On-farm performance of Washera sheep at Yilmanadensa and Quarit districts of the Amhara National Regional State. MSc Thesis. Awassa: Hawassa University.
- Monau, P. I., Visser, C., Nsoso, S. J., & van Marle-Köster, E. (2018). Phenotypic and genetic characterization of indigenous Tswana goats. *South African Journal of Animal Science*, 48(5), 925–934. https://doi. org/10.4314/sajas.v48i5.12
- Oosthuizen, P. A. (2018). Distribution, phenotype and factors influencing the production potential of Nguni sheep. MSc dissertation. Pietermaritzburg: University of KwaZulu-Natal.
- Peters, J. (1986). Bijdrage tot de archeozoölogie van Soedan en Egypte. PhD dissertation. Gent: Universiteit Gent.
- Plug, I. (1996). Domestic animals during the Early Iron Age in southern Africa. In G. Pwiti & R. Soper (Eds.), Aspects of African archaeology (pp. 515–520). University of Zimbabwe Press.

- Plug, I., & Badenhorst, S. (2002). Appendix: Bones from Mouzi Midden Trench II. In R. Soper (Ed.), Nyanga: Ancient fields, settlements and agricultural history in Zimbabwe (pp. 242–248). British Institute in Eastern Africa Memoir 16.
- Plug, I., & Voigt, E. A. (1985). Archaeozoological studies of Iron age communities in southern Africa. Advances in World Archaeology, 4, 189–238.
- Qwabe, S. O. (2011). Genetics and phenotypic characterisation of the south African Namaqua Afrikaner sheep breed. MSc dissertation. Pretoria: University of Pretoria.
- Raath Antonites, A., & Kruger, N. (2012). A preliminary assessment of animal distribution at a 19th century VhaVenda settlement. Nyame Akuma, 77, 3–10.
- Ramsay, K., Harris, L., & Kotzé, A. (2000). Landrace breeds: South Africas indigenous and locally developed farm animals. Farm Animal Conservation Trust.
- Reitz, E. J., & Wing, E. S. (2008). Zooarchaeology. Cambridge University Press. https://doi.org/10.1017/CBO9780511841354
- Robbins, L. H., Campbell, A. C., Murphy, M. L., Brook, G. A., Srivastava, P., & Badenhorst, S. (2005). The advent of herding in southern Africa: Early AMS dates on domestic livestock from the Kalahari Desert. *Current Anthropology*, 46(4), 671–677.
- Robbins, L. H., Campbell, A. C., Murphy, M. L., Brook, G. A., Liang, F., Skaggs, S. A., Srivastava, P., Mabuse, A. A., & Badenhorst, S. (2008). Recent archaeological and paleoenvironmental research at Toteng, Botswana: Early domesticated livestock in the Kalahari. *Journal of African Archaeology*, 6(1), 131–149.
- Ryder, M. L. (1983). Sheep & man. Duckworth.
- Schapera, I., & Goodwin, A. J. H. (1953). Work and wealth. In I. Schapera (Ed.), The bantu-speaking tribes of South Africa. An ethnographic survey (pp. 131–171). Routledge and Kegan Paul.
- Sisay, L. (2002). Phenotypic classification and description of indigenous sheep type in the Amhara National Regional State of Ethiopia. M.Sc. Thesis. Pietermaritzburg: University of Natal.
- Solomon, A. (2004). Bonga sheep: A strain of Horro sheep or a different breed? Ethiopian Journal of Animal Production, 4, 95–97.
- Solomon, A. (2007). In situ characterization of Gumuz sheep, under farmers management in north western lowland of Amhara region. MSc thesis. Dire Dawa: Alemaya University of Agriculture.
- Sowande, O. S., & Sobola, O. S. (2008). Body measurements of west African dwarf sheep as parameters for estimation of live weight. *Tropical Animal Health and Production*, 40, 433–439. https://doi.org/10.1007/ s11250-007-9116-z

Stayt, H. A. (1931). The Bavenda. Frank Cass and Company Limited.

- Stone, A. C. (2018). Finding the ephemeral: Herding strategies and socioeconomic organization in an urban west African context. *Quaternary International*, 471, 160–174. https://doi.org/10.1016/j.quaint.2017. 09.006
- Teichert, M. (1975). Osteometrische Untersuchungen zur Berechnung der Widerristhohe bei Schafen. In A. T. Clason (Ed.), Archaeological studies (pp. 51–69). Elsevier.

- Tibbo, M., Ayalew, W., Awgichew, K., Ermias, E., & Rege, J. E. O. (2004). On-station characterization of indigenous Menz and Horro sheep breeds in the central highlands of Ethiopia. FAO/UNEP Animal Genetic Resources Information, 35, 61–74. https://doi.org/10.1017/ S1014233900001814
- Tibbo, M., & Ginbar, T. (2004). Phenotypic characterization of the Bonga sheep in Kaffa zone: Field mission report. Indeterminate Location.
- Tyasi, T. L., Tyasi, Y. F., Tyasi, A. L., Lagu, S., & Ngambu, S. (2015). A study of relationship between body weight and morphological traits by using path analysis in south African indigenous sheep. *Journal of Biology*, *Agriculture and Healthcare*, 5(10), 1–4.
- van Rooyen, I. M., Fourie, P. J., & Schwalbach, L. M. J. (2012). Relationship between pelvic and linear body measurements in Dorper ewes. South African Journal of Animal Science, 42(5), 498–502. https://doi. org/10.4314/sajas.v42i5.11
- van Zyl, H. J. (1972). Die landbou en veeteelt by die Bakgatla van Mosêtlha. In J. F. Eloff & R. D. Coertze (Eds.), *Etnografiese studies in Suidelike Afrika* (pp. 68–95). J.L. van Schaik.
- Voigt, E. A. (1983). Mapungubwe: an Archaeozoological Interpretation of an Iron Age Community. In *Transvaal Museum Monograph* (Vol. 1). Transvaal Museum.
- von den Driesch, A. (1976). A guide to the measurement of animal bones from archaeological sites. Harvard University.
- von den Driesch, A., & Boessneck, J. (1974). Kritische anmerkungen zur widerristhohenberechnung aus langenmassen vor- und fruhgeschichtlicher tierknochen. Säugetierkundliche Mitteilungen, 22, 325–348.
- Welbourne, R. G. (1975). Tautswe Iron age site: Its yield of bones. Botswana Notes and Records, 7, 1–16.

SUPPORTING INFORMATION

Additional supporting information may be found in the online version of the article at the publisher's website.

How to cite this article: Badenhorst, S., & Magoma, M. (2022). Sheep (Ovis aries) of Venda speakers during the second millennium AD in South Africa. *International Journal of* Osteoarchaeology, 32(4), 944–950. <u>https://doi.org/10.1002/</u>

oa.3115