BMJ Open Translating new evidence into clinical practice: a quasi-experimental controlled before-after study evaluating the effect of a novel outreach mentoring approach on knowledge, attitudes and confidence of health workers providing HIV and infant feeding counselling in South Africa

Ameena Goga ⁽¹⁾,^{1,2,3} Tanya Doherty,^{1,4,5} Samuel Manda,^{6,7} Tshifhiwa Nkwenika,⁶ Lyn Haskins,⁸ Vaughn John,⁹ Ingunn M S Engebretsen ⁽¹⁾,¹⁰ Ute Feucht,^{2,11,12,13} Ali Dhansay,^{14,15} Nigel Rollins,¹⁶ Max Kroon,^{17,18} David Sanders,^{4,19} Shuaib Kauchali,²⁰ Thorkild Tylleskär,¹⁰ Christiane Horwood⁸

ABSTRACT

To cite: Goga A, Doherty T, Manda S, *et al.* Translating new evidence into clinical practice: a quasi-experimental controlled before–after study evaluating the effect of a novel outreach mentoring approach on knowledge, attitudes and confidence of health workers providing HIV and infant feeding counselling in South Africa. *BMJ Open* 2020;**10**:e034770. doi:10.1136/ bmjopen-2019-034770

Prepublication history and additional material for this paper are available online. To view these files, please visit the journal online (http://dx.doi. org/10.1136/bmjopen-2019-034770).

David Sanders

Received 18 October 2019 Revised 16 August 2020 Accepted 19 August 2020



© Author(s) (or their employer(s)) 2020. Re-use permitted under CC BY. Published by BMJ.

For numbered affiliations see end of article.

Correspondence to Dr Ameena Goga; Ameena.Goga@mrc.ac.za **Objectives** We report the effectiveness of a mentoring approach to improve health workers' (HWs') knowledge, attitudes and confidence with counselling on HIV and infant feeding.

Design Quasi-experimental controlled before–after study. **Setting** Randomly selected primary healthcare clinics (n=24 intervention, n=12 comparison); two districts, South Africa. **Participants** All HWs providing infant feeding counselling in selected facilities were invited.

Interventions Three 1–2 hours, on-site workshops over 3–6 weeks.

Primary outcome measures Knowledge (22 binary questions), attitude (21 questions-5-point Likert Scale) and confidence (19 guestions-3-point Likert Scale). Individual item responses were added within each of the attitude and confidence domains. The respective sums were taken to be the domain composite index and used as a dependent variable to evaluate intervention effect. Linear regression models were used to estimate the mean score difference between intervention and comparison groups postintervention, adjusting for the mean score difference between them at baseline. Analyses were adjusted for participant baseline characteristics and clustering at health facility level. Results In intervention and comparison sites, respectively: 289 and 131 baseline and 253 and 114 follow-up interviews were conducted (August-December 2017). At baseline there was no difference in mean number of correctly answered knowledge questions; this differed significantly at follow-up (15.2 in comparison; 17.2 in intervention sites (p<0.001)). At follow-up, the mean attitude and confidence scores towards breast feeding were better in intervention versus comparison sites (p<0.001 and p=0.05, respectively). Controlling for confounders, interactions between time and intervention group and preintervention values, the attitude score was

Strengths and limitations of this study

- Fieldwork was conducted in two geographically and historically different provinces, facilitating generalisability of results.
- The intervention was participatory, low-intensity, onsite and integrated into routine services.
- Several types of analyses were conducted which all yielded congruent results.
- However, limitations were that (1) We purposively selected districts for inclusion, (2) We could not control for health workers' (HWs') personal breastfeeding experience as we did not gather these data, (3) The follow-up evaluation was undertaken 3 months after the intervention—thus, we measured short-term benefits, (4) We did not measure the direct effect of improved HWs' knowledge, attitudes and confidence on HWs' counselling and mothers' infant feeding practices and (5) We did not co-design the intervention with women living with HIV. Co-designing the intervention with women living with HIV may have resulted in a different intervention and results, and needs to be undertaken in future work.
- The finding that knowledge scores among participants who attended three workshops were significantly better than knowledge scores among participants who attended less than three workshops, may simply reflect better motivation among attendees of more workshops, rather than the effect of the workshops themselves. We could not tease out these effects.

5.1 points significantly higher in intervention versus comparison groups.

Conclusion A participatory, low-intensity on-site mentoring approach to disseminating updated infant feeding guidelines improved HWs' knowledge, attitudes and confidence more than standard dissemination via a circular. Further research is required to evaluate the effectiveness, feasibility and sustainability of this approach at scale.

INTRODUCTION

The benefits of breast feeding in all settings, and particularly in low-income middle-income settings with high HIV prevalence, are undisputed.^{1 2} Policies and clinical practice guidelines on preventing vertical transmission (PVT) of HIV, also known as preventing mother to child transmission (PMTCT) of HIV and infant feeding, have undergone frequent evidence-based revisions. For example South African PMTCT policy and its accompanying infant feeding recommendations have been revised five times since 2001 (2008, 2010, 2013, 2015, 2019).^{3–7} Additionally, in 2011 a national infant feeding declaration withdrew free commercial infant formula as part of the PVT programme,⁸ and in 2017 the infant and young child feeding policy was updated to recommend that women living with HIV may continue breast feeding for up to 24 months or longer (similar to the general population) while being fully supported for antiretroviral therapy (ART) adherence. This followed a 2016 WHO update which also stated that mixed feeding is not a reason to stop breast feeding in the presence of antiretroviral (ARV) drugs.⁹ However, a key gap is that these policies have not been effectively communicated to all health workers (HWs)-a requirement of the mother-baby friendly initiative.^{10 11} HWs play a critical role in guiding infant feeding choices and sustaining infant feeding practices;¹¹⁻¹³ they wield power and authority¹²¹⁴ but their potentially positive influence on infant feeding is compromised by confusion over HIV and infant feeding, which has eroded their own confidence.^{11 13} Identifying and implementing optimal strategies to effectively disseminate updated guidelines have lagged behind. Multicomponent dissemination strategies, which aim to increase the reach, ability and motivation of HWs, are more effective than one strategy alone.¹⁵ However, in reality there are few published studies that inform guideline dissemination. Most of these are from high-income settings and may not be relevant to lowincome settings which have unique challenges.¹⁵

Research has demonstrated that improving HWs' capacity can significantly improve their skills, self-efficacy and confidence to counsel, support and promote breast feeding among women living with HIV.¹⁶¹⁷ Consequently, a key question was: What learning approach could best develop HW capacity and confidence to implement the updated HIV and infant feeding guideline, using a methodology that is sustainable and feasible to implement at scale? Pedagogical research highlights the advantage of participatory training compared with standard didactic teaching for improving HW skills.^{18 19} Thus, we sought to determine whether a participatory outreach mentorship approach to disseminate the updated HIV and infant feeding guidelines, using simple low-technology activities, improves HWs' knowledge of, attitudes towards and

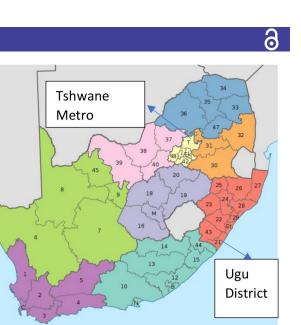


Figure 1 Study districts: Tshwane Metropolitan Municipality in Gauteng Province and Ugu District in KwaZulu-Natal Province of South Africa.

confidence with counselling on HIV and infant feeding. We chose to focus on HWs' knowledge, attitudes and confidence as HWs in South Africa consider themselves as advocates for babies.²⁰ Additionally, they are one of the key influential groups in the complex socioecology of infant feeding.^{12 13 21 22}

METHODS

Study design

A quasi-experimental before–after design with intervention and comparison sites was used. Two purposively selected districts (Ugu District and Tshwane Metro/ District) in South Africa in each of two geographically disparate provinces, KwaZulu-Natal (KZN) and Gauteng (figure 1), were included. Both provinces experienced a policy change in June 2017, when the 2013 South African Infant and Young Child Feeding Policy was amended to align with the 2016 WHO/UNICEF update on HIV and infant feeding.

Sampling

In Ugu District all four subdistricts were selected; within Tshwane District two of the seven service delivery regions were randomly selected.

Twelve intervention and six comparison primary healthcare (PHC) clinics were randomly sampled in Ugu District and Tshwane District (separately). Only clinics with above the median number of annual clinic visits for children under 5 years in the district were eligible for inclusion in the sampling frame. The comparison clinics served to capture any temporal changes in HW knowledge, confidence and attitudes due to other interventions or trainings; hence a smaller sample was required in comparison versus intervention sites as the latter required more precise estimates of the intervention effect. A two-stage process was used to recruit participants. First, research staff explained the study and participant inclusion and exclusion criteria to each facility manager during face-toface on-site introductory meetings. The facility manager compiled a list of all eligible HWs involved in the care of pregnant women and children, including nurses, midwives, visiting doctors, lay counsellors, dieticians, nutritionists, facility managers and community health workers (CHWs). In the second stage, research staff approached eligible HWs and invited them to participate in the research. We aimed to recruit a manageable size of 8–10 HWs per clinic for participation in the intervention, and in the evaluation. The same staff were approached for the baseline and follow-up evaluations.

Sample size

The sample size was determined based on 80% power and α 0.05 to measure a 15 percentage points difference in HW confidence in HIV and infant feeding counselling between the intervention and comparison clinics comparing baseline and follow-up. The expected effect was based on the researchers' experience and data from recent studies in South Africa with the baseline level of high confidence to counsel HIV-positive women on breastfeeding duration set at 45%.²³ It was assumed that the confidence score would remain unchanged in the comparison clinics, implying a two-sample test in the postintervention period. Clinic-level analyses were used for the sample size calculations, assuming a sampling ratio of 2:1 for the intervention clinics and a SD of 15% in the mean score between clinics. Based on these assumptions, and adjusting for clustering, the sample size was determined to be 24 intervention clinics and 12 comparison clinics.²⁴ Within the intervention and comparison clinics, all HWs (nurses, midwives, visiting doctors, lay counsellors, dieticians, nutritionists, facility managers and CHWs), involved in caring for pregnant women and children were invited to participate in the studywe anticipated a mean number of HWs per participating facility to be 8-10.

Description of the intervention

We designed a participatory intervention comprising on-site mentoring through three workshops in each clinic, involving 303 selected HWs who provide care for pregnant women, breastfeeding mothers and their infants. This mentoring approach had five distinct features: (1) On-site: learning occurred in context; (2) Open to all cadres of HWs; (3) Team-based, participants learnt together; (4) Content was led by self-identified gaps in knowledge; and (5) Activities were piloted and rooted in a theoretical framework. The intervention was delivered by the same trained facilitator (a nurse in Gauteng and nutritionist in KZN) in each intervention clinic. Each workshop lasted 1-2hours and three were conducted over a period of 3-6weeks; all had well-defined learning outcomes. The intervention has been described elsewhere.²⁵ In summary, our participatory intervention was guided by evidence that HWs' attitudes and practices are influenced by various factors, not just exposure to training and information.²⁶ We used Dee Fink's six-part taxonomy as a guiding theory. This proposes that significant learning only occurs by developing foundational knowledge, applying skills, integrating ideas, developing new feelings/interests and values, and learning how to learn (encouraging the spirit of enquiry) (figure 2).²⁷ Additionally, we applied the Theory of Planned Behaviour to the intervention design (figure 2).^{28 29} This states that an individual's intention to perform a behaviour is influenced by the person's attitudes towards performing the behaviour, their beliefs about whether people who are important to them will approve of the behaviour (subjective norms) and their beliefs about how likely they are to implement the behaviour successfully. According to this theory, if HWs are to provide infant feeding counselling and support in accordance with updated infant feeding guidelines to HIV-positive or HIV-negative mothers, they need to agree with the change, believe that their colleagues and other stakeholders will approve of the action, and believe in their ability to implement it successfully. The workshops were tailored to achieve these goals: workshop 1 covered knowledge gaps reported by participants, controversial statements and advantages of breastfeeding. Following workshop 1, a poster or cards with key messages were placed in a prominent place in the clinic. Workshop 2 comprised a progressive case study discussed

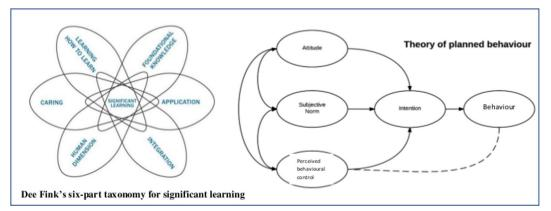


Figure 2 Theoretical frameworks which informed the development of the intervention.

in small groups. Workshop 3 involved one-to-one mentorship: each participant was observed providing infant feeding counselling or a case study was discussed if no mothers were available for counselling. The same facilitator conducted all three workshops at each clinic. In addition, a WhatsApp cellphone messaging group was established to support participants in intervention sites to facilitate sharing of concerns, tips for counselling and dealing with difficult situations. Key messages were posted on the group approximately weekly. Comparison and intervention subdistricts were exposed to routine supervision and training activities that took place at district level. The study team documented that the June 2017 circular issued by the National Department of Health, informing health facilities of the change in the infant and young child feeding policy, was disseminated to comparison clinics as an announcement via email and other electronic communication as well as during meetings or trainings. We documented that in Tshwane, 15 of the 18 clinics had received the circular; 11 via email and 3 at a meeting. In Ugu 9 of 17 clinics had received the circular; 8 received it via hand delivery and 1 via email.

Patient and public involvement

Patients and the public were not involved in the design of this study, as the main population of interest were HWs. The intervention and tool were piloted among a separate group of HWs to determine length, complexity of questions and level of understanding. These details are explained in our intervention paper.²⁵

Data collection

Data were collected between August and December 2017 by dedicated trained non-nurse data collectors who were independent of the intervention staff. As per study design, data collection staff were not part of any intervention activities and had never been exposed to the intervention. The primary outcome measure for the study was the confidence level of HWs to counsel on infant feeding, evaluated using a Likert Scale tool, developed after reviewing the WHO breastfeeding counselling course, and the WHO HIV and infant feeding counsel-ling course^{9 30-33} (see tool in online supplemental material). Secondary outcomes included HW knowledge and attitude about breastfeeding counselling. A baseline assessment among all participating HWs in intervention and comparison sites was undertaken prior to the start of the intervention (August 2017). HWs self-completed the assessment on study-provided electronic tablets at their workplaces. Questions covered basic demographic information, types of activities undertaken at work, knowledge, attitudes and confidence around counselling on infant feeding (see tool in online supplemental material). Approximately 12 weeks after the baseline assessment, a follow-up assessment using the same tool was conducted among the same group of HWs. HWs who were not in the clinic on the day of the follow-up assessments were included in a special catch-up assessment. Questionnaire

software had built in range and skip logic and data were transferred automatically to a database held at the University of KwaZulu-Natal.

Data analysis

There were three outcomes in the study: (a) 22 knowledge statements which were scored 1 if correctly answered and 0 if not; evaluation of answers were based on existing literature and guidelines (binary outcomes); (b) 21 attitude questions whose responses were measured on a 5-point Likert Scale—given as completely disagree (1); disagree (2); neutral (3); agree (4) and completely agree (5); positive attitudes received higher scores; and (c) 19 statements on confidence item questions which were also measured on a Likert Scale, scored as such: not at all confident (1), not confident (2), confident (3) and very confident (4). For both attitude and confidence domains, a participant outcome was measured by the sum of the responses to the respective items (we verified that there was not a missing response on the items). Thus, the ranges for the attitude and confidence scores were 21-105, and 19-75, respectively.

Participants' baseline and follow-up characteristics and outcomes between the intervention and control areas were compared using χ^2 tests for categorical variables and twosample t-tests for continuous measures, after confirming that data were normally distributed. To assess the effect of the proposed intervention, several analysis methods for comparing intervention effect in before (pre)-after (post) quasi-experimental designs were considered. These included using postmeasures and change from preintervention to postintervention as the response variables. These approaches that use change and postmeasurements as the outcome, adjusting for preintervention measurements are recommended, and often give similar results.³⁴ In this paper, we considered three methods for estimating and testing the intervention effect using the sum of individual attitude or confidence scores as an outcome variable in a linear regression. The first method used the postintervention measurements as the outcome variable but adjusted for the preintervention values; the second method analysed the change score as an outcome variable adjusting for pretreatment values. The third method analysed the vectors of premeasurements and postmeasurements as the outcome variable, and used time (coded 1 at follow-up and 0 at baseline) and treatment (coded 1: intervention group and 0: comparison group) as a covariates with an interaction term for time and treatment, in addition to an adjustment for pretreatment values). Using methods 1 and 2 the coefficient for the intervention estimated the differences in the postintervention means and differences in the mean change of sum scores mean between the groups, controlling for the preintervention measurement. Using the third method, the sum of coefficients of intervention and the interaction terms was taken as the mean difference between groups post-treatment, allowing for pretreatment mean differences between the groups. All analyses also controlled

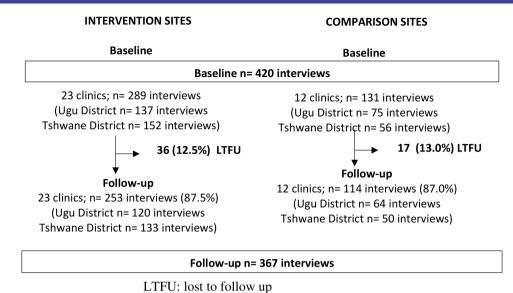


Figure 3 Study population at baseline and follow-up for intervention and comparison sites.

for baseline participant characteristics and prior training. Analyses adjusted for possible clustering effect at the site level, using a variance-correction method.²⁴ All the treatment effect comparison analyses were done on an intention-to-treat, rather than per-protocol, basis. Data can be obtained by emailing the corresponding author.

Ethics

Permission for undertaking the study was obtained from Tshwane and Ugu Districts. Informed consent was sought from all study participants and no personal identifying information was captured in the questionnaires, only a study identification number.

RESULTS

At baseline and follow-up, 23 intervention clinics (one large clinic was sampled twice with two rounds of data collection per time point) and 12 comparison clinics were visited; 289 and 131 HW interviews were conducted at baseline in intervention and comparison clinics, respectively (figure 3). Loss to follow-up between baseline and follow-up did not differ between intervention and comparison sites (17 (13.0%) in comparison sites vs 36 (12.5%) in intervention sites).

Tshwane and Ugu Districts did not differ in the main outcome measures at baseline (knowledge, attitude and confidence). Additionally, they were similar in all HW characteristics except three: Tshwane had significantly more participants with less than 2 years employment (14.4% vs 6.2%, p=0.007), more registered nurses (57% vs 26.2%, p=0.02) and fewer lay counsellors/CHWs (7.3% vs 50.0%, respectively, p=0.02). Given the lack of a statistically significant difference in the main outcome variables at baseline, data from the two sites were combined for the analysis.

All staff approached agreed to participate in the interviews. There were no statistically significant differences

between intervention and comparison sites at baseline, regarding district of origin, median age of respondent, gender, cadre of HW and working duration (table 1). The proportion of participants who had received previous training (through the routine health system) on specific topics was similar in intervention versus comparison sites, except for three topics which had better coverage in comparison sites (online supplemental figure 1). These were: ever trained on how to assess and support ART adherence for HIV-positive women (78.6% in intervention sites vs 89.2% in comparison sites, p=0.01); ever trained about managing breastfeeding problems (76.5% in intervention sites and 86.2% in comparison sites, p=0.02); and received any information or training about the revised infant feeding policy (55.1% in intervention sites vs 67.4% in comparison sites, p=0.02). At baseline, activities around breastfeeding counselling and management were similar between comparison and intervention sites in all respects except that comparison site participants reportedly spoke more frequently to HIV-positive pregnant women about feeding than intervention participants (67% vs 71.6% spoke more than 1-3 times per month, p=0.04, data not shown).

In intervention sites, workshops were attended by 84%–88% of participants interviewed at follow-up (table 2).

Effect of the intervention on HW knowledge

At baseline, knowledge about key infant feeding statements or facts was similar between intervention and comparison sites, except for knowledge about soft porridge (table 3). Although at baseline, more than 90% of intervention and comparison site participants knew that a baby under 4 months should not be given soft porridge if hungry, significantly more intervention site participants knew this recommendation (table 3). The percentage of participants at baseline correctly answering the more difficult Table 1

Intervention group (n=289) (N (%))Comparison group (n=131) (N (%))P valueDistrict0.06Tshwane152 (52.6)56 (42.8)Ugu137 (47.4)75 (57.3)Age categories0.1123-35 years56 (19.4)38 (29.7)36-41 years61 (21.2)25 (19.5)42-46 years53 (18.4)26 (20.3)47-54 years64 (22.2)18 (14.1)Over 54 years54 (18.8)21 (16.4)Gender0.066Female267 (92.7)118 (91.5)Male21 (7.3)11 (8.5)Cadre of health worker0.05Community-level worker84 (29.5)52 (40,0)Trained health professional*151 (53.0)64 (49.2)Fenrolled nurse50 (17.4)14 (10.8)Work experience in year/years0.20Less than 1 year4 (1.4)3 (2.3)1 to <2 years23 (8.0)12 (9.3)	intervention and comparison groups at baseline							
Tshwane152 (52.6)56 (42.8)Ugu137 (47.4)75 (57.3)Age categories 0.11 23-35 years56 (19.4)38 (29.7)36-41 years61 (21.2)25 (19.5)42-46 years53 (18.4)26 (20.3)47-54 years64 (22.2)18 (14.1)Over 54 years54 (18.8)21 (16.4)Gender 0.66 Female267 (92.7)118 (91.5)Male21 (7.3)11 (8.5)Cadre of health worker 0.05 Community-level84 (29.5)52 (40,0)workerTrained health151 (53.0)64 (49.2)professional*Enrolled nurse50 (17.4)14 (10.8)Work experience in year/years 0.20 Less than 1 year4 (1.4)3 (2.3)1 to <2 years23 (8.0)12 (9.3)	Characteristic	group (n=289)	group (n=131)	P value				
Ugu 137 (47.4) 75 (57.3) Age categories 0.11 23-35 years 56 (19.4) 38 (29.7) 36-41 years 61 (21.2) 25 (19.5) 42-46 years 53 (18.4) 26 (20.3) 47-54 years 64 (22.2) 18 (14.1) Over 54 years 54 (18.8) 21 (16.4) Gender 0.66 Female 267 (92.7) 118 (91.5) Male 21 (7.3) 11 (8.5) Cadre of health worker 0.05 Community-level 84 (29.5) 52 (40,0) worker 50 (17.4) 14 (10.8) Work experience in year/years 0.20 Less than 1 year 4 (1.4) 3 (2.3) 1 to <2 years	District			0.06				
Age categories 0.11 23-35 years 56 (19.4) 38 (29.7) 36-41 years 61 (21.2) 25 (19.5) 42-46 years 53 (18.4) 26 (20.3) 47-54 years 64 (22.2) 18 (14.1) Over 54 years 54 (18.8) 21 (16.4) Gender 0.66 Female 267 (92.7) 118 (91.5) Male 21 (7.3) 11 (8.5) Cadre of health worker 0.05 Community-level 84 (29.5) 52 (40,0) worker 50 (17.4) 14 (10.8) Work experience in year/years 0.20 Less than 1 year 4 (1.4) 3 (2.3) 1 to <2 years	Tshwane	152 (52.6)	56 (42.8)					
$\begin{array}{c ccccc} 23-35 \ years & 56 \ (19.4) & 38 \ (29.7) \\ 36-41 \ years & 61 \ (21.2) & 25 \ (19.5) \\ 42-46 \ years & 53 \ (18.4) & 26 \ (20.3) \\ 47-54 \ years & 64 \ (22.2) & 18 \ (14.1) \\ \hline Over 54 \ years & 54 \ (18.8) & 21 \ (16.4) \\ \hline \end{tabular}$	Ugu	137 (47.4)	75 (57.3)					
$\begin{array}{c cccc} 36-41 \ \text{years} & 61 \ (21.2) & 25 \ (19.5) \\ 42-46 \ \text{years} & 53 \ (18.4) & 26 \ (20.3) \\ 47-54 \ \text{years} & 64 \ (22.2) & 18 \ (14.1) \\ \hline \text{Over 54 years} & 54 \ (18.8) & 21 \ (16.4) \\ \hline \text{Gender} & & 0.66 \\ \hline \text{Female} & 267 \ (92.7) & 118 \ (91.5) \\ \hline \text{Male} & 21 \ (7.3) & 11 \ (8.5) \\ \hline \text{Cadre of health worker} & & 0.05 \\ \hline \text{Cadre of health worker} & & 0.05 \\ \hline \text{Community-level} & 84 \ (29.5) & 52 \ (40,0) \\ \text{worker} & & 151 \ (53.0) & 64 \ (49.2) \\ \text{professional}^* & & 50 \ (17.4) & 14 \ (10.8) \\ \hline \hline \text{Work experience in year/years} & & 0.20 \\ \hline \text{Less than 1 year} & 4 \ (1.4) & 3 \ (2.3) \\ 1 \ \text{to } <2 \ \text{years} & 23 \ (8.0) & 12 \ (9.3) \\ \hline \end{array}$	Age categories			0.11				
42-46 years 53 (18.4) 26 (20.3) $47-54$ years 64 (22.2) 18 (14.1)Over 54 years 54 (18.8) 21 (16.4)Gender 0.66 Female 267 (92.7) 118 (91.5)Male 21 (7.3) 11 (8.5)Cadre of health worker 0.05 Community-level 84 (29.5) 52 (40,0)worker 50 (17.4) 14 (10.8)Work experience in year/years 0.20 Less than 1 year 4 (1.4) 3 (2.3)1 to <2 years	23-35 years	56 (19.4)	38 (29.7)					
$\begin{array}{c ccccc} 47-54 \ years & 64 \ (22.2) & 18 \ (14.1) \\ \hline Over 54 \ years & 54 \ (18.8) & 21 \ (16.4) \\ \hline \\ \hline \\ Gender & & 0.66 \\ \hline \\ Female & 267 \ (92.7) & 118 \ (91.5) \\ \hline \\ Male & 21 \ (7.3) & 11 \ (8.5) \\ \hline \\ Cadre of health worker & & 0.05 \\ \hline \\ Cadre of health worker & & 0.05 \\ \hline \\ Community-level & 84 \ (29.5) & 52 \ (40,0) \\ worker & & \\ \hline \\ Trained health & 151 \ (53.0) & 64 \ (49.2) \\ professional^* & & \\ \hline \\ Enrolled nurse & 50 \ (17.4) & 14 \ (10.8) \\ \hline \\ \hline \\ Work experience in \ year/years & & 0.20 \\ \hline \\ Less than 1 \ year & 4 \ (1.4) & 3 \ (2.3) \\ 1 \ to <2 \ years & 23 \ (8.0) & 12 \ (9.3) \\ \hline \end{array}$	36-41 years	61 (21.2)	25 (19.5)					
Over 54 years 54 (18.8) 21 (16.4) Gender 0.66 Female 267 (92.7) 118 (91.5) Male 21 (7.3) 11 (8.5) Cadre of health worker 0.05 Community-level 84 (29.5) 52 (40,0) worker 55 (40,0) Trained health 151 (53.0) 64 (49.2) professional* 50 (17.4) 14 (10.8) Work experience in year/years 0.20 Less than 1 year 4 (1.4) 3 (2.3) 1 to <2 years	42-46 years	53 (18.4)	26 (20.3)					
Gender 0.66 Female 267 (92.7) 118 (91.5) Male 21 (7.3) 11 (8.5) Cadre of health worker 0.05 Community-level 84 (29.5) 52 (40,0) worker 52 (40,0) Trained health 151 (53.0) 64 (49.2) professional* 50 (17.4) 14 (10.8) Work experience in year/years 0.20 Less than 1 year 4 (1.4) 3 (2.3) 1 to <2 years	47-54 years	64 (22.2)	18 (14.1)					
Female 267 (92.7) 118 (91.5) Male 21 (7.3) 11 (8.5) Cadre of health worker 0.05 Community-level 84 (29.5) 52 (40,0) worker 52 (40,0) Trained health 151 (53.0) 64 (49.2) professional* 50 (17.4) 14 (10.8) Work experience in year/years 0.20 Less than 1 year 4 (1.4) 3 (2.3) 1 to <2 years	Over 54 years	54 (18.8)	21 (16.4)					
Male 21 (7.3) 11 (8.5) Cadre of health worker 0.05 Community-level 84 (29.5) 52 (40,0) worker 52 (40,0) Trained health 151 (53.0) 64 (49.2) professional* 50 (17.4) 14 (10.8) Work experience in year/years 0.20 Less than 1 year 4 (1.4) 3 (2.3) 1 to <2 years 23 (8.0) 12 (9.3)	Gender			0.66				
Cadre of health worker 0.05 Community-level 84 (29.5) 52 (40,0) worker 52 (40,0) Trained health 151 (53.0) 64 (49.2) professional* 50 (17.4) 14 (10.8) Work experience in year/years 0.20 Less than 1 year 4 (1.4) 3 (2.3) 1 to <2 years	Female	267 (92.7)	118 (91.5)					
Community-level 84 (29.5) 52 (40,0) worker 52 (40,0) Trained health 151 (53.0) 64 (49.2) professional* 50 (17.4) 14 (10.8) Work experience in year/years 0.20 Less than 1 year 4 (1.4) 3 (2.3) 1 to <2 years	Male	21 (7.3)	11 (8.5)					
worker Trained health 151 (53.0) 64 (49.2) professional* 50 (17.4) 14 (10.8) Work experience in year/years 0.20 Less than 1 year 4 (1.4) 3 (2.3) 1 to <2 years	Cadre of health worker			0.05				
professional* 50 (17.4) 14 (10.8) Work experience in year/years 0.20 Less than 1 year 4 (1.4) 3 (2.3) 1 to <2 years	3	84 (29.5)	52 (40,0)					
Work experience in year/years 0.20 Less than 1 year 4 (1.4) 3 (2.3) 1 to <2 years		151 (53.0)	64 (49.2)					
Less than 1 year 4 (1.4) 3 (2.3) 1 to <2 years	Enrolled nurse	50 (17.4)	14 (10.8)					
1 to <2 years 23 (8.0) 12 (9.3)	Work experience in year	ar/years		0.20				
	Less than 1 year	4 (1.4)	3 (2.3)					
	1 to <2 years	23 (8.0)	12 (9.3)					
2 to < 5 years 36 (12.5) 18 (14.0)	2 to < 5 years	36 (12.5)	18 (14.0)					
5 to <10 years 71 (24.7) 43 (33.3)	5 to <10 years	71 (24.7)	43 (33.3)					
10 years or more 154 (53.5) 53 (41.1)	10 years or more	154 (53.5)	53 (41.1)					

Characteristics of the participants in the

*Includes 68% nurses in the intervention arm and 58% nurses in the comparison arm. This group also includes operation managers, dieticians, doctors and nutritionists.

questions (on bottle sterilisation, storing expressed breast milk, feeding HIV-exposed infants) was low (table 3). At follow-up significantly more intervention site participants correctly answered knowledge questions, regarding the leading cause of death in children under 5 years, the risk of formula feeding, duration of breast feeding for HIV-negative mothers and women living with HIV, how to stop breast feeding, complementary feeding, storing expressed breast milk, feeding while at work, breast feeding and viral suppression, mixed feeding in women living with HIV, adherence to ART and breast feeding, breastfeeding difficulties in women living with HIV and managing women living with HIV who are breast feeding, than comparison site participants (table 3). The significant differences between intervention and comparison sites regarding soft porridge were not present at follow-up. Although improvements were seen in knowledge relating to the risks of mixed feeding for women living with HIV, most HWs still provided incorrect responses at follow-up. At baseline, the mean number of correctly answered knowledge questions was 15.0 (68%) in comparison sites versus 15.2 (69%) in intervention sites, p=0.89 (table 3). At follow-up the mean number was 15.2 (69%) in comparison sites and 17.2 (78.2%) in intervention sites, p<0.001 (table 3). For two questions measuring knowledge about the 2017 change in infant feeding guidelines, namely, 'Continued breastfeeding for 2 years is the recommended infant method in SA for ALL children, regardless of mother's HIV status' and 'In South Africa, HIV-infected women who are breastfeeding should be supported to adhere to antiretroviral treatment and should introduce complementary foods at 6 months and be supported to continue breastfeeding for at least 2years. (True)', there was a 36% improvement in knowledge in the intervention group at follow-up compared with a 13% increase in knowledge in the control group. For the second question there was a 15% increase in correct knowledge in the intervention group at follow-up while for the comparison group knowledge decreased from 89% to 81%. At follow-up, knowledge scores of participants who attended three workshops compared with knowledge scores of participants who attended less than three workshops was significantly better (p<0.001).

Effect of the intervention on attitudes

At baseline, intervention and comparison sites were similar in HW attitudes except for attitudes towards feeding a crying baby and expressing breast milk, which

Table 2 Attendance at workshops 1–3 measured at follow-up in intervention sites						
Number of staff attending each workshop	Attended workshop, n	Attended catch-up, n	Total attended	n/N (%)		
Group workshop 1	202	63	265/303 (87.5)			
Group workshop 2	223	34	257/303 (84.8)			
Workshop 3 (clinical mentoring)	216	40	256/303 (84.5)			
Number of workshops attended			Number	%		
No workshop			42	13.9		
One workshop			8	2.6		
Two workshops			6	2.0		
All three workshops			247	81.5		
Total			303	100		

Open access

	Number (%) with correct answers at baseline			Number (%) with correct answers at follow-up			
Knowledge statements	Intervention (n=289)	Comparison (n=131)	P value*	Intervention (n=250)	Comparison (n=112)	P value	
Knowledge relating to updates in the HIV and infant	feeding guide	lines					
Significant improvements between intervention and			v-up				
Continued breast feeding for 2 years is the recommended infant method in SA for <i>all</i> children, regardless of mother's HIV status (true)†	190 (65.7)	91 (70.0)	0.39	224 (89.6)	88 (78.6)	<0.01	
An HIV-positive mother who is virally suppressed on antiretroviral treatment should breast feed her child rather than not breast feed to improve the child's survival (true)†	237 (82.0)	108 (83.1)	0.79	236 (94.4)	96 (85.7)	<0.01	
A mother who has missed six tablets of fixed-dose combination antiretroviral therapy in 1 month is considered to be poorly adherent and should stop preast feeding immediately (false)†‡	181 (62.6)	89 (68.5)	0.25	201 (80.4)	72 (64.3)	<0.01	
n South Africa, HIV-infected women who are breast feeding should be supported to adhere to antiretroviral treatment and should introduce complementary foods at 6 months and be supported to continue breast feeding for at least 2 years (true)†	245 (84.8)	116 (89.2)	0.22	244 (97.6)	91 (81.3)	<0.01	
When an HIV-infected mother is ready to add complementary feeds she should stop breast feeding apidly over a 24-hour period (false)†	214 (74.1)	103 (79.2)	0.25	217 (86.8)	86 (76.8)	<0.05	
f a mother misses two doses of her antiretroviral herapy in 1 month, she should be classified as a reatment failure (false)†‡	185 (64.0)	82 (63.1)	0.85	191 (76.4)	73 (65.2)	<0.05	
Low levels of knowledge (<80%) at baseline in both	groups—no si	gnificant differ	ences betwo	een interventio	n and comparis	on groups	
at follow-up (concept that this relates to) f an HIV-exposed baby is receiving both breast milk and formula milk, the mother should choose either preast feeding or formula feeding if she is adherent to antiretroviral therapy (false)† (mixed feeding with formula and breast milk)	69 (23.9)	29 (22.3)	0.71	75 (30.0)	28 (25.0)	0.33	
A mother living with HIV and adherent to antiretroviral reatment cannot exclusively breast feed her 4-month- old infant because she is working. It is better for this mother to give formula during the day and breast feed at night rather than giving no breast milk at all (true)† mixed feeding with formula milk and breast milk)	22 (7.6)	14 (10.8)	0.29	40 (16.0)	14 (12.5)	0.38	
High levels of knowledge (≥80%) at baseline in both at follow-up	groups—no s	ignificant diffe	rences betw	een interventio	n and comparis	son groups	
n South Africa, HIV-infected women who are breast feeding should be supported to adhere to antiretroviral creatment and should be counselled and supported to exclusively breast feed their infants for the first 6 months of life while maintaining an undetectable viral oad (true)†	281 (97.2)	123 (94.6)	0.18	242 (96.8)	109 (97.3)	0.79	
Mothers living with HIV who are receiving antiretroviral reatment and are virally suppressed should be advised not to breast feed their infants (false)†	252 (87.2)	115 (88.5)	0.85	230 (92.0)	99 (88.4)	0.27	
General breast feeding							
Significant improvements between intervention and	l comparison g	groups at follow	v-up				
n South Africa, the leading cause of death among children under 5 years is pneumonia (true)	189 (65.4)	82 (63.1)	0.65	230 (92.0)	75 (67.0)	<0.01	
Giving any formula milk during the first 6 months of ife increases the risk of death from diarrhoea and/or oneumonia (true)	246 (85.1)	104 (80.0)	0.17	232 (92.8)	95 (84.8)	0.02	

BMJ Open: first published as 10.1136/bmjopen-2019-034770 on 27 October 2020. Downloaded from http://bmjopen.bmj.com/ on February 25, 2021 by guest. Protected by copyright.

Table 3

Continued

	Number (%) with correct answers at baseline			Number (%) with correct answers at follow-up				
Knowledge statements	Intervention (n=289)	Comparison (n=131)	P value*	Intervention (n=250)	Comparison (n=112)	P value*		
It is safe to give the baby expressed breast milk that has been kept outside the fridge for 8 hours (true)	106 (36.7)	43 (33.1)	0.48	120 (48.0)	38 (33.9)	<0.05		
A mother who is working and giving formula milk should mix the milk herself and leave for the carer to give during the day (false)‡	218 (75.4)	94 (72.3)	0.50	189 (75.6)	68 (60.7)	<0.01		
Low levels of knowledge (<80%) at baseline in both groups—no significant differences between intervention and comparison groups at follow-up								
When sterilising feeding bottles cover the bottles with water in a saucepan and place on the heat. As soon as the water boils remove from heat and do not leave the bottles in the water until completely cool (false)‡	64 (22.2)	27 (20.8)	0.75	53 (21.2)	25 (22.3)	0.81		
High levels of knowledge (≥80%) at baseline in both at follow-up	groups—no si	ignificant differe	ences betw	een interventio	n and comparis	on groups		
Exclusive breast feeding is the recommended infant feeding method for <i>all</i> infants aged 0–6 months in SA, regardless of mother's HIV status (true)	271 (93.8)	118 (90.8)	0.27	234 (93.6)	102 (91.1)	0.32		
A baby under 4 months should be given soft porridge once he/she seems hungry (false)‡	284 (98.3)	124 (95.4)	0.09	247 (98.8)	108 (96.4)	0.13		
Giving a baby expressed breast milk is not as good as breast feeding (false)‡	234 (81.0)	106 (81.5)	0.89	218 (87.2)	96 (85.7)	0.70		
There are long-term health benefits of breast feeding for mother and child that last beyond the breastfeeding period (true)	264 (91.4)	116 (89.2)	0.49	232 (92.8)	100 (89.3)	0.26		
Breast feeding and HIV								
Significant improvements between intervention and	d comparison g	roups at follow	-up					
An HIV-positive mother who has cracked nipples should continue to breast feed unless they are bleeding (true)	143 (49.5)	64 (49.2)	0.96	187 (74.8)	59 (52.7)	<0.01		
If a baby has a positive PCR (HIV test) at birth the mother should stop breast feeding if this is affordable and feasible in her situation (false)‡	224 (81.0)	100 (76.9)	0.90	214 (85.6)	82 (73.2)	<0.01		
High levels of knowledge (<80%) at baseline in both at follow-up	groups—no si	ignificant differe	ences betw	een interventio	n and compariso	on groups		
An HIV-exposed baby who is exclusively breast feeding should be given some water when the weather is very hot (false)‡	270 (93.4)	122 (93.9)	0.87	239 (95.6)	105 (93.8)	0.45		
Mean Knowledge Score (SD) out of 22	<u>15.2</u> (<u>2.6</u>)	<u>15.0</u> (<u>3.1</u>)	<u>0.61*</u>	<u>17.2</u> (<u>2.1</u>)	<u>15.2</u> (2.8)	<u><0.01</u>		

The tables displays numbers with correct knowledge.

*Independent t-test comparing intervention and comparison sites at the relevant time point.

These questions measure the change in knowledge relating to the South African Department of Health June 2017 circular and the WHO 2016

updated HIV and infant feeding guidelines.

‡The statement is false; thus, the scales were inverted during data analysis.

were significantly better in intervention sites (online supplemental table 1). At follow-up, attitudes to breast feeding and HIV were significantly better in the intervention group for 13 of the 21 questions and the mean attitude score towards breast feeding was significantly better in intervention sites (p<0.001) (online supplemental table 1). At follow-up, HWs in the intervention group were significantly less confused about what to tell women living with HIV about infant feeding . Methods 1 and 2 yielded the same results, except for the effect of baseline attitude score. Thus, in table 4 below, we only show results

for Methods 1 and 3. Controlling for other variables, postintervention attitude was significantly better in intervention, compared with comparison, sites (table 4). Using Method 1, attitude at follow-up was 5.4 points higher in the intervention group than in the comparison group; Method 3 analysis showed a significant 5.1-point higher score in the intervention compared with the comparison group. Using Method 1, being an enrolled nurse, and being in the youngest (36–41 years) or oldest (>54 years) age group was associated with a significantly lower attitude

 Table 4
 Adjusted effect of the intervention on health worker attitude score using different methods (effect estimate and 95% CI)

	Method 1		Method 3	
Variable	Effect estimate	95% CI	Effect estimate	95% CI
Attitude score at baseline	0.5	0.3 to 0.7 [*]	N/A	N/A
Intervention	5.4	3.9 to 6.9 [*]	5.1	2.1 to 8.1 [*]
Follow-up period	N/A	N/A	1.8	0.2 to 3.4 [*]
Professional role versus community level				
Trained health professional	1.6	-0.05 to 3.2	4.8	2.8 to 6.7^{*}
Enrolled nurse	-2.4	–5.0 to –0.2 [*]	0.9	-1.4 to 3.2
Ugu District versus Tshwane District	-0.83	-2.2 to 0.5	-1.4	-3.1 to 0.2
Age category versus 23–35 years				
36–41 years	-2.8	–5.4 to –0.2 [*]	-1.8	-4.1 to 0.6
42–46 years	-0.9	–3.3 to 1.5	-0.2	-2.5 to 2.2
47–54 years	0.5	-2.0 to 2.9	-1.2	-3.1 to 0.8
Over 54 years	-3.3	–5.7 to –1.0 [*]	-2.2	-4.8 to 0.3
Work experience <5 years vs ≥ 5 years	-0.3	–2.5 to 1.9	-1.3	-3.4 to 0.8
Received training or information at work about the revised policy	0.5	-1.4 to 2.3	1.7	0.1 to 3.24
Received any training about managing common breastfeeding problems?	0.3	-2.5 to 3.0	3.2	0.9 to 5.5
Ever received any training about how to assess and support antiretroviral therapy adherence for HIV-positive women?	-0.1	-2.2 to 2.0	1.6	–0.5 to 3.8

All analyses are adjusted for clustering.

*p<0.05.

N/A, not applicable.

score. Using Method 3, trained health professionals had a significantly higher attitude score at follow-up (p<0.05).

Effect of the intervention on confidence

At baseline there was no difference in the percentage of participants in the intervention and control sites who were confident or very confident in counselling mothers on HIV/infant feeding (online supplemental table 2). However, at follow-up HWs from intervention sites were significantly more confident in counselling women living with HIV about HIV and infant feeding, returning to school/work, continuing breast feeding for 2 years, assessing ART adherence in women living with HIV, and advising women living with HIV about breast feeding with cracked nipples (online supplemental table 2). Confidence had not shifted about how to stop breast feeding, identifying when a mother is not ART-adherent and managing poor adherence, advising on formula feeding and counselling that a shorter breastfeeding duration is better than no breast feeding. The mean confidence score at follow-up was significantly higher in the intervention compared with the comparison sites at follow-up (p=0.05)(online supplemental table 2). Methods 1 and 2 yielded the same results, except for the effect of baseline confidence score. Thus, in table 5 below, we only show results for Methods 1 and 3. Controlling for other variables, postintervention confidence was significantly better in

intervention, compared with comparison, sites; however this was only statistically significant under Method 1. Our analysis demonstrated that, controlling for other factors, being a trained health professional significantly increased confidence score by 3.1 (Method 1) or 3.7 (Method 3). Additionally, Method 3 demonstrated that, controlling for other factors, working for less than 5 years significantly reduced the confidence score.

Dose-response analysis

We also conducted a dose-response analysis to assess whether or not the mentored HWs responded differently according to the number of workshops attended (0, 1 or 2, and 3). Even though postintervention attitude and confidence scores as well as their increases were higher in the higher workshop attendance participants, there was no statistically significant dose-response effect (p value>0.05, data not shown)

DISCUSSION

We demonstrate that a participatory, side-by-side, teambased mentoring approach to disseminating updated HIV and infant feeding guidelines was associated with an improvement in HWs' attitudes. when controlling for other factors. There was also a significant improvement in mean knowledge score between intervention and control
 Table 5
 Adjusted effect of the intervention on health worker confidence scores, using different multivariable analysis methods (effect estimate and 95% CI)

	Method 1		Method 3	
Variable	Effect estimate	95% CI	Effect estimate	95% CI
Confidence Score at baseline	0.4	0.3 to 0.6 [*]	N/A	N/A
Intervention	2.4	0.3 to 4.5 [*]	1.5	-2.2 to 5.1
Follow-up time	N/A	N/A	0.5	-1.5 to 2.5
Cadre of heath professional versus community level				
Trained health professional	3.1	0.3 to 5.9 [*]	3.7	1.5 to 5.9 [*]
Enrolled nurse	-0.8	-4.3 to 2.7	-0.7	-3.1 to 1.6
Ugu District versus Tshwane District	0.00	-2.1 to 2.1	-1.	-3.2 to 1.2
Age category versus 23–35 years				
36–41 years	-1.0	-3.7 to 1.6	-0.1	-2.7 to 2.5
42–46 years	0.3	-2.9 to 3.4	0.4	-1.2 to 2.9
47–54 years	1.4	–0.7 to 3.5	-1.3	-3.4 to 0.8
Over 54 years	-2.5	-5.7 to 0.7	-0.9	-4.0 to 2.2
Work experience <5 years vs ≥5 years	-0.5	-3.4 to 2.4	-1.9	–3.7 to –0.2 [*]
Received training or information at work about the revised policy	0.05	–1.5 to 1.6	1.7	–0.3 to 3.6
Received any training about managing common breastfeeding problems?	-0.6	-3.2 to 2.1	1.8	-0.5 to 4.1
Ever received any training about how to assess and support antiretroviral therapy adherence for HIV-positive women?	0.8	-2.1 to 3.7	5.7	3.5 to 7.9

All analyses are adjusted for clustering. *p<0.005.

sites at follow-up. However, we were not successful in shifting knowledge and attitudes about mixed feeding (breast milk and formula milk) and HWs at the end of the study were not confident in advising that a shorter duration of breast feeding is better than no breast feeding at all. This demonstrates the success of at least 15 years of frequent publicity about the dangers of mixed feeding in the context of HIV and no ART, exacerbated by the fact that the two seminal papers on feeding practices and HIV were led by South African researchers.^{35 36} Concerted communication efforts are needed to highlight the acceptability of mixed feeding in the context of ART and maternal viral load suppression to facilitate a shift in knowledge about mixed feeding. Although some individual attitude and confidence items did not change, or only changed marginally, the overall analyses demonstrated an improvement in follow-up attitude and confidence scores. However, confidence in the intervention group was still low and HWs performed poorly on some of the more difficult confidence questions such as confidence with counselling when a mother is not ART-adherent, managing high viral loads during breast feeding, explaining HIV transmission risks to a mother with a high viral load, assisting women living with HIV to safely formula feed and advising that some breast feeding is better than no breast feeding. The complexity of changing HWs' attitudes and confidence towards breast feeding has been documented repeatedly in many African

settings including South Africa.^{11 25 37–39} We hypothesise that poor performance on some of the individual items or on the overall confidence score may be attributed to the short duration of the intervention. An alternative hypothesis is that HWs' low confidence around topics like non-adherence and high viral load reflect more complex dynamics that are not easily addressed through counselling/mentoring interventions.³⁹ In fact a study from South Africa demonstrated how HWs' personal beliefs affect their ability to provide supportive counselling.¹¹

There is evidence that in-service training, supervision and follow-up improves the knowledge, skills and practices of HWs managing childhood undernutrition, and can improve HW job satisfaction and motivation, but no data exist on how to improve HW knowledge, skills and confidence in the tricky area of HIV and infant feeding.^{40–42} For training/supervision interventions, implementation challenges include inadequately trained supervisors or shortages of supervisors, inappropriate job aids for follow-up, and poor alignment between community views/practice and health programmes.43 Our approach attempted to circumvent these challenges by using a low technology mentorship model for skills development at clinic level. At the outset of the intervention we acknowledged that HWs were members of their community: we discussed their fears and beliefs, and then introduced facts and evidence to extend their knowledge, change their attitudes, and increase their confidence

N/A, not applicable.

to implement updated guidelines on HIV and infant feeding. Thus, we aimed to change inherent, deep-seated beliefs and attitudes that are sustained in the absence of outside supervision.

We used a side-by-side mentorship approach, as reviewed by Schwerdtle et al, to conduct team-based mentoring to empower HWs.44 A team-based approach allowed collaborative learning between different cadres of HWs, facilitating any future change in practice. In accordance with Dee Fink's theory, a participatory mentorship approach allows participants to develop foundational knowledge, apply skills, integrate ideas, develop new feelings/interests and values, and learn how to learn.²⁶ Our experience suggests that such an approach allowed discussion of participants' attitudes towards performing the behaviour, beliefs about whether critical, important people will approve of the behaviour (subjective norms), and about their likelihood of successfully implementing the behaviour.^{28 29} Our findings corroborate a scoping review which demonstrated that mentorship improves certain quality of care outcomes;⁴⁴ in our study it improved knowledge, attitudes and confidence. However, only four studies were included in this scoping review, and the nature of the mentorship varied from videoconferencing to monthly, 6-weekly or annual visits interspersed with other contact forums, conducted over 1 day to an entire week. A list of desirable features of mentorship interventions include at least one dedicated mentor per facility, ensuring an adequate mentor:mentee ratio so that all staff can be supported, forming meaningful relationships between mentors and mentees, ensuring cultural congruency between mentee and mentor, and using mentors for protocol-driven programmes such as Integrated Management of Childhood Illness Strategy (IMCI) or HIV.⁴⁴ Our intervention related to HIV and infant feeding guidelines, was low cost and low technology (one mentor working with pen, flip chart and paper in the health facility), and was implemented by a dedicated mentor from the same cultural background as the mentees. She provided onsite support during the workshops, which lasted approximately 1 hour, and additional support through a WhatsApp messaging group.

There is an ongoing heath worker crisis in resourcelimited settings, including maldistribution of staff, an imbalance in skills mix, increasingly complicated health programmes and complicated sociocultural-politicaleconomic environments. Against this background, questions arise about the feasibility of an on-site mentorship approach to guideline dissemination among HWs, and an on-site peer-peer mentorship approach between women living with HIV to supporting mothers with infant feeding. In this study we chose to focus specifically on an on-site mentorship approach to guideline dissemination among HWs. We argue that strengthening investment in on-site mentorship rather than off-site training, may be a costsaving approach. In our setting, all clinics receive regular visits from district PHC supervisors, but these mostly focus on administration and clinic management matters. These

supervisors, as well as existing district PHC trainers, could be capacitated to provide clinical mentoring for HWs in the clinics they oversee. Our model of team-based learning and mentoring can be used for on-site mentoring, and avoids accommodation and travel costs, and absence from work that off-site training requires.

Our study had several limitations: We purposively selected districts for inclusion. We could not control for previous breastfeeding experiences of HWs as we did not gather these data. The study tools were piloted before finalisation, but no factor analyses or validation exercises were conducted. The follow-up evaluation was conducted 3 months after the intervention; thus, we were only able to measure short-term benefits. Additionally, we did not co-design the intervention with women living with HIV, did not measure the effect of improved knowledge, attitudes and confidence on HWs' counselling practices and on mothers' infant feeding practices, and could not tease out whether the relationship between number of workshops and outcomes was due to staff motivation (more motivated staff attended more workshops) or the workshops themselves. Co-designing the intervention with mothers living with HIV may have resulted in a different intervention and results; this needs to be considered in future work. Our study's strengths are that the design was quasi-experimental, measuring knowledge, and attitudes and confidence. Additionally, results are robust as three different analytical methods yielded congruent results.

Conclusion

We demonstrated improved knowledge, attitudes and confidence of HWs following a participatory mentorship approach to HIV and infant feeding guideline dissemination compared with a standard approach. More research is needed to better understand how to change HWs' counselling practices, and whether this changes mothers' feeding practices.

Author affiliations

¹Health Systems Research Unit, South African Medical Research Council, Tygerberg, South Africa

²Department of Paediatrics, University of Pretoria, Pretoria, South Africa ³HIV Prevention Research Unit, South African Medical Research Council, Tygerberg, South Africa

⁴School of Public Health, University of the Western Cape, Cape Town, South Africa
⁵School of Public Health, University of the Witwatersrand, Johannesburg, South Africa

⁶Biostatistics Unit, South African Medical Research Council, Tygerberg, South Africa ⁷Department of Statistics, University of Pretoria, Pretoria, South Africa

⁸Centre for Rural Health, University of KwaZulu-Natal, Durban, South Africa
⁹School of Education, University of KwaZulu Natal, Pietermaritzburg, South Africa

¹⁰Centre for International Health, University of Bergen, Bergen, Norway
¹¹Gauteng Department of Health, Tshwane District Health Services, Pretoria, South

Africa

¹²Research Centre for Maternal, Fetal, Newborn and Child Health Care Strategies, University of Pretoria, Pretoria, South Africa

¹³Maternal and Infant Health Care Strategies Research Unit, South African Medical Research Council, Tygerberg, South Africa

¹⁴Division of Human Nutrition and Department of Paediatrics and Child Health, Stellenbosch University, Cape Town, South Africa

¹⁵Burden of Disease Research Unit, South African Medical Research Council, Tygerberg, Switzerland ¹⁶Department of Maternal, Newborn, Child and Adolescent Health, World Health Organization, Geneva, Switzerland

¹⁷Department of Neonatology, Faculty of Health Sciences, University of Cape Town, Cape Town, South Africa

¹⁸Mowbray Maternity Hospital, Cape Town, South Africa

¹⁹Department of Paediatrics and Child Health, University of Cape Town, Cape Town, South Africa

²⁰National Department of Health, Pretoria, South Africa

Twitter Ingunn M S Engebretsen @ingunnengebret1

Contributors AG: Study conceptualisation and tool development, protocol writing including intervention development, oversight of sampling and field work, writing of the first draft of this manuscript, receiving and incorporating coauthor comments, finalisation of the paper. TD: Study conceptualisation and tool development, protocol writing including intervention development, set up the sample frame and sampling, contributed to the manuscript, reviewed and approved the final version of the manuscript. SM: Led the statistical components of the protocol; provided overall oversight on the statistical analysis, contributed to the manuscript, reviewed and approved the final version of the manuscript. TN: Performed the work on the statistical components of the protocol, under SM's guidance; provided data analysis under SM's guidance, contributed to the manuscript, reviewed and approved the final version of the manuscript. LH: Contributed to study conceptualisation and tool development, protocol writing including intervention development; was overall Project Manager; established, managed and cleaned the database; contributed to the manuscript, reviewed and approved the final version of the manuscript, VMJ; Provided guidance on intervention development. Contributed to the manuscript, reviewed and approved the final version of the manuscript. IMSE: Contributed to study conceptualisation and tool development, protocol writing including intervention development; contributed to the manuscript, reviewed and approved the final version of the manuscript. UF: Contributed to study conceptualisation, assisted with district-level buy-in in Tshwane District, provided information on routine dissemination of updated infant feeding guidelines; contributed to the manuscript, reviewed and approved the final version of the manuscript. AD: Contributed to study conceptualisation and tool development; contributed to the manuscript, reviewed and approved the final version of the manuscript. NR: Contributed to study conceptualisation: contributed to the manuscript. reviewed and approved the final version of the manuscript. MK: Contributed to study conceptualisation and tool development; contributed to the manuscript, reviewed and approved the final version of the manuscript. DS: Contributed to study conceptualisation and tool development; contributed to the manuscript, reviewed and approved the final version of the manuscript. SK: Contributed to study conceptualisation, assisted with national-level buy-in, provided information on - routine dissemination of updated infant feeding guidelines; contributed to the manuscript, reviewed and approved the final version of the manuscript. TT: Contributed to study conceptualisation and tool development; contributed to the manuscript, reviewed and approved the final version of the manuscript, CH: Study conceptualisation, protocol writing including intervention development, high-level oversight of study implementation, contributed to the manuscript, reviewed and approved the final version of the manuscript.

Funding This study was funded by the WHO (Ref: 2017/712509-0). TD receives a from the National Research Foundation, South Africa. AG's and TD's time was funded by the South African Medical Research Council. The publication of paper was funded by the South African Medical Research Council.

Map disclaimer The depiction of boundaries on this map does not imply the expression of any opinion whatsoever on the part of *BMJ* (or any member of its group) concerning the legal status of any country, territory, jurisdiction or area or of its authorities. This map is provided without any warranty of any kind, either express or implied.

Competing interests None declared.

Patient consent for publication Not required.

Ethics approval Ethics approval was obtained from the South African Medical Research Council (EC028-9/2016), the University of KwaZulu-Natal (RECIP348/17) and the WHO Ethics Review Committee (ERC0002833).

Provenance and peer review Not commissioned; externally peer reviewed.

Data availability statement Data can be obtained by emailing the corresponding author, and upon reasonable request.

Open access This is an open access article distributed in accordance with the Creative Commons Attribution 4.0 Unported (CC BY 4.0) license, which permits

others to copy, redistribute, remix, transform and build upon this work for any purpose, provided the original work is properly cited, a link to the licence is given, and indication of whether changes were made. See: https://creativecommons.org/licenses/by/4.0/.

ORCID iDs

Ameena Goga http://orcid.org/0000-0002-2394-6486 Ingunn M S Engebretsen http://orcid.org/0000-0001-5852-3611

REFERENCES

- Victora CG, Bahl R, Barros AJD, et al. Breastfeeding in the 21st century: epidemiology, mechanisms, and lifelong effect. Lancet 2016;387:475–90.
- 2 Black RE, Allen LH, Bhutta ZA, *et al*. Maternal and child undernutrition: global and regional exposures and health consequences. *Lancet* 2008;371:243–60.
- 3 National Department of Health. Policy and guidelines for the implementation of the PMTCT programme, 2008. Available: http:// www.info.gov.za/view/DownloadFileAction?id=77877 [Accessed 11 Jun 2020].
- 4 National Department of Health. The South African antiretroviral treatment guidelines 2013: PMTCT guidelines, 2013. Available: https://sahivsoc.org/Files/2013%20ART%20Treatment% 20Guidelines%20Final%2025%20March%202013%20corrected.pdf [Accessed 11 Jun 2020].
- 5 National Department of Health. National conslidated guidelines for the prevention of mother to child transmission of HIV (PMTCT) and the management of HIV in children, adolescents and adults, 2015. Available: https://www.health-e.org.za/2015/07/02/guidelinesnational-consolidated-guidelines-for-pmtct-and-the-management-ofhiv-in-children-adolescents-and-adults/ [Accessed 11 Jun 2020].
- 6 National Department of Health. Guideline for the prevention of mother to child transmission of communicable infections, 2019. Available: https://www.knowledgehub.org.za/system/files/ elibdownloads/2019-10/PMTCT%20Guideline%2028%20October% 20signed.pdf [Accessed 11 Jun 2020].
- 7 National Department of Health and SANAC. Clinical guidelines: PMTCT (prevention of mother-to-child transmission), 2010. Available: https://www.fidssa.co.za/Content/Documents/PMTCT_Guidelines. pdf [Accessed 11 Jun 2020].
- 8 National Department of Health Breastfeeding Summit. The Tshwane Declaration of support for breastfeeding in South Africa. S Afr J Clin Nutr 2011;24:214–6.
- 9 World Health Organisation,, UNICEF. 2016 guideline update on HIV and infant feeding, 2016. Available: https://www.who.int/nutrition/ publications/hivaids/guideline_hiv_infantfeeding_2016/en [Accessed 11 Jun 2020].
- 10 Martin-Wiesner P. A policy-friendly environment for breastfeeding A review of South Africa's progress in systematising its international and national responsibilities to protect, promote and support breastfeeding, 2018. Available: https://www.wits.ac.za/media/ wits-university/research/coe-human/documents/Breastfeeding% 20policy%20review.pdf [Accessed 11 Jun 2020].
- 11 Nieuwoudt S, Manderson L. Frontline health workers and exclusive breastfeeding guidelines in an HIV endemic South African community: a qualitative exploration of policy translation. *Int Breastfeed J* 2018;13:20.
- 12 Doherty T, Chopra M, Nkonki L, *et al*. Effect of the HIV epidemic on infant feeding in South Africa: "When they see me coming with the tins they laugh at me". *Bull World Health Organ* 2006;84:90–6.
- 13 Doherty T, Horwood C, Haskins L, et al. Breastfeeding advice for reality: women's perspectives on primary care support in South Africa. *Matern Child Nutr* 2020;16:e12877.
- 14 Seidel G, Sewpaul V, Dano B. Experiences of breastfeeding and vulnerability among a group of HIV-positive women in Durban, South Africa. *Health Policy Plan* 2000;15:24–33.
- 15 McCormack L, Sheridan S, Lewis M, et al. Communication and dissemination strategies to facilitate the use of health-related evidence. secondary communication and dissemination strategies to facilitate the use of health-related evidence, 2013. Available: https://www.ncbi.nlm.nih.gov/books/NBK179104/pdf/Bookshelf_ NBK179104.pdf
- 16 Handu D, Acosta A, Academy of Nutrition and Dietetics. Effectiveness of interventions to promote exclusive breastfeeding in women living with HIV that are on antiretroviral therapy living in areas that promote exclusive breastfeeding due to limited resources for safe replacement feeding, 2016. Available: https://www.who.int/ maternal_child_adolescent/documents/hiv-infant-feeding-2016-ax2-

breastfeeding-promotion_systematic-review.pdf?ua=1 [Accessed 10 Jun 2020].

- 17 World Health Organization, United Nations Children's Fund. Guideline: updates on HIV and infant feeding: the duration of breastfeeding, and support from health services to improve feeding practices among mothers living with HIV, 2016. Available: http:// apps.who.int/iris/bitstream/handle/10665/246260/9789241549707eng.pdf;sequence=1 [Accessed 9 Jun 2020].
- 18 Barker M, Baird J, Lawrence W, et al. The Southampton initiative for health: a complex intervention to improve the diets and increase the physical activity levels of women from disadvantaged communities. J Health Psychol 2011;16:178–91.
- 19 Baird J, Jarman M, Lawrence W, et al. The effect of a behaviour change intervention on the diets and physical activity levels of women attending sure start children's centres: results from a complex public health intervention. *BMJ Open* 2014;4:e005290.
- 20 Heerink F, Krumeich A, Feron F, et al. 'We are the advocates for the babies' understanding interactions between patients and health care providers during the prevention of mother-to-child transmission of HIV in South Africa: a qualitative study. *Glob Health Action* 2019;12:1630100.
- 21 Hector D, Webb K, King L. Factors affecting breastfeeding practices. applying a conceptual framework. New South Wales public health Bulletin, 2005. Available: https://www.researchgate. net/profile/Lesley_King2/publication/7654972_Factors_affecting_ breastfeeding_practices_Applying_a_conceptual_framework/links/ 004635254b6bd3b8d7000000/Factors-affecting-breastfeedingpractices-Applying-a-conceptual-framework.pdf?origin=publication_ detail
- 22 Nieuwoudt SJ, Ngandu CB, Manderson L, *et al.* Exclusive breastfeeding policy, practice and influences in South Africa, 1980 to 2018: a mixed-methods systematic review. *PLoS One* 2019;14:e0224029.
- 23 Janse van Rensburg L, Nel R, Walsh CM. Knowledge, opinions and practices of healthcare workers related to infant feeding in the context of HIV. *Health SA Gesondheid* 2016;21:129–36.
- 24 Eldridge SM, Ashby D, Kerry S. Sample size for cluster randomized trials: effect of coefficient of variation of cluster size and analysis method. *Int J Epidemiol* 2006;35:1292–300.
- 25 Horwood C, Haskins L, Goga A, et al. An educational intervention to update health workers about HIV and infant feeding. *Matern Child Nutr* 2020;16:e12922.
- 26 Pariyo GW, Gouws E, Bryce J, et al. Improving facility-based care for sick children in Uganda: training is not enough. *Health Policy Plan* 2005;20 Suppl 1:i58–68.
- 27 Dee Fink L. A self-directed guide to designing courses for significant learning. secondary a self-directed guide to designing courses for significant learning, 2003. Available: https://www. deefinkandassociates.com/GuidetoCourseDesignAug05.pdf
- 28 Ajzen I. The theory of planned behavior. Organ Behav Hum Decis Process 1991;50:179–211.
- 29 Ajzen I, Control PB. Self-Efficacy, locus of control, and the theory of planned Behavior1. *J Appl Soc Psychol* 2002;32:665–83.

- 30 World Health Organization,, UNICEF. Breastfeeding counselling: a training course, 1993. Available: https://www.who.int/maternal_child_ adolescent/documents/who_cdr_93_3/en/ [Accessed 10 Jun 2020].
- 31 World Healh Organization, UNICEF. Hiv and infant feeding counselling: a training course, 2000. Available: https://apps.who. int/iris/bitstream/handle/10665/66194/WHO_FCH_CAH_00.4.pdf; sequence=5 [Accessed 11 Jun 2020].
- 32 Doherty T, Sanders D, Goga A, et al. Implications of the new who guidelines on HIV and infant feeding for child survival in South Africa. Bull World Health Organ 2011;89:62–7.
- 33 Goga AE, Doherty T, Jackson DJ, et al. Infant feeding practices at routine PMTCT sites, South Africa: results of a prospective observational study amongst HIV exposed and unexposed infants birth to 9 months. Int Breastfeed J 2012;7:4.
- 34 O'Connell NS, Dai L, Jiang Y, et al. Methods for analysis of pre-post data in clinical research: a comparison of five common methods. J Biom Biostat 2017;8:1-8.
- 35 Coovadia HM, Rollins NC, Bland RM, et al. Mother-To-Child transmission of HIV-1 infection during exclusive breastfeeding in the first 6 months of life: an intervention cohort study. *Lancet* 2007;369:1107–16.
- 36 Coutsoudis A, Pillay K, Kuhn L, et al. Method of feeding and transmission of HIV-1 from mothers to children by 15 months of age: prospective cohort study from Durban, South Africa. AIDS 2001;15:379–87.
- 37 Desclaux A, Alfieri C. Counseling and choosing between infantfeeding options: overall limits and local interpretations by health care providers and women living with HIV in resource-poor countries (Burkina Faso, Cambodia, Cameroon). Soc Sci Med 2009;69:821–9.
- 38 Tuthill EL, Chan J, Butler LM. Challenges faced by health-care providers offering infant-feeding counseling to HIV-positive women in sub-Saharan Africa: a review of current research. *AIDS Care* 2015;27:17–24.
- 39 Buskens I, Jaffe A. Demotivating infant feeding counselling encounters in southern Africa: do counsellors need more or different training? AIDS Care 2008;20:337–45.
- 40 Sunguya BF, Poudel KC, Mlunde LB, et al. Nutrition training improves health workers' nutrition knowledge and competence to manage child undernutrition: a systematic review. Front Public Health 2013;1:37.
- 41 Bailey C, Blake C, Schriver M, *et al*. A systematic review of supportive supervision as a strategy to improve primary healthcare services in sub-Saharan Africa. *Int J Gynaecol Obstet* 2016;132:117–25.
- 42 World Health Organisation. Management of childhood illness in developing countries: rationale for an integrated approach, 1999. Available: http://www.who.int/child_adolescent_health/documents/ chs_cah_98_1a/en/ [Accessed 11 Jun 2020].
- 43 Goga AE, Muhe LM. Global challenges with scale-up of the integrated management of childhood illness strategy: results of a multi-country survey. *BMC Public Health* 2011;11:503.
- 44 Schwerdtle P, Morphet J, Hall H. A scoping review of mentorship of health personnel to improve the quality of health care in low and middle-income countries. *Global Health* 2017;13:77.