

Effect of soil amendments, climate and rootstock on tree performance and fruit quality of 'Valencia' orange used for processing

by

Tanith Freeman

Submitted in fulfilment of the requirements of the degree
Magister Scientiae in Agriculture

Department of Plant Production and Soil Science Faculty of Natural and Agricultural Sciences



University of Pretoria Pretoria Republic of South Africa

Supervisor: Prof P.J. Robberste Co-supervisor: Prof P.J.C. Stassen

January 2002



Dedicated to all who have left an impression on my life



CONTENTS

	Page no.
Contents	(
Declaration	111
Note to readers	Ш
CHAPTER 1 General introduction	1
References	3
CHAPTER 2 Fruit chemical characteristics as influenced by vari	ious
climatic and cultural parameters: A literature review	v 5
References	21
CHAPTER 3 Influence of on tree fruit position and girdling on in	ternal
quality of 'Valencia' orange fruit	
Abstract	32
Introduction	33
Materials and Methods	33
Results	35
Discussion	39
References	41
CHAPTER 4 Fruit chemical characteristics as influenced by soil	
amendments in two orchards	
Abstract	43
Introduction	44
Materials and Methods	44
Results	48
Discussion	57
References	62



HAPTER 5 Fruit chemical characteristics in two non-adjunct orchards	
Abstract	66
Introduction	67
Materials and Methods	67
Results	69
Discussion	73
References	78

CHAPTER 6 Fruit chemical characteristics as influenced by rootstock

Abstract	81
Introduction	82
Materials and Methods	82
Results	83
Discussion	84
References	87

CHAPTER 7 Fruit chemical characteristics as influenced by climatic

conditions	
Abstract	90
Introduction	91
Materials and Methods	92
Results	92
Discussion	94
References	95
CHAPTER 8 Overall discussion and conclusion	97
References	99
SUMMARY	101
SAMEVATTING	103
ACKNOWLEDGEMENTS	106



DECLARATION

I declare that this thesis, for the degree of MSc (Horticulture), has never been submitted for any degree at any university. The research work reported is the result of my own original investigation, except where aknowledged.

Tanith Freeman

NOTE TO READERS

This thesis represents a compilation of manuscripts that were prepared over a period of three years. Each chapter is an individual entity and some redundancy between chapters has therefore been unavoidable.

Each chapter consists of an abstract, an introduction, materials and methods, results, discussion and references. Tables and figures of the relevant chapter follow text in the appropriate chapter.



SUMMARY

Effect of soil amendments, climate and rootstock on tree performance and fruit quality of 'Valencia' oranges used for processing

by

Tanith Freeman Supervisor: Prof P.J. Robberste Co-Supervisor: Prof P.J.C. Stassen Department of Plant Production and Soil Science Magister Scientiae in Agriculture

In the deregulated market environment fruit quality is important for both fresh consumption and processed juices. In the processing industry the main quality criteria is soluble solid per metric ton. Soluble solids per metric ton is determined by juice percentage and soluble solids. Other quality parameters such as titratable acid and the ratio of solids to acid are also important. The objective of this study was to manipulate soluble solids per metric ton and other internal quality parameters by means of cultural practices.

The internal quality of 'Valencia Late' was investigated with regard to fruit position in the canopy and effect of winter girdling of branches. Fruit from exposed canopy positions generally had higher soluble solids while no real differences were found for soluble solids per metric ton due to lower juice percentages. Girdling of branches late in the season did not improve soluble solids. Quadratic trends were best fitted to the data indicating an increase of soluble solids over the season peaking in late August 1999, and then decreasing.



Ten cultural practices were evaluated in two non-adjunct orchards. White reflective plastic increased yield and soluble solid production per hectare above control trees. Aldicarb increased fruit weight and kilogram soluble solids per metric ton. The addition of organic mulch increased fruit size, soluble solids per metric ton and per hectare and yield although nematode counts were highly comparable with the control at harvest. In both treatments of bark chips and manure and molasses in single application, nematode counts were not significantly suppressed in comparison to the addition of aldicarb and Pl Plus® in combination treatments.

The fruit of two orchards were compared for differences in chemical composition over two seasons. During the first season of the study the fruit differed in physical and chemical characteristics. Soluble solid content, titratable acid and kilogram soluble solids per metric ton differed while the solid to acid ratio was comparable between the orchards throughout the first season. Fruit from the second season did not indicate any differences. Variation in subsoil layers enhanced differences between orchards in the first season due to high rainfall not found present in the second.

Three rootstocks (Rough lemon, Swingle citrumelo and X639) were evaluated. Juice percentage and titratable acid decreased over time while soluble solids, the solid to acid ratio and soluble solids per ton increased between sample dates. Highest soluble solids per fruit and ton was achieved by fruit grafted on Swingle citrumelo. Fruit from Rough lemon rootstock yielded the highest solid to acid ratio and lowest titratable acid.

Fruit quality data as influenced by the weather over the last three years was evaluated. Soluble solids per fruit and per metric ton were annually compared to rainfall. Heat units for the years 1999 and 2000 were correlated to the soluble solids per metric ton for fruit delivered. A high correlation was found between the internal quality and rainfall indicating a decrease in fruit quality within years of high downpour. Although no high correlation coefficient was found for heat units, soluble solids per ton increased linearly over time, plateaued towards the end, before decreasing.



SAMEVATTING

Die invloed van grond behandelings, klimaat en onderstam op boomprestasie en vrugkwaliteit van 'Valencia' lemoene bestem vir prosessering

deur

Tanith Freeman Leier : Prof P.J. Robberste Mede-leier: Prof P.J.C. Stassen Department Plantproduksie en Grondkunde Magister Scientiae in Landbou

Binne die vrymarkstelsel is vrugkwaliteit belangrik vir vars sowel as geproseseerde vrugte. In die versappingsbedryf is oplosbare vastestowwe per ton die hoof kriterium vir sapkwaliteit. Ander kwaliteitsparameters byvoorbeeld suurgehalte en die verhouding van opgeloste vastestowwe is ook belangrik. Die doel van die studie was om die opgeloste vastestowwe per ton en ander interne kwaliteitsparameters te manipuleer met behulp van verbouingspraktyke.

Die interne kwaliteit van 'Valencia'-vrugte ten opsigte van die posisie in die blaredak en die invloed van winterringuleering in Junie is ondersoek. Blootgestelde vrugte het oor die algemeen hoër opgeloste vastestowwe bevat terwyl daar geen verskille gevind is vir opgeloste vastestowwe per ton weens laer sappersentasie nie. Die ringulering van vrugdraende takke laat in die 2000 seisoen het geen invloed op die oplosbare vastestowwe gehad nie. 'n Kwadratiese regressie van die data toon 'n toename in opgeloste vastestowwe met 'n maksimum in laat Augustus 1999, waarna waardes afneem.



Tien verbouingspraktyke is in twee nie-aangrensende boorde geëvalueer. Opgeloste vastestowwe per hektaar geproduseer sowel as die opbrengs was hoër by bome waarvan wortels met 'n wit plastiekdeklaag bedek is as by kontrole bome. Verhoogde vrugmassa en kilogram opgeloste vastestowwe is in vrugte van bome wat met aldicarb behandel is gevind. Toedienings van organiese deklae het vruggrootte, opgeloste vastestowwe per ton asook per hektaar, en opbrengs laat toeneem. In beide behandelings, houtsaagsels en 'n enkel behandeling met mis plus molasse, was daar geen betekenisvolle onderdrukking van nematodes in vergelyking met behandelings met molasse in kombinasie met aldikarp en Pl Plus nie.

Aller Tana Tana

Die produksie van oplosbare vastestowwe is tussen twee, nie-aangresende boorde vergelyk. Gedurende die eerste seisoen van die studie is daar betekenisvolle verskille tussen fisiese en chemiese eienskappe vir die vrugte gevind. Tydens die tweede seisoen is daar egter geen verskille waargeneem nie. Die afwesigheid van positiewe resultate in die tweede seisone kan toegeskryf word aan die invloed van veskille in die grondprofiele wat 'n groter invloed in die eerste seisoen gehad het, aangesien die eerste seisoen gekenmerk is deur hoë reënval.

Drie onderstamme (Groweskilsuurlemoen, Swingle citrumelo en X639) is t.o.v. interne vrugkwaliteit by die proefplaas van die Universiteit van Pretoria ondersoek. Sappersentasie en die suurgehalte van vrugte het afgeneem terwyl die opgeloste vastestowwe, die verhouding van opgeloste vastestowwe tot suur, en kilogram opgeloste vastestowwe per ton tussen Junie en Augustus toegeneem het. Swingle citrumelo het die hoogste opgeloste vastestowwe per vrug en ton opgelewer. Vrugte van Growweskilsuurlemoen het die hoogste opgeloste vastestowwe en verhouding van vastestowwe tot suur gelewer.

Vrugkwaliteitdata, soos beïnvloed deur die weer vir die laaste drie seisoene is ontleed. Opgeloste vastestowwe per vrug en per ton is jaarliks vergelyk met reënval. Hitte-eenhede is vir 1999 en 2000 gekorreleer met kilogram opgeloste vastestowwe per ton. 'n Hoë korrelasie is gevind tussen die interne



kwaliteit van vrugte en reënval. Geen goeie korrelasie kon gevind word tussen hitte-eenhede en kilogram opgeloste vastestowwe nie, alhoewel 'n kwadratiese neiging oor tyd, gevind is vir vastestowwe.



ACKNOWLEDGEMENTS

I wish to express my greatest appreciation and sincere thanks to Prof. Hannes Robberste for his unconditional guidance and assistance throughout the duration of my post-graduate studies. I also wish to express my sincere thanks and appreciation to the following:

The Magaliesburg Citrus Co-operation for financial assistance without which this study would not have been possible.

To Manie Venter and Christo Ras for the use of their orchards and unconditional assistance.

To Burnoit Meleard and Damien Talon for their assistance in analysing the first three samples and to Gerrit Jansen van Vuuren, Zelda Bijzet and students at the ITSC for the remaining analyses.

The ARC Institute for Tropical and Subtropical Crops for the opportunity and facilities to undertake this study.

The Department of Plant Production and Soil Science (University of Pretoria) for the opportunity and facilities to undertake this study.

To Adriaan Toerien for all his invaluable assistance and to whom I wish ALL life's most pleasant rewards.

To Karl and Katrina Blauensteiner for keeping me well nourished.

To my loving parents and grandparents for their unconditional prayers, love and support.

To my brother Michael for being a great source of inspiration.

And to the living God through whom all things are possible!



Chapter 1

GENERAL INTRODUCTION

The genus, *Citrus* (family Rutaceae), which includes varieties of oranges, grapefruit, mandarin types, lemons, and limes is one of the most important fruit crops worldwide. *Citrus* species produce fruits known for their distinct colour, flavour, and nutritional content (Syvertson and Lloyd, 1994). The criteria for determining the internal quality of citrus fruits differ according to their ultimate use: fresh consumption or processing (Tzur *et al.*, 1992) and is an important factor in determining the value and marketability.

The demand for oranges for juicing in South Africa increased dramatically with the exports of frozen orange juice escalating from 2 500 t in 1997 to 6 500 t in 1998 (D. Scheepers, 1999, Department of Agricultural Economics, University of Pretoria). With the international demand for fresh citrus stagnant in the traditional markets due to an over-supply on the European wholesale market, it is becoming important to find new niche markets.

Under the 1992 USA standards, only juice from *Citrus sinensis* was allowed in orange juice products without limitations (Barros *et al.*, 1991). In 1992, 70% of the US citrus production originated from Florida of which 93% of the annual orange production is used in the processing industry (Behr and Brown, 1992). Citrus processing was forecast at 25 Mt in 1993/94 for selected Northern Hemisphere countries (USA, Spain, Morocco, Korea Republic, Japan and China), while for the same period citrus production was forecast at 60.6 Mt (Rosa and Kirby, 1994). Fifteen million ton was processed in the 1995/1996 season (Siedband and Goldammer, 1996). In 1997 the citrus production was forecast at 44.6 Mt of which oranges accounted for most of the increase, while 15.3 Mt was expected to be processed (Siedband *et al.*, 1997). Of the



15.3 Mt for processing, the USA was expected to account for 73%. Production was increased by 7% in the following season with the amount of oranges expected to be processed by Northern Hemisphere countries at 16.4 Mt (Siedband and Goldammer, 1998). Petry and Goldammer (1999) forecast a decrease in the production of the largest Northern Hemisphere countries at 42.5 Mt and processing at 14.2 Mt due to smaller orange harvests in the USA, Spain and Mexico. In New South Wales, Australia, 'Valencia Late' grown in the Murrumbidgee Irrigation Areas is the predominant cultivar of which 75% is used for juicing (Hutton and Landsberg, 2000).

- 1 Mail International Comments

In South Africa research has mainly been aimed at the fresh fruit market and cultivar breeding and cultural practices were neglected for improving qualities important for the juicing industry, thus the scope for research in this regard is extensive.

Fruit quality is mainly determined by the organic constituents. Amount and kinds of organic materials are influenced by many factors (Jones, 1961). Fruit quality also varies among cultivars and stage of maturity (Chen, 1990). Processors receive whatever fruit is available as it matures throughout the season and process this into juice products. It is often necessary to blend early and late season juices to achieve optimum quality while utilising production from the entire season (Chen, 1990).

Producing a high quality product is a common goal of both fresh fruit citrus growers and processors (Chen, 1990). High quality processed citrus juices must come from high quality fruit. Traditionally, the production of high quality fruit was the responsibility of growers. Over the past years this has become the exception rather than the rule. A close relationship has evolved between the members and the board of the Magaliesburg Citrus Co-operative with both parties acknowledging that what benefits the one, will also benefit the other. More commonly, a citrus processing plant is secondary to a commercial fresh fruit packhouse. The Magaliesburg Citrus Co-operative is



the only organisation focused solely on the processing of citrus in South Africa. In the interest of increasing juice quality, a financed project was launched by the Magaliesburg Citrus Co-operative to better understand factors affecting the crop and ultimately the quality of the fruit.

In this study a broad approach of several horticultural orchard practices were evaluated in an attempt to identify factors responsible for the kilogram total soluble solids per metric ton (kg TSS/t) of 'Valencia Late' oranges grafted on Rough lemon. In an effort to alter soil and orchard microclimate, synthetic as well as organic treatments were included. The amendments were chosen on the grounds of commercial availability and costs. In pot trials the effect of rootstock was evaluated for soluble solids per fruit and per metric ton. An attempt was also undertaken to determine the effects of the prevailing climatic conditions on the quality of fruit taken in by the Magaliesburg Citrus Cooperative during the 1999 and 2000 seasons.

References

- BARROS, S.M., CARTER, R.D. and HEARN, C.J., 1991. 'Ambersweet Orange' – processed juice quality characteristics. Proc. Fla. State Hort. Soc. 103, 269-272.
- BEHR, R.M. and BROWN, M.G., 1992. Long-run Florida processed orange outlook 1991-92 through 2000-01. *Mediterr.* **3**, 45-51.
- CHEN, C. S., 1990. Model for seasonal changes in ^oBrix and ratio of citrus fruit juice. *Proc. Fla. State Hort. Soc.* **103**, 251-254.
- HUTTON, R.J. and LANDSBERG, J.L., 2000. Temperature sums experienced before harvest partially determine the post-maturation juicing quality of oranges grown in the Murrumbidgee Irrigation Areas (MIA) of New South Wales. J. Sci. Food Agric. **80**, 275-283.
- JONES, W. W., 1961. Environmental and cultural factors influencing the chemical composition and physical characters. Chapter 2, 524-527. In: W.



B. SINCLAIR (ed.). The orange, its biochemistry and physiology. University of California, Division of Agricultural Sciences, Berkley, USA.

- PETRY, M. and GOLDAMMER, T., 1999. World fresh citrus situation. World Horticultural Trade and US Export Opportunities. 2, 26-43.
- ROSA, S. and KIRBY, K., 1994. World fresh citrus situation. World Horticultural Trade and US Export Opportunities. 7, 15-29.
- SIEDBAND, D and GOLDAMMER, T., 1996. World fresh citrus situation. World Horticultural Trade and US Export Opportunities. 1, 15-35.
- SIEDBAND, D and GOLDAMMER, T., 1998. World fresh citrus situation. World Horticultural Trade and US Export Opportunities. 2, 43-58.
- SIEDBAND, D., GOLDAMMER, T. and STRZELECKI, K.K., 1997. World fresh citrus situation. World Horticultural Trade and US Export Opportunities. 7, 15-30.
- SYVERTSON, J.P. and LLOYD, J.J., 1994. Citrus. Chapter 4, 65-99. In: B. SCHAFFER and P.C. ANDERSON (eds). Handbook of environmental physiology of fruit crops. Volume 2. Sub-tropical and tropical crops. CRC Press, Inc.
- TZUR, A., GOREN, R. and ZEHAVI, U., 1992. Carbohydrate metabolism in developing citrus fruits. *Proc. Int. Soc. Citric.* **1**, 405-411.



Chapter 2

FRUIT CHEMICAL CHARACTERISTICS AS INFLUENCED BY VARIOUS CLIMATIC AND CULTURAL PARAMETERS:

A Literature Review

Orange fruits are made up of various combinations of organic and inorganic constituents which mainly determine fruit quality (Jones, 1961). Fruit quality varies with cultivars and stages of maturity as well as other factors throughout the season (Sinclair, 1961; Chen, 1990). Fruit quality is also affected by many environmental factors such as climate, soil conditions and cultural practices. These factors, from temperature and mulching to disease control, interact with each other making analysis of them on fruit quality complicated (Kuriyama *et al.*, 1981).

Fruit growth and maturity

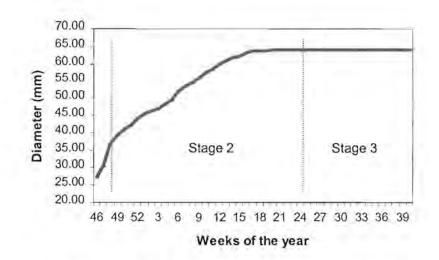
It is customary to describe citrus fruit growth in three stages of development (cell division, cell enlargement and maturation) along a sigmoid growth curve (Fisher *et al.*, 1983; Deidda *et al.*, 1992; Zhang *et al.*, 1992; Anon, 1997a). In Figure 2.1 a representation of 'Valencia Late' fruit growth and development is depicted (M.C. Venter, 2001, Magaliesberg Citrus Co-operative, Brits). Stage I lasts approximately nine weeks from blossoming and is characterised by maximum cell division and relatively slow fruit growth (Bain, 1958; Anon, 1997a). Increase in fruit size is primarily due to rind growth. At anthesis Juice sac primordia expand by cell division and enlargement to fill one-half to two-thirds of the pulp segment by the end of this stage. Cell division stops at the end of this stage except in the flavedo (Bain, 1958).

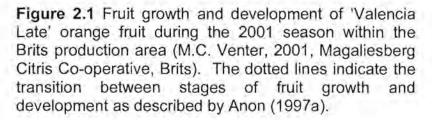
Stage II is characterised by the period of maximum fruit growth and lasts for about 30 weeks after stage I. A marked expansion of tissues due to cell enlargement is evident in especially the pulp. Juice sacs fill the locules



approximately 16 weeks after blossoming. Oil gland size continues to increase and more glands are formed (Bain, 1958; Anon, 1997a).

Maturation, stage III, lasts approximately 11 weeks after stage II (38 weeks after anthesis) to the time of commercial maturity. It is characterised by decreased rates of morphological and physiological changes. The flavedo changes to orange while slight increases in fruit size and mass occur mainly due to pulp expansion (Bain, 1958; Anon, 1997a).





Further, orange fruits undergo certain definite and progressive changes in chemical composition during growth and maturation (Sinclair, 1961). Increases in soluble solids, decrease in acid content and increase in solid to acid ratio are known to change during the season (Sinclair, 1961; Gardner, 1969; Syvertsen and Smith, 1983; Tadeo *et al.*, 1987; Cohen, 1988; Howie and Lloyd, 1989; McAneney *et al.*,1995; Porras *et al.*, 1992; 1995; Widodo *et al.*, 1996; Yamanishi, 1995; Yamanishi and Hasegawa, 1995; Yakushiji *et al.*, 1996). The accumulation of soluble solids during the ripening stage is not the outcome of starch breakdown since citrus fruit are non-climacteric (Tzur *et al.*,



1992). In general the soluble solids increase as fruit develop and ripen on the tree, but a decline in soluble solids occur in over ripe fruit left to hang on trees (Sinclair, 1961). The increase in total soluble solids of orange juice as fruit mature and the corresponding decrease in acid content, is expressed as the ratio of soluble solids to acid as a measure of maturity for commercial picking (Sinclair, 1961). As the solid to acid ratio is allowed to increase beyond the optimal, the fruit becomes overripe and tasteless (Anon, 1997a).

Environmental factors

Climate

More than most fruits, citrus fruit quality vary sharply with climate. All citrus fruits are of tropical origin (Grierson and Ting, 1978). Within the areas of the world in which oranges are grown, temperature appears to be the main climatic factor that influences fruit quality (Jones, 1961). Many authors have reported on the effect of air and soil temperature on the vegetative growth (Lenz, 1969; Khairi and Hall, 1976), root growth (Mohammad *et al.*, 1996), bud break (Richardson and Mooney, 1992; Al-Jaleel *et al.*, 1993), flowering (Hall *et al.*, 1977), and fruit quality (Ketchie, 1969; Richardson and Mooney, 1992; Yamanishi, 1995; Hutton and Landsberg, 2000) of various citrus cultivars.

Zhang *et al.* (1992) reported a positive correlation between the growth rate of citrus fruit and temperature, rainfall and the duration of sunshine, while being negatively correlated to evaporation. Richard and Mooney (1992) suggested that the increase in light, air temperature and heat accumulation within the canopy of trees mulched with reflective foil increased soluble solid levels within the fruit due to an increased photosynthetic activity of leaves.

Jones (1961) considered three aspects of temperature important. Minimum temperature, maximum temperature, and the total available heat. Jones *et al.* (1962) reported that fruit composition was rather more closely related to heat units than to other measured factors of climate such as maximum, minimum or mean temperature, total sunlight, etc. Mendel (1969) concluded that



accumulated temperatures (heat units) above the physiological threshold for citrus trees (12.5°C) are the decisive factors in the vegetative growth rate and that light (intensity, length of day, and quality) had a secondary influence under orchard conditions. Chen (1990) found linear models comparable to that of heat unit systems for early estimation in seasonal changes of °Brix and solid to acid ratios. Hutton and Landsberg (2000) found evidence that variation in fruit quality late in the harvest season could be accounted for by temperature conditions during the period that fruit were on trees and that gross changes in internal quality can be predicted by using effective heat units to calculate changes in °Brix and acid. The total available heat varies from year to year at a given location which accounts for differences in maturity dates or differences in maturity on a given date (Mendel, 1969).

The Harry D'hards in

Although South Africa is not accustomed to freezes, 'Valencia' oranges, because they are less mature (lower soluble solid concentration) during the colder part of the year, freeze at a slightly higher temperatures than more mature fruit of early varieties (Jones, 1961). Bartholomew *et al.* (1950) found considerable physical recovery of cold injured fruit but little in percentage juice, total soluble solids, or in acid content of frozen 'Valencia' oranges. Freezing temperatures can thus induce a permanent reduction in fruit quality.

Extreme high temperatures may result in killing foliage, loss of fruit, and reduction in fruit quality (Jones, 1961). The effect is more marked if the preceding weather has been cool. Exposed fruit may become "sunburned", which greatly reduces quality (Jones, 1961). Temperatures at the centre of exposed 'Valencia' fruit did not increase appreciably until the albedo was damaged (Ketchie, 1969). Stage two of fruit growth for 'Valencia' oranges is described as the critical period (Anon, 1997a). Soil moisture, wind and heat are important factors determining growth during this period and interruptions in growth during this period are never fully recovered from (Anon, 1997a).

Ambient temperatures (irradiance) greatly affect soil temperatures. Decreasing root temperature limits vegetative growth and enhances flower production (Van Noort, 1969). Total bud break is increased by warmer soils



(Hall et al., 1977). Al-Jaleel and Williamson (1993) indicated soil temperature to be an important factor controlling budbreak and growth of citrus nursery trees. In New Zealand McAneney *et al.* (1995) postulated that delayed budbreak due to a cooler soil temperature, meant that flowering and the early stages of fruit development took place during a period of more favourable air temperatures and that this was an important determinant of subsequent sugar accumulation between orchards.

Materials introduced into the atmosphere by man may influence the composition and quality of oranges. Pollutants such as fluorides, herbicides, smog, sulphur dioxide and ethylene have been shown to reduce plant growth and production (Jones, 1961). Current levels of atmospheric oxidants, principally ozone, may be limiting yields of 'Valencia' oranges in the Riverside area of California by as much as 30% (Olszyk *et al.*, 1990).

Light

It has long been recognised that light has an appreciable influence on the growth rate of citrus trees. Light intensity is a growth retarding factor, with the growth rate decreasing with increasing light intensity (Mendel, 1969) within certain borders. Yamanishi and Hasegawa (1995) found low light intensity to reduce the content of total soluble solids in the juice of citrus and deciduous fruits, with larger leaf areas required by fruit on internal and shaded branches (Fisher *et al.*, 1983). Several papers have also been published on the effect of fruit position in the tree canopy with relation to its chemical composition and physical characteristics. Exposed, northern (southern hemisphere) fruit having higher soluble solids and soluble solid to acid ratios (Reitz and Sites, 1948; Syvertsen and Albrigo, 1980; Syvertsen and Smith, 1983; Cohen, 1988; Fallahi and Moon, 1989; Kender and Hartmond, 1999).

Besides the obvious effects of sun light on the macro-organ level of the tree, there is a specific path of photosynthate translocation into citrus fruit. The fruit quarter in direct vertical alignment below the source leaf receives the majority of translocated photosynthate (78%) while the quarter positioned opposite that aligned with the source leaf receives the lowest levels (Koch, 1984a; Koch



1984b). It is generally assumed that the size of photosyntheticaly active leaf area supplying the individual fruit is a main factor in determining its size (Fisher *et al.*, 1983; Yamanishi and Hasegawa, 1995). The total leaf area per tree is, therefore, one of the factors determining fruit size. The photosynthetic efficiency of leaves is obviously important and the special relationship between leaves and fruit also has some effect; however, the photosynthetic activity of leaves is not constant (Fisher *et al.*, 1983).

Reitz and Sites (1948) suggested that the warmer canopy positions yielded fruit higher in soluble solids. Cohen (1988) reported that citrus fruit from the warmer exterior or upper part of the tree were more mature and tastier than fruit from cooler, interior or lower parts of the tree. Fruit weight, juice content and peel thickness of internal fruit were found significantly higher when compared with external fruit (Fallahi and Moon, 1989). Green and Gerber (1967) showed that 90% of the direct irradiance on a clear day and 20 to 50% of diffuse radiation on a cloudy day are absorbed in the outer 1 m of canopy depth of a mature orange tree.

Water

- 00. Hans proce 2.

In recent years a lot of literature has been reviewed on the influence of water on citrus fruit composition and quality by Shalhevet and Levy (1990). Trees grown under conditions of abundant soil moisture produce fruit high in juice, low in soluble solids, and low in acid content (Jones, 1961). It could be assumed that under most conditions the differences could be largely accounted for by dilution. On the other hand, Yakushiji *et al.* (1998) indicated that sugar accumulation in fruit was caused by and increase in translocation of photosynthates in fruit and especially into the juice sacs, under drought stress. This is in contradiction with the belief that sugar accumulation may be induced by dehydration after transpiration from stomata of fruit peel surfaces during conditions of drought stress. If this were the case, concentrations of sugars in fruit would be increased due to passive loss of water from cells in fruit rather than significant increased in amount of sugar content per fruit.



The effect of water stress is dependent on the duration and phenological stage in which the stress occurs. Fruit physical characteristics, e.g. peel thickness, fruit size and set, and juice yield are all affected by water stress (Levy *et al.*, 1979). Stress during the third stage of development (refer to the section on Fruit growth and maturity) in citrus fruit growth increased peel thickness, soluble solid content and acid content while, during the first and second growth period, it decreased the above parameters (Cruse et al., 1982; Ginestar and Castle, 1996).

Fruit size is considered the major fruit characteristic influenced by irrigation. Drought increased the peel/pulp ratio (Shalhevet and Levy, 1990). Rain or irrigation during the latter part of the season or during harvest, lowers both the soluble solids and the titratable acid (Cruse *et al.*, 1982). It should not be forgotten that fruit size is reduced under conditions of restricted water which in turn also influences the soluble solids and acid contents as soluble solids increase with a decrease in the size of the fruit (Sinclair, 1961; Gardner, 1969).

Cultural practices

Fertilisers and soils

Soils influence fruit composition and quality in that they vary in ability to supply the tree the various nutrient elements, including water. Soils of the arid regions are, in general higher in calcium, magnesium, sodium, phosphorus and potassium than the soils of humid regions (Jones, 1961). Soil of the humid regions have been leached for geological ages by heavy rainfall and as a consequence may be deficient in many of the nutrient elements (Jones, 1961).

Obreza and Rouse (1993) found that as fertiliser (nitrogen, phosphorus and potassium) rates increased, total soluble solid concentration in the juice of 'Hamlin' orange and the solid to acid ratio decreased, while weight per fruit and soluble solids per tree increased. Du Plessis and Koen (1988) observed the nitrogen/potassium ratio in the leaves of fruit bearing twigs was more



important in determining yield or fruit size than the absolute nitrogen or potassium values. In case of maximum yield the optimal nitrogen/potassium ratio was between 2.4 and 3.0 with nitrogen higher than 2.1% and potassium higher than 0.8%. For maximum fruit size the ratio was 1.6 and 2.2 with nitrogen higher than 1.8% and potassium higher than 0.9%.

Fruit number and size (the two main components of yield) are differently affected by nitrogen, phosphorus and potassium (Miller, 1990). In general fruit size, juice percentage, and solid to acid ratio are reduced by increasing nitrogen from a relatively low level to a relatively high level while fruit number, rind thickness and acid contents are increased, but has little effect on the total soluble solids (Jones, 1961). Phosphorus has a marked influence on fruit quality even when no effect on yield is noted. Increases in phosphorus leads to reduced acid and increased solid to acid ratio (Jones, 1961). Potassium exerts a stronger influence on fruit size in years in which all fruit are generally small. The most consistent effect of increasing potassium is to reduce the solid to acid ratio due to slight decreases in soluble solids and increases in acid contents (Jones, 1961).

Mulching

And in case of the local division of the loc

Citrus is well suited to benefit from mulches and the introduction of specific biocontrol agents has the potential for further increasing root health. The wild ancestors of citrus compete in forest ecosystems and have evolved with a distinct subtropical litter layer covering their root systems (Casale *et al.*, 1995). The benefits of applying organic mulches to crops are well documented and include improving soil structure and reducing soil temperature, resulting in irriproved root growth and more efficient use of water and nutrients, and increased biological activity (Schroth *et al.*, 1992; Casale *et al.*, 1995). Organic mulches also help to control weeds, nematodes, plant diseases and favours healthy roots (Casale *et al.*, 1995) while increasing yield (Agele *et al.*, 2000a; Agele *et al.*, 2000b). However, Walker and Morey (1996) found the application of *Pinus* or *Eucalyptus* sawdust increased nematode levels, while Al-Qasem and Abu-Gharbieh (1995) found that soils containing lower organic matter (0.77-1.43%) sustained higher numbers of citrus nematode in Jordan.



Wood compost consisting of *Eucalyptus* contains oils that can damage plant roots (Walker and Morey, 1996), while Casale *et al.* (1995) found that decay of mulch with high carbon to nitrogen ratio immobilises nitrogen and results in a temporary nitrogen shortage which was found less beneficial to citrus.

The addition of cattle manure significantly increased the organic carbon content of soil and increased yield of barley (Materechera and Mehuys, 1991). However, cow manure appeared to be unsuitable as it reduced citrus growth and root health and resulted in undetectable populations of applied biocontrol agents (Casale *et al.*, 1995), due to the release of large amounts of ammonia upon degradation.

Many studies have been conducted on the effect of the reflectivity of synthetic mulches on a wide variety of crops. The influence of mulching treatments is that they alter the orchard microclimate by the absorption and reflection of sunlight from the soil surface thereby influencing both canopy and soil temperatures (Richardson and Mooney, 1992). Synthetic mulches can increase soil temperatures throughout the season but their performance is dependent upon the reflectivity of the material, the thickness of the air layer between the mulch and the soil and the soil water content (Liakatas *et al.*, 1986). Black polyethylene and reflective foil have opposing effects on plant growth due to their different effects on the tree microclimate (Bacon, 1974; Richardson and Mooney, 1992). Special red plastic mulch which reflected red and far-red light, affected phytochrome-mediated allocation of photosynthates and directed more to developing fruit which lead to higher yields and fruit size (Kasperbauer, 2000).

Girdling

the second se

Girdling treatments have been applied in citrus production since the beginning of this century (Wallerstein *et al.*, 1978). The effects of girdling on yield, fruit size, quality and ripening date in citrus have been widely studied (Peng and Rabe, 1996). However, citrus productivity and tree responses to girdling depend on many factors, such as girdling date, girdling procedures and techniques (e.g. the girdle width and position, i.e. trunks or branches),



different cultivars, and possibly even climatic differences between countries or regions (Yamanishi and Hasegawa, 1995; Peng and Rabe, 1996, Mataa *et al.*, 1998). Girdling before flower bud differentiation induced flowering, while pre-bloom girdling promoted parthenocarpic fruit set in pummelo (*C. grandis*) trees (Yamanishi and Hasegawa, 1995). Girdling at anthesis increased fruit set (Mataa *et al.*, 1998). Yamanishi (1995) observed that the combination of a higher temperature regime and girdling in the mid-autumn significantly increased the internal fruit quality and fruit size, and hastened fruit maturity of pummelo fruit. Girdling in early summer and autumn increased fruit size of 'Ponkan' mandarin while late season girdling had no effect (Mataa *et al.*, 1998). Mataa *et al.* (1998) found no significant effect on soluble solids and titratable acid for various girdling dates. As far as the effect of girdling on citrus fruit quality and maturation are concerned, results are not conclusive (Peng and Rabe, 1996).

Peng and Rabe (1996) found that summer girdling at 2 to 4 and 2 to 5 weeks after physiological fruit drop (APFD) significantly increased soluble solids in the first season, although this effect diminished with consecutive annual girdling and lead to visibly reduced tree vigour and yield. Citric acid content in fruit has also been increased by summer girdling (Yamanishi and Hasegawa, 1995).

Rootstocks

That rootstock influence the quality of citrus fruits produced by the scion cultivar has long been recognised (Bitters, 1961; Monteverde *et al.*, 1988; Wheaton *et al.*, 1990; Sosa *et al.*, 1992; Tuzcu *et al.*, 1992; Econimides and Gregoriou, 1993; Alexander, 1996; Anderson and Beñatena, 1996; Castle and Baldwin, 1996; Muraro *et al.*, 1996; Anon, 1997b; Georigiou and Gregoriou, 1999; Wright and Aubert, 1999), although the physiological basis of this influence has been a matter of conjecture (Gardner, 1969). This influence is believed more common and more profound in citrus than in other fruits, perhaps because of the large number and great diversity in character of citrus rootstocks in common use (Gardner, 1969). This could also be due to the fact that internal fruit quality, as measured by the percentage of total soluble solids



and acid of the fruit juice, is under almost constant surveillance as a criterion of consumer acceptance (Bitters, 1961; Gardner, 1969). This is important and frequently determines the choice of citrus rootstock. The rootstock and scion are in a sense two separate entities living in a symbiotic relation, and the interaction between the two is further complicated by the influence of different soil types, different climatic conditions, different cultural practises, and other factors (Bitters, 1961; Radogna *et al.*, 1992; Roose and Kupper, 1992). Rootstocks have been reported to affect fruit size and weight, rind thickness, juice content, total soluble solids concentration, and total acids (Bitters, 1961; Wheaton *et al.*, 1990; Econimides and Gregoriou, 1993). Besides the effect on fruit quality, rootstocks have also been found to cause variation in the nutrient concentrations in citrus leaves through the enhancement of absorption and translocation of some nutrients (El-Shazly *et al.*, 1992; Georigiou, 2000; Zerki, 2000).

Gardner (1969) observed that when the fruit (including a section of fruit stalk large enough to graft) of young 'Valencia' trees were reciprocally cross-grafted between 'Valencia' trees growing on Rough lemon (*Citrus limon* Burm. f.) and Sour orange (*C. aurantium* L.) rootstock, the fruits matured with total soluble solids in the juice characteristic of the rootstock on which they completed their growth and maturity. This indicated that the ultimate course of solids production is not fixed early in the ontogeny of the fruit nor by the variety of foliage, other than supplying carbohydrates to the growing fruit.

Pests and diseases

Soil borne pests, which feed and proliferate on the citrus root system can seriously affect root system function, directly affecting tree growth and yield. The citrus nematode *Tylenchulus semipenetrans* Cobb and the fungus *Phytophthora parasitica* Dastur are common parasites of citrus world-wide (Duncan *et al.*, 1993; McClure and Schmitt, 1996; Walker and Morey, 1996; Noling, 1997) and are the most devastating soilborne fungal pathogens involved in citrus slow decline (Le Roux *et al.*, 1991).



Nematodes

- All Hand Marrie 5

Citrus tree growth and productivity is closely linked with root system health and both can be seriously affected by different soil borne pests and diseases (Noling, 1997). The citrus nematode *Tylenchulus semipenetrans* is one of the most debilitating pests of citrus world-wide (Duncan *et al.*, 1993; McClure and Schmitt, 1996) and responsible for an estimated 7-50% crop loss (Al-Qasem and Abu-Gharbieh, 1995; Reddy *et al.*, 1996; Walker and Morey, 1996, Noling, 1997). Because it does not devastate citrus trees, its presence may not be immediately detected and the damage it does may not be easily recognised. In time, however, its effects on trees will become noticeable and may have devastating effects (Heald and O'Bannon, 1994).

Fibrous roots emanating in bunches from woody lateral roots, are the primary sites where water and nutrient uptake from soils occur (Devlin, 1975; Noling, 1997). Root feeding by the citrus nematode results in the breakdown of root cells which are then frequently invaded by secondary organisms which eventually kill the root (Noling, 1997). If the root system is severely damaged and reduced in size, the normal utilisation of nutrients and water from the soil is inhibited (Heald and O'Bannon, 1994; Philis, 1995; Westerdahl, 1997). The nematode causes citrus slow decline characterised by poor growth (Philis, 1995) a reduction in fibrous root biomass and symptoms of root disfunction, such as small sparse leaves and reduced yield often resulting from smaller than normal fruit (Duncan et al., 1993; Niles et al., 1995; Philis, 1995, Walker and Morey, 1996). Damage caused by a citrus nematode infestation depends on the age and vigour of the tree, density of the nematode population, and susceptibility of the rootstock (Westerdahl, 1997). The citrus nematode is also known to influence channelling of carbohydrates produced in the leaves to storage organs, formation of storage reserves, and nutritional or chemical imbalances in infested trees (Noling, 1997). Wheaton et al. (1985) observed increased levels of potassium and calcium in the leaves of trees treated with These symptoms are typical of nematode infestation but not aldicarb. diagnostic. Nematode infestations may occur without inducing any aboveground symptoms (Westerdahl, 1997).



The nutritional quality of roots is determined by their age and temporal demands from other plant organs (Duncan and Eissenstat, 1993). Fibrous roots are the primary sites where water and nutrient uptake from soil occur (Noling, 1997) and where second-stage female nematode juveniles migrate through the rhizoshpere, feed and penetrate (Niles *et al.*, 1995). In a study conducted by Duncan and Eissenstat (1993), *T. semipenetrans* responded to available carbohydrate in the roots, which meant that citrus fruit presented a major carbohydrate sink with which the nematode competes with for food. In other words the nematode population sizes respond positively to the excess carbohydrates found in roots only after plant demands have been satisfied. Le Roux (1995) indicated that the nutritional imbalance, which occur in citrus trees infected for many years with nematodes, may not be rectified immediately when the nematodes are eliminated. Cadusafos suppressed nematode populations for twelve months after application and significantly increased yields (McClure and Schmitt, 1996).

or Y. Jusy Omnis Diministry

Population densities of nematodes generally increase in autumn and spring in response to flushes of new fibrous roots, which are the nutritional substrate for the nematode (Duncan and Eissenstat, 1993; Noling, 1997). As citrus roots grow, the mature sections become less susceptible to infection (Duncan and Eissenstat, 1993). Experiments with labelled CO₂ indicated that reserve carbohydrates were utilised mainly to support reproductive development, while photosynthesis from mature leaves supplied the needs of vegetative growth (Goldschmit, 1999). Annual fruit production thus represents a major sink for plant carbohydrates as found by Duncan and Eissenstat (1993). Dry weight accumulation in 'Valencia' fruit is greatest two to four months after bloom, during which the competition for available carbohydrates likely occurs from October to January (Southern hemisphere). During spring and summer, available carbohydrates in older leaves and roots are relatively low (Goldschmit, 1999). Duncan and Eissenstat (1993) found higher starch levels in the roots of defruited trees to coincide with increased growth of nematode soil population densities. Thus decline in nematode population density can be linked to high carbohydrate demand by fruit and reduced carbohydrate concentrations in the remaining tissues of the plant (Duncan and Eissenstat,



1993). The density of the nematode population is then dependent on the available plant carbohydrate for fibrous root growth, which is in turn followed by an increase in nematode population density. The citrus nematode is then able to acquire excess carbohydrates after plant demands have been satisfied.

Population size of *T. semipenetrans* is also affected by soil texture (Heald and O'Bannon, 1994; Al-Qasem and Abu-Gharbieh, 1995), organic-matter content (Ritzinger *et al.*, 1998), soil moisture (Duncan *et al.*, 1993; Duncan and El-Morshedy, 1996), temperature (Duncan *et al.*, 1993; Noling, 1997), acidity, oxygen content, salinity, and host genotype (Niles *et al.*, 1995), developmental stage (Niles *et al.*, 1995; Noling, 1997) and chemical composition of citrus fibrous roots (Duncan *et al.*, 1993).

Fine textured, poorly drained soils with high organic matter content are known to favour citrus nematode reproduction and the development of other root rot problems which act in combination to reduce tree size, vigour and yield (Noling, 1997). Trees can become infected in almost any soil, but early infection in high numbers and subsequent population increase occurs more rapidly in fine-textured organic soils than in coarse-textured sands (Heald and O'Bannon, 1994). Walker and Morey (1996) stated that the application of organic mulches (*Pinus or Eucalyptus*, and composted green waste) increased nematode levels while Walker and Morey (1999) found organic amendments applied with nematophagous fungi did not further reduce nematode levels. Population densities of the citrus nematode decline rapidly under drought conditions differing in response depending whether all or part of the rhizosphere experiences drought (Duncan and El-Morshedy, 1996).

Most citrus rootstocks used commercially are attacked by the citrus nematode (Heald and O'Bannon, 1994). On susceptible rootstock, female second-stage juveniles migrate through the rhizosphere and feed ectoparasitically on the epidermal and hypodermal cells of fibrous roots. When they find a suitable site, they penetrate the root cortex, feed on parenchyma cells, induce the



formation of nurse cells around a permanent feeding site, and mature to adults (Niles et al., 1995; Noling, 1997).

- All comments and a

On resistant rootstocks, establishment of the permanent feeding site is impeded by plant defences such as hypersensitive reactions and formation of wound periderm (Niles *et al.*, 1995). The use of resistant rootstocks such as Troyer citrange is a good practice, although the tolerant rootstocks may loose their tolerance because the nematode will evolve a new biotype over time (Duncan *et al.*, 1994; Luck *et al.*, 1996). Tolerant rootstocks include Swingle citrumelo and Trifoliate orange (Duncan *et al.*, 1994; Noling, 1997) while susceptible rootstocks include Rough lemon, Sweet orange (Anon, 1997b; Walker and Morey, 1999), and Carrizo citrange (Niles *et al.*, 1995).

Walker and Morey (1999) found commercial products formulated with microbial antagonists, applied to soil, performed poorly against nematodes Tylenchulus semipenetrans on citrus, compared with the conventional aldicarb. There is a need to replace highly toxic and potentially polluting chemicals, used to control plant parasitic nematodes with less dangerous chemicals or, preferably with biological control agents (Walker and Morey, 1999). Paecilomyces lilacinus (strain 251) is a parasite of plant-parasitic nematodes, which has effectively been used on banana, tomato and tobacco under the trade name of PI Plus (Sandberg, 1999) and has not been registered on citrus thus far. Biostart® has been reported to enhance the function of growth stimulation and suppress soil borne pests and some fungal and bacterial diseases commonly encountered. The natural occurring microbial mix includes Bacillus laterosporus, B. chitinosporus and B. licheniformis. In the soil B. laterosporus stimulates root growth and suppresses bacterial diseases to a certain degree, B. chitinosporus neutralises the nematode egg and suppresses fungal disease (especially Fusarium), while B. licheniformis causes protein degradation assisting in nematode and fungal suppression.

Le Roux (1991) found the population of *T. semipenetrans* on roots and in soil was reduced by treatments containing aldicarb with corresponding increase in



yield. Cadusafos suppressed nematode populations for twelve months after application and significantly increased fruit size and yields in soils containing 85% sand, 7% silt, 8% clay and 0.3% organic matter (McClure and Schmitt, 1996). A 26% increase in exportable fruit was achieved after nematode control in Cyprus with various nematicides (Philis, 1995) and Bullock and Pelosi (1995) had significantly more fruit of preferred size at harvest, after annual treatments of aldicarb. Walker and Morey (1996) found multiple applications of cadusafos to the entire root zone was more effective than the standard industry practice of single, banded application of aldicarb.

Data available on yield increases from citrus nematode control in various citrus-growing countries suggest a world average range of 20 to 30% increase in citrus yield (Harris, 1983; Heald and O'Bannon, 1994). Stansly and Rouse (1994) observed significant improvement in yield, but not juice quality. An increase in fruit size for the first year and significant yield increases in the second year of aldicarb application was also observed by Wheaton *et al.* (1985). Yield increases are mainly caused by an increase in fruit size (Philis, 1995; McLure and Schmitt, 1996). Soil applications of K₂SO₄ in combination with aldicarb significantly increased the level of potassium in leaves, and fruit size of 'Valencia' orange tree growing on soils previously planted to citrus in South Africa (Fouche *et al.*, 1977). Harris (1983) found residues of aldicarb in the fruit pulp, juice and rind of 'Valencia' orange trees eight months after two and three applications of 8 kg/ha making late applications of aldicarb very risky.

Phytophthora

Phytophthora parasitica reduces fibrous root density of mature trees sufficiently to affect crop yield by destroying feeder roots (Duncan *et al.*, 1993; Ohr and Menge, 1998). If the destruction of feeder roots occurs faster than their regeneration, the uptake of water and nutrients will be severely limited, and stored reserve levels will be depleted (Ohr and Menge, 1998). Leaves turn light green or yellow and may drop depending on the amount of infection (Ohr and Menge, 1998). The symptoms described are typical but not



diagnostic, as they could result from other causes as well and may even occur without inducing obvious aboveground symptoms.

Yield and total soluble solids per hectare where increased at sites treated with soil applications of metalaxyl due to reduction of infection and increase of feeder root densities (Timmer *et al.*, 1989). A multiple-year treatment program with fosetyl-Al or metalaxyl resulted in significantly healthier tree canopies and higher root densities compared to non-treated trees; however, the population densities of *P. citrophthora* and *P. parasitica* did not differ significantly when non-treated trees were compared to those receiving fungicide treatments (Matheron *et al.*, 1997).

Conclusion

The fact is that there are a variety of factors that influence fruit quality of which only a few have been discussed in the above sections. These factors can be divided into two groups namely those that can be controlled and those that we have no control over. Careful consideration should thus be taken when deciding on planting new orchards to combine factors conducive to high quality. For existing orchards, the focus to increase fruit quality can only be placed on factors that can be manipulated. All factors can be manipulated; the only question is the cost thereof.

References

- AGELE, S.O., IREMIREN, G.O. and OJENIYI, S.O., 2000a. Effects of plant density and mulching on the performance of late season tomato (*Lycopersicon esculentum L.*) in southern of Nigeria. *J. Agric. Sci.* **133**, 397-402.
- AGELE, S.O., IREMIREN, G.O. and OJENIYI, S.O., 2000b. Effects of tillage and mulching on the growth, development and yield of late season tomato

115942296 615362474



(Lycopersicon esculentum L.) in the humid south of Nigeria. J. Agric. Sci. 134, 55-59.

- ALEXANDER, C.J., 1996. Evaluation of five citrus cultivars on minneola x Trifoliate and other rootstocks in the Sundays River Valley, South Africa. *Proc. Int. Soc. Citric.* 1, 100-102.
- AL-JALEEL, A. and WILLIAMSON, J.G., 1993. Effect of soil temperature and forcing method on scion budbreak and growth of citrus nursery trees. *Proc. Fla. State Hort. Soc.* **106**, 62-64.
- AL-QASEM, M.S. and ABU-GHARBIEH, W.I., 1995. Occurrence and distribution of the citrus nematode (*Tylenchulus semipenetrans*) in Jordan. *Nematol. Mediterr.* 23, 335-339.
- ANDERSON, C.M. and BEñATENA, H.N., 1996. Behaviour of twelve orange cultivars on six rootstocks in Argentina. *Proc. Int. Soc. Citric.* **1**, 103-108.
- ANON, 1997a. Climatic requirements. Chapter 2, 1-26. Citrus Production Guidelines Part 1. Outspan International Ltd., South Africa.
- ANON, 1997b. Rootstock selections. Chapter 6, 1-27. Citrus Production Guidelines Part 1. Outspan International Ltd., South Africa.
- BACON, P., 1974. More fruit with polyethylene mulch. Agric. Gaz. N. S. W. 85, 47.
- BAIN, J.M., 1958. Morphological, anatomical, and physiological changes in the developing fruit of the 'Valencia' orange, C. sinensis (L.) Osbeck. Aust. J. Bot. 6, 1-24.
- BARTHOLOMEW, E.T., SINCLAIR, W.B. and HORSPOOL, R.P., 1950. Freeze injury and subsequent seasonal changes in 'Valencia' oranges and grapefruit. *Calif. Agric. Exp. Stat. Bull.* **719**, 1-47.
- BITTERS, W.P., 1961. Physical characteristics and chemical composition as affected by scions and rootstocks. Chapter 3, 56-95. In: W.B. SINCLAIR (ed.), The Orange: Its Biochemistry and Physiology. University of California, Division of Agricultural Sciences, Berkley, USA.
- BULLOCK, R.C. and PELOSI, R.R., 1995. Influence of temik (aldicarb) placement for production of 'Marsh' grapefruit in a bedded grove. *Proc. Fla. State Hort. Soc.* **108**, 122-125.
- CASTLE, W.S. and BALDWIN, J.C., 1996. Tree survival in long-term citrus rootstock field trials. *Proc. Fla. State Hort. Soc.* **108**, 73-77.



- CASALE, W.L., MINASSIAN, V.M., MENGE, J.A., LOVATT, C.J., POND, E., JOHNSON, E. and GUILLEMET, F., 1995. Urban and agricultural wastes for use as mulches on avocado and citrus and for delivery of microbial biocontrol agents. J. Hort. Sci. 70, 315-332.
- CHEN, C.S., 1990. Models for seasonal changes in °Brix and ratio of citrus fruit juice. *Proc. Fla. State Hort. Soc.* **103**, 251-255.
- COHEN, E., 1988. The chemical composition and sensory flavour quality of 'Mineola' tangerines. Part 1. Effect of fruit size and within tree position. J. Hort. Sci. 63, 175-178.
- CRUSE, R.R., WIEGLAND, C.L. and SWANSON, W.A., 1982. The effects of rainfall and irrigation management on citrus juice quality in Texas. J. Amer. Soc. Hort. Sci. 107, 767-770.
- DEIDDA, P., FILIGHEDDU, M.R. and DETTORI, S., 1992. Progress report on the influence of irrigation system on yield and fruit quality in 'Valencia' orange (*Citrus sinensis* (L.) Osbeck). *Proc. Int. Soc. Citric.* 2, 643-645.
- DEVLIN, R.M., 1975. Absorption and translocation of water. Chapter 5, 90-109. Plant physiology. University of Massachusetts. D. Van Nostrand Company.
- DUNCAN, L.W. and EISSENSTAT, D.M., 1993. Response of *Tylenchulus* semipenetrans to citrus fruit removal: Implications for carbohydrate competition, J. Nematol. 25, 7-14.
- DUNCAN, L.W. and EL-MORSHEDY, M.M., 1996. Population changes of *Tylenchulus semipenetrans* under localised versus uniform drought in the citrus root zone. *J. Nematol.* 28, 360-368.
- DUNCAN, L.W., GRAHAM, J.H. and TIMMER, L.W., 1993. Seasonal patterns associated with *Tylenchulus semipenetrans* and *Phytophthora parasitica* in the citrus rhizoshpere. *Phyt.* 83, 573-581.
- DUNCAN, L.W., INSERRA, R.N. and O'BANNON, J.H., 1994. Reproduction of a Florida population of *Tylenchulus semipenetrans* on resistant citrus rootstocks. *Plant Dis.* **78**, 1067-1071.
- DU PLESSIS, S.F. and KOEN, T.J., 1988. The effect of N and K fertilisation on yield and fruit size of 'Valencia'. Proc. VIth Int. Citrus Congr. 2, 663-672.



- ECONOMIDES, C. V. and GREGORIOU, C., 1993. Growth, yield, and fruit quality of nucellar frost 'Marsh' grapefruit on fifteen rootstocks in Cyprus. *J. Amer. Soc. Hort. Sci.* **118**, 326-329.
- EL-SHAZLY, S.M., ALCARAZ, C.F. and CARPENA, O., 1992. Effect of some citrus rootstocks on leaf mineral contents of young and adults lemon trees. *Proc. Int. Soc. Citric.* 1, 275-279.
- FALLAHI, E. and MOON, J.W., 1989. Fruit quality and mineral nutrient from exposed verses internal canopy positions of four citrus varieties. J. Plant Nutr. 12, 523-534.
- FISHER, M., GOLDSCHMIDT, E.E. and MONSELISE, S.P., 1983. Leaf area and fruit size on girdled grapefruit branches. J. Amer. Soc. Hort. Sci. 108, 218-221.
- FOUCE, P.S., BESTER, D.H. and VELDMAN, G.H., 1977. The influence of potassium applications and nematicides on the potassium nutrition of 'Valencia' orange trees on replant citrus soils. J. Amer. Soc. Hort. Sci. 102, 546-547.
- GARDNER, F.E., 1969. A study of rootstock influence on citrus fruit quality by fruit grafting. *Proc. Int. Citrus Symposium* **1**, 359-364.
- GEORIGIOU, A., 2000. Performance of 'Nova' mandarin on eleven rootstocks in Cyprus. *Scientiae Hort.* 84, 115-126.
- GEORIGIOU, A. and GREGORIOU, C., 1999. Growth, yield and fruit quality of 'Shamouti' orange on fourteen rootstocks in Cyprus. *Scientiae Hort.* **80**, 113-121.
- GINESTAR, C. and CASTLE, J.R., 1996. Responses of young Clementine citrus trees to water stress during different phenological periods. J. Hort. Sci. 71, 551-559.
- GOLDSCHMIT, E.E., 1999. Carbohydrate supply as a critical factor for citrus fruit development and productivity. *HortScience* **34**, 1020-1024.
- GREEN, B.A. and GERBER, J.F., 1967. Radiant energy distribution in citrus trees. J. Amer. Soc. Hort. Sci. 90, 77-81.
- GRIERSON, W. and TING, S.V., 1978. Quality control of fruit and products. Proc. Int. Soc. Citric. 1, 21-27.



HALL, A.E., MOHAMED M.A.K., and ASBELL, C.W., 1977. Air and soil temperature effects on flowering of citrus. J. Amer. Soc. Hort. Sci. 102, 261-263.

P Max Turks Charles 3

- HARRIS, A.R., 1983. Effects of granular nematicides on 'Valencia' orange trees infested with *Tylenchulus semipenetrans*. Aust. J. Exp. Agric. Animal Husb. 23, 99-102.
- HEALD, C.M. and O'BANNON, J.H., 1994. Citrus declines caused by nematodes in Florida v. slow decline. Florida Department of Agricultural Consumer Services, Division of Plant Industry, Gainesville, Florida.
- HOWIE, H. and LLOYD, J., 1989. Response of orchard 'Washington Navel' orange, *Citrus sinensis* (L) Osbeck to saline irrigation water. Part 2: Flowering, fruit set and fruit growth. *Aust. J. Agric. Res.* 40, 371-380.
- HUTTON, R.J. and LANDSBERG, J.L., 2000. Temperature sums experienced before harvest partially determine the post-maturation juicing quality of oranges grown in the Murrumbidgee Irrigation Areas (MIA) of New South Wales. J. Sci. Food Agric. 80, 275-283.
- JONES, W.W., 1961. Environmental and cultural factors influencing the chemical composition and physical characters. Chapter 2, 25-55. In: W.B. SINCLAIR (ed.), The Orange: Its Biochemistry and Physiology. University of California, Division of Agricultural Sciences, Berkley, USA.
- JONES, W.W., EMBLETON, T.W. and CREE, C.B., 1962. Temperature effects on acid, brix in 'Washington navel' oranges. *Calif. Citrogr.* 2, 132-134.
- KASPERBAUER, M.J., 2000. Strawberry yield over red versus black plastic mulch. Crop Sci. 40, 171-174.
- KENDER, W.J. and HARTMOND, U., 1999. Variability in detachment force and other properties of fruit within orange tree canopies. *Fruit Var. J.* 53, 105-109.
- KETCHIE, D.O., 1969. The effect of high temperature on citrus. Proc. Ist Int. Citrus Congr. 1, 267-270.
- KHAIRAI, M.M.A. and HALL, A.E., 1976. Effects of air and soil temperatures on vegetative growth of citrus. J. Amer. Soc. Hort. Sci. 101, 337-341.
- KOCH, K.E., 1984a. Translocation of photosynthetic products from source leaves to aligned juice segments in citrus fruit. *HortScience* **19**, 260-261.



- KOCH, K.E., 1984b. The path of photosynthate translocation into citrus fruit. *Plant Cell Environ.* **7**, 647-653.
- KURIYAMA, T., SHIMOOSAKO, M., YOSHIDA, M. and SHIRAISHI, S., 1981. The effect of soil moisture on the fruit quality of satsuma mandarin (*Citrus unshiu* Marc.). *Proc. Int. Soc. Citric.* 2, 524-527.
- LENZ, F., 1969. Effects of day length and temperature on the vegetative and reproductive growth of 'Washington navel' orange. *Proc. Ist Int. Citrus Symp.* 1, 333-338.
- LE ROUX, H.F., WEHNER, F.C., KOTZÉ, J.M. and GRECH, N.M., 1991. Combining fosetyl-Al trunk injection or metalaxyl soil drenching with soil application of aldicarb for control of citrus decline. *Plant Dis.* **75**, 1233-1236.
- LE ROUX, H.F., 1995. Control of the citrus nematode in South Africa. Ph.D. dissertation, Department of Microbiology and Plant Pathology, University of Pretoria, South Africa.
- LEVY, Y., SHALHEVET, J. and BIELARAI, H., 1979. Effect of irrigation regime and water salinity on grapefruit quality. J. Amer. Soc. Hort. Sci. 104, 356-359.
- LIAKATAS, A., CLARK, J.A. and MONTEITH, J.L., 1986. Measurements of the heat balance under plastic mulches. Part 1. Radiation balance and soil and soil heat flux. J. Agric. For. Meteorol. **36**, 227-239.
- LUCK, R.F., MORSE, J.G. and GUMPF, D.J., 1996. California, United States. Part 2, 257-270. In: MORSE, J.G., LUCK, R.F. and GUMPF, D.J. (eds), Citrus pests and their control in the Near East. FAO Plant Production and Protection Paper, **135**.
- MATAA, M., TOMINAGA, S. and KOZAKI, I., 1998. The effect of girdling on carbohydrate contents and fruiting in 'Ponkan' mandarin (*Citrus reticulata* Blanco). Scientiae Hort. **73**, 203-211.
- MATERECHERA, S.A. and MEHUYS, G.R., 1991. Organic manure additions and the leaf water potential and yield of barley. *Plant Soil*, **138**, 239-246.
- MATHERON, M.E., PORCHAS, M. and MATEJKA, J.C., 1997. Distribution and seasonal population dynamics of *Phytophthora citrophthora* and *P. parasitica* in Arizona citrus orchards and effect of fungicides on tree health. *Plant Dis.* 81, 1384-1390.



McANENEY, K.J., RICHARDSON, A.C., ASTILL, M.S. and ANDERSON, P.A., 1995. The inscrutable mandarin. *Agric. For. Meteorol.* **75**, 71-84.

McCLURE, M.A. and SCHMITT, M.E., 1996. Control of citrus nematode. *Tylenchulus semipenetrans*, with cadusafos. J. Nematol. 28, 624-628.

MENDEL, K., 1969. The influence of temperature and light on the vegetative development of citrus trees. *Proc. Ist Int. Citrus Symp.* **1**, 259-265.

MILLER, J.E., 1990. Nutritional and physiological aspects of 'Valencia' orange fruit growth. MSc dissertation, Department of Horticultural Sciences, University of Natal, South Africa.

MOHAMMAD, P., SHIRAISHI, M. and KOIKE, S., 1996. Morphological deformations of satsuma mandarin roots under high temperature and limited soil moisture. *Proc. Int. Soc. Citric.* **2**, 1033-1037.

- MONTEVERDE, E.E., REYES, F.J., LABOREM, G. and RUIZ, J.R., 1988. Citrus rootstocks in Venezuela: Behaviour of 'Valencia' orange on ten rootstocks. *Proc. Vlth Int. Citrus Congr.* 1, 47-55.
- MURARO, R.P., CASTLE, W.S., WHEATON, T.A., WHITNEY, J.D. and TUCKER, D.P.H., 1996. An analysis of how planting density and rootstock vigour affect the economic performance of 'Valencia' trees. *Proc. Fla. State Hort. Soc.* **108**, 160-164.
- NILES, R.K., FRECKMAN, D.W. and ROOSE, M.L., 1995. Use of trifoliate orange as comparative standard for assessing the resistance of citrus rootstocks to citrus nematode. *Plant Dis.* **79**, 813-818.
- NOLING, J.W., 1997. Nematode management in fruit and nut crops: Citrus. Florida Nematode Management Guide. Department of Entomology and Nematology, Florida Co-operative Extension Service, Institute of Food and Agricultural Sciences, University of Florida.
- OBREZA, T.A. and ROUSE, R.E., 1993. Fertilizer effects on early growth and yield of 'Hamlin' orange trees. *HortScience* **28**, 111-114.

OLSZYK, D.M., KATZ, G., MORRISON, C.L., DAWSON, P.S., WOLF, J., GOCHA, I. and THOMPSON, C.R., 1990. 'Valencia' orange fruit yield with ambient oxidant or SO₂ exposures. J. Amer. Soc. Hort. Sci. **115**, 878-882.

OHR, D.H. and MENGE, J.A., 1998. Phytophthora root rot. UC IPM Pest Management Guidelines: Citrus. UC Riverside, UC DANR Publication, 3339.



- PENG, Y.H. and RABE, E., 1996. Effect of summer trunk girdling on fruit quality, maturation, yield, fruit size and tree performance in 'Mihowase' satsumas. J. Hort. Sci. 71, 581-589.
- PHILIS, J., 1995. An up-dated list of plant parasitic nematodes from Cyprus and their economic importance. *Nematol. Mediterr.* 23, 307-314.
- PORRAS, I., CARCÍA, A., GARCÍA-LEGAZ, M.F. and ORTIZ MARCIDE, J.M., 1992. Evolution of fruit and juice parameters during the maturation of grapefruit (*C. paradisi* Macf.). *Proc. Int. Soc. Citric.* **1**, 417-419.
- RADOGNA, L., GERACI, G. and GIUFFRIDA, A., 1992. Comparison of rootstocks for a nucellar line of 'Washington Navel' orange. *Proc. Int. Soc. Citric.* 1, 240-243.
- REDDY, P.P., RAO, M.S. and NAGESH, M., 1996. Management of the citrus nematode *Tylenchulus semipenetrans*, by intergration of *Trichoderma harzianumi* with oil cakes. *Nematol. Mediterr.* 24, 265-267.
- REITZ, H.J. and SITES, J.W., 1948. Relation between position on tree and analysis of citrus fruit with special reference to sampling and meeting internal grades. *Proc. Fla. State Hort. Soc.* **54**, 80-90.
- RICHARDSON, A.C. and MOONEY, P.A., 1992. Effect of modified soil and canopy temperatures on Satsuma mandarin. *Proc. Int. Soc. Citric.* 1, 435-438.
- RICHARDSON, A.C. and MOONEY, P.A., 1992. Effect of modified soil and canopy temperatures on satsuma mandarin. *Proc. Int. Soc. Citric.* 1, 435-438.
- RITZINGER, C.H.S.P., McSORLEY, R. and GALLAHER, R.N., 1998. Effect of *Meloidogyne arenaria* and mulch type on orka in microplot experiments. *J. Nematol.* **30**, 616-623.
- ROOSE, M. and KUPPER, R., 1992. Effects of citrus rootstock on freeze tolerance in California. *Proc. Int. Soc. Citric.* 1, 256-258.
- SANDBERG, T., 1999. Deal nematodes a blow with killer fungus. Farmers Weekly, 12, 64-67.
- SCHROTH, G., ZECH, W. and HEIMANN, G., 1992. Mulch decomposition under agroforestry conditions in a sub-humid tropical savannah processes and influence of perennial plants. *Plant Soil* **147**, 1-11.



- SHALHEVET, J. and LEVY, Y., 1990. Citrus trees. Chapter 32, 951-985. In: B.A. STEWART and D.R. NIELSEN (eds). Irrigation of agricultural crops. Madison, Wisconsin, USA.
- SINCLAIR W.B., 1961. Principal juice constituents. Chapter 5, 131-160. In:
 W.B. SINCLAIR (ed.). The Orange: Its biochemistry and physiology.
 University of California, Division of Agricultural Sciences, Berkley, USA.
- SOSA, F., MENDT, R., AVILAN, L., GOMEZ, K. and OCHOA, F., 1992. Behaviour of limes and lemons budded on Volkamer lemon in Venezuela. *Proc. Int. Soc. Citric.* 1, 252-255.
- STANSLY, P.A. and ROUSE, R.E., 1994. Pest and yield response of citrus to aldicarb in a flatwoods grove. *Proc. Fla. State Hort. Soc.* **107**, 69-72.
- SYVERTSEN, J.P. and ALBRIGO, L.G., 1980. Some effects of grapefruit tree canopy position on microclimate, water relations, fruit yield and juice quality. J. Amer. Soc. Hort. Sci. 105, 454-459.
- SYVERTSEN, J.P. and SMITH, M.L., 1983. Environmental stress and seasonal changes in proline concentration of citrus tree tissues and juice. J. Amer. Soc. Hort. Sci. 108, 861-866.
- TADEO, J.L., ORTIZ, J.M. and ESTELLES, A., 1987. Sugar changes in clementine and orange fruit during ripening. J. Hort. Sci. 62, 531-537.
- TIMMER, L.W., SANDLER, H.A., GRAHAM, J.H. and ZITKO, S.E., 1989. Phytophthora feeder root rot of bearing citrus: Fungicide effects on soil populations of *Phytophthora parasitica* and citrus tree productivity. *Proc. Fla. State Hort. Soc.* **102**, 5-9.
- TUZCU, Ö., KAPLANKIRAN, M., DÜZENOGLU, S., BAHÇECI, I. and YESILIGLU, T., 1992. Effect of some citrus rootstocks on the yield and quality of the 'Washington Navel' orange variety in Adana (Turkey) conditions. *Proc. Int. Soc. Citric.* **1**, 270-274.
- TZUR, A., GOREN, R. and ZEHAVI, U., 1992. Carbohydrate metabolism in developing citrus fruits. *Proc. Int. Soc. Citric.* **1**, 405-411.
- VAN NOORT, G., 1969. Determining the potential production of citrus trees in a given environment. *Proc. Ist Int. Citrus Congr.* **1**, 345-350.
- WALKER, G.E. and MOREY, B., 1996. Control of nematodes and root rot fungi in citrus. S. Aust. Res. Dev. Inst. 96.



WALKER, G.E. and MOREY, B.G., 1999. Effects of chemicals and microbial antagonists on nematodes and fungal pathogens of citrus roots. Aust. J. Exp. Agric. 39, 629-637.

Tomated Table Theory Commo-

WALLERSTEIN, I., GOREN, R. and BEN-TAL, Y., 1978. Effect of ringing on root starvation in sour orange seedlings. J. Hort. Sci. 53, 109-113.

- WESTERDAHL, B.B., 1997. UC IPM Pest management guidelines: Citrus.U.C. Kordia, Plant Pathology, UC Davis. UC DANR Publication, 3339.
- WHEATON, T.A., CHILDERS, C.C., TIMMER, L.W., DUNCAN, L. W. and NIKDEL, S., 1985. Effects of aldicarb on yield, fruit quality, and tree condition on Florida citrus. *Proc. Fla. State Hort. Soc.* **98**, 6-10.
- WHEATON, T.A., CASTLE, W.S. and WHITNEY, J.D., 1990. A high density planting. Proc. Fla. State Hort. Soc. 103, 55-59.
- WIDODO, S.E., SHIRAISHI, M. and SHIRAISHI, S., 1996. On the interpretation of °Brix value for the juice of acid citrus. J. Sci. Food Agric. 71, 537-540.
- WRIGHT, G.C. and AUBERT, B., 1999. Early results of scion and rootstock trials for lemon in Arizona. Proc. Vth World Congr. Int. Soc. Citrus Nurserymen 2, 231-239.
- YMANISHI, O.K., 1995. Trunk strangulation and winter heating effects on fruit size, internal quality and maturation of 'Tosa Buntan' pummelo grown in a plastic house. J. Hort. Sci. 70, 65-74.
- YAMANISHI, O.K. and HASEGAWA, K., 1995. Trunk strangulation responses to the detrimental effect of heavy shade on fruit size and quality of 'Tosa Buntan' pummelo. J. Hort. Sci. 70, 875-887.
- YAKUSHIJI, H., MORINAGA, K. and NONAMI, H., 1998. Sugar accumulation and partitioning in Satsuma mandarin tree tissues and fruit response to drought stress. J. Amer. Soc. Hort. Sci. 123, 791-726.
- YAKUSHIJI, H., NONAMI, H., FUKUYAMA, T., ONO, S., TAKAGI, N. and HASHIMOTO, Y., 1996. Sugar accumulation enhanced by osmoregulation in Satsuma mandarin fruit. J. Amer. Soc. Hort. Sci. 121, 446-472.
- ZHANG, L., SHEN, G., ZHANG, J. and CHEN, H., 1992. Study of the law of orange fruit growth and development and the influence of meteorological factors. *Proc. Int. Soc. Citric.* 1, 432-434.



ZERKI, M., 2000. Citrus rootstock affect scion nutrition, fruit quality, growth, yield and economic return. *Fruits – Paris*, **55**, 231-239.



Chapter 3

INFLUENCE OF ON TREE FRUIT POSITION AND GIRDLING ON INTERNAL QUALITY OF 'VALENCIA' ORANGE FRUIT

Abstract

During the 1999 season the internal quality of 'Valencia Late' orange was investigated with regard to fruit position and exposure in the canopy and the effects of winter girdling of branches. Fruit at shoulder height from northern and southern exposed positions were sampled during maturation. Fruit from eastern and western exposed positions were sampled on the crown while shaded fruit were sampled from bottom, inner canopy positions. Fruit from exposed canopy positions generally had higher soluble solids while no real differences were found for soluble solids per metric ton. Girdling of branches late in the season did not improve soluble solids. Quadratic trends were best fitted to the data in this study indicating an increase of soluble solids over the season peaking and then decreasing. CARL Pasta (Tenta)



Introduction

Pronounced differences in fruit quality have been shown to be related to the position of the fruit on the tree (Reitz and Sites, 1948; Syvertson and Albrigo, 1980; Syvertsen and Smith, 1983; Cohen, 1988; Fallahi and Moon, 1989). Reitz and Sites (1948) identified three factors affecting the soluble solid content of 'Valencia' oranges according to fruit position in the tree canopy. Soluble solid content increased with height regardless of the direction of exposure to light; outside, canopy and inside fruit decreased in soluble solid content respectively; and that soluble solid values are related to the direction of light exposure.

Girdling treatments have been applied in citrus production mainly to increase the quality of fruit under various environmental constraints (Fisher *et al.*, 1983; Yamanishi, 1995; Yamanishi and Hasegawa, 1995; Peng and Rabe, 1996, Mataa *et al.*, 1998). However, the productivity and tree responses to girdling depend on many factors such as girdling date, procedure and techniques, cultivar and variation in climate (Peng and Rabe, 1996).

The aims of this study was firstly to confirm that a considerable amount of variation among individual fruits can be related to the position of the fruit on the tree, and secondly to investigate the effect of branch girdling on internal fruit quality during the fruit maturation period.

Materials and Methods

Characteristics of the experimental plot

The study was conducted during 1999 in two separate orchards. The experimental sites consisted of 'Valencia' (*Citrus sinensis* (L.) Osb.) orange trees grafted on Rough lemon (*C. limon* (L.) Burm. f.) rootstock. The orchards were planted in 1987 and situated in the North West Province, near Brits (25°S 27°E, 1107 m.a.s.l.) in South Africa. The orchards were selected on the



basis of previous seasons production in soluble solids per metric ton. The first (300 trees / ha) having a history of high and the second (1 600 trees / ha) of low soluble solids per metric ton. Fruit from northern and southern canopy positions were sampled from trees spaced 5.8 m apart within rows and 5.8 m between rows (300 trees / ha). Fruit from heavily shaded interior as well as, top eastern and western positions of canopies were sampled from trees spaced 2 m apart within rows and 3 m between rows (1 600 trees / ha). Healthy vigorous trees, uniform in canopy size for each spacing, were included in the trial design. Commercial orchard practices were maintained throughout the duration of the trials.

Treatment details

Branches used in the girdling treatments were selected with enough fruit to sustain consecutive sampling over the maturation period. Girdling (7/6/1999) was carried out using a budding knife by making a single cut through the bark of ca. 1 mm effective width around selected branches according to the method of Peng and Rabe (1996) used for girdling of main trunks. No bark strip was removed and no wood layer was damaged. Fruit from ungirdled branches served as controls.

Fruit quality determinations

Fruit were picked from control and girdled branches, and consisted of three fruit per treatment replica. Fruit from northern and southern exposures were picked at shoulder height and for eastern and western exposures on the crown (top) position on the canopy. Shaded fruit were sampled from the inner core of the tree canopy. Fruit diameter and weight, juice weight, peel thickness and total soluble solids were measured throughout the season. Fruit were sectioned equatorally so that peel thickness could be measured with an electronic hand calliper and the juice extracted by hand with a Pineware CS2 citrus juicer. Total soluble solids were determined with a temperature-compensating digital refractometer (Palette PR-101) (Wardowski *et al.*, 1979). Soluble solids per metric ton were calculated by multiplying the juice percentage and soluble solids (°Brix) and dividing the result by 10.



Experimental design and statistical analysis

a Change I

Data was statistically analysed as ten randomised single tree replications with two treatments per canopy position. Polynomials were compared per group by using a program developed by Groeneveld (1970), by means of solving a polynomial. Significance (5% level) of a contrast between any two polynomials was expressed in terms of the independent variables. The observation range was computed as days after 1 April 1999. Polynomials of the first degree are known as linear trends and that of the second degree as quadratic trends.

Results

Soluble solids. As depicted in Figure 3.1, fruit on the external northern side of trees tended to have higher soluble solid concentrations over most of the season. Values were comparable at 184 days after 1 April (normal harvest period). For fruit from the northern exposure a quadratic trend was best fitted while for fruit from the southern exposure a linear trend was found. Thus, fruit from the southern exposures mature at a slower rate than fruit from northern exposures but that by the end of the maturation period, the soluble solid contents are comparable. Both were significant over the maturation period.

Fruit sampled from heavily shaded positions in the canopy core were significantly lower in soluble solid concentration than found for fruit in top external exposures (Figure 3.2). Quadratic trends displayed in Figure 3.2 indicate significant increase in soluble solids up to 142 days after 1 April 1999 where after the concentration of soluble solids in the juice decreased for all canopy positions.

Fruit from northern and southern ungirdled and girdled branches indicated a trend for higher values for control fruit over most of the maturation period (Figure 3.3a and b). Linear trends were best fitted to fruit from northern



girdled, southern and southern girdled treatments. Girdled branches at the top eastern and western sides of the canopy did not significantly increase the concentration of soluble solids above that of control fruit (Figure 3.3c and d). On both exposures fruit from ungirdled control branches indicated higher values. For top eastern and western ungirdled and girdled branches, the soluble solid concentration followed a significant quadratic trend.

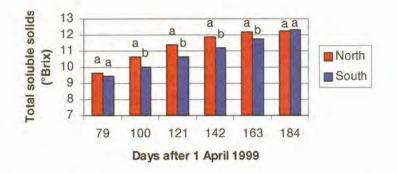


Figure 3.1 Seasonal changes in total soluble solids of 'Valencia Late' orange fruit as influenced by northern and southern canopy positions in the Brits production area (300 trees / ha). Means with different letters in each series differ significantly at 5% level.

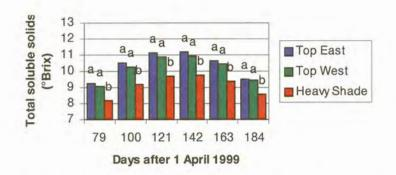


Figure 3.2 Seasonal changes in total soluble solids of 'Valencia Late' orange fruit as influenced by position on the canopy in the Brits production *area* (1 600 trees / ha). Means with different letters in each series differ significantly at 5% level.

Soluble solids per metric ton. In Figure 3.4 no significant trend was found with regard to differences between fruit from northern and southern



canopy exposures. For both northern and southern exposures significant quadratic trends over the maturation period were observed.

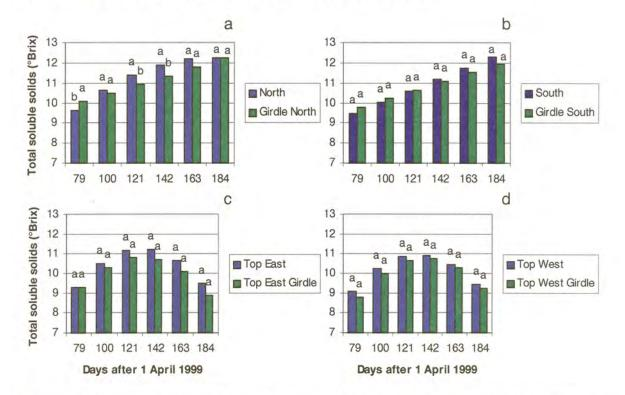


Figure 3.3 Seasonal changes in soluble solids for 'Valencia Late' orange fruit from control and girdled branches on northern (a), southern (b), eastern (c) and western (d) positions on tree canopies in the Brits production area. Means with different letters in each series differ significantly at 5% level between exposures for single dates.

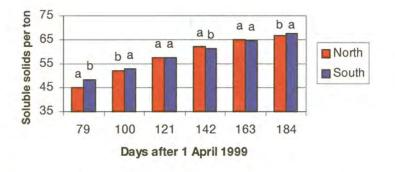


Figure 3.4 Seasonal changes in total soluble solids per metric ton of 'Valencia Late' orange fruit as influenced by northern and southern canopy positions in the Brits production area (300 trees / ha). Means with different letters in each series differ significantly at 5% level between exposures

Fruit from the top eastern position of the canopy had the highest soluble solid content per ton (Figure 3.5). A similar quadratic trend was followed over the



season as found in Figure 3.2. Fruit from top western canopy positions followed a linear trend continuing to increase after the soluble solids per ton in fruit from top eastern and shaded fruit had started to decrease.

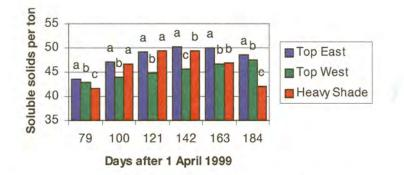


Figure 3.5 Seasonal changes in total soluble solids per metric ton of 'Valencia Late' orange fruit as influenced by position on the canopy in the Brits production area (1 600 trees / ha). Means with different letters in each series differ significantly at 5% level between exposures for single dates.

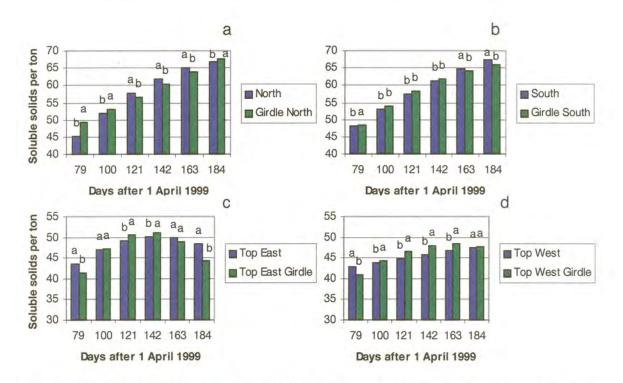


Figure 3.6 Seasonal changes in soluble solid per metric ton for 'Valencia Late' orange fruit from control and girdled branches on northern (a), southern (b), eastern (c) and western (d) positions on tree canopies in the Brits production area. Means with different letters in each series differ significantly at 5% level between exposures for single dates.



No definite trends were displayed for girdling treatments on northern and southern canopy exposures (Figure 3.6a and b). Fruit from northern girdled branches indicated a linear trend, overtaking values for northern control fruit (quadratic trend) after 163 days. Girdled treatments significantly increased the soluble solids per ton for top exposed branches over most of the maturation period (Figure 3.6c and d).

Discussion

The second secon

Fruit sampled from various canopy positions and light exposures confirmed findings of Reitz and Sites (1948), Syvertsen and Smith (1983), Cohen (1988) and Fallahi and Moon (1989). The linear trend fitted to the soluble solid content in southern fruit (Figure 3.1) would seem to indicate that these fruit are still to reach a peak already reached by the more mature fruit on the northern side also found by Cohen (1988). Cohen's (1988) suggestion that the fruit from warmer exterior or upper parts of the tree are more mature than those from cooler, interior or lower parts of the tree, is probably related to microclimate conditions such as the amount of light and higher temperatures to which canopies are exposed. The practical implication of this information lies in the exposure of as much of the leaf area as possible by pruning windows in the canopy for increased light penetration.

Variation in soluble solid content of fruit from top eastern and western, and heavily shaded canopy positions (Figure 3.2) correspond with findings of Reitz and Sites (1948) who discovered a trend to higher soluble solids in the top of the tree as compared to the lower parts. Fallahi and Moon (1989) suggested that higher CO₂ assimilation rates, higher leaf to fruit ratio, and efficient transport of photosynthetic products to fruit in external canopy positions; and / or that fruit from internal canopy positions are closer to the main limbs (main xylem tissues) may receive more water, resulting in more dilution in soluble solids compared to external fruit, might account for the higher soluble solids of fruit from external canopy positions. Temperatures of sun-exposed leaves are



usually above air temperature while 90% of irradiance on a clear day is absorbed in the outer 1 m of canopy depth of a mature orange tree (Syvertsen and Lloyd, 1994). It can then further be understood that the core temperature of the canopy is cooler and that temperature driven metabolic processes proceed at slower rates (Sinclair, 1961) as compared to external canopy positions in accumulating soluble solids in fruit.

The influence of fruit position seemed to have little influence on the soluble solid content per metric ton contradictory to soluble solid content. As juice percentage has an appreciable influence on the soluble solid content per metric ton, it can be suggested that the juice percentage of fruit from southern fruit had higher values than those from northern positions (Figure 3.4). Further more, reasons for significant lower soluble solids per metric ton for fruit at top, exposed western positions (Figure 3.5) can be proposed by the same explanation that juice percentage was lower in comparison to other exposures. In the southern hemisphere, north-western exposures are generally regarded as being the hottest sides of trees leading to an increase in temperature and a decrease in humidity if all other variables kept constant. As the evaporative demand increases, an increase in vapour pressure deficit occurs between the inside and outside of citrus leaves (Syvertsen and Lloyd, 1994). This in turn causes an increase in transpiration even if stomatal conductance decreases leading to more negative leaf water potentials (Syvertsen and Lloyd, 1994). It is thus suggested that the warmer exterior part of tree canopies might have lower juice percentages in fruit due to lower availability of water in the tree and therefore that higher rates of photosynthate translocation are found in these fruit due to active osmoregulation to maintain cell tugor (Yakushiji et al., 1996; Yakushiji et al., 1998). However, Reitz and Sites (1948) observed that the position of the fruit on the tree had little if any effect on the percentage juice in the fruit.

The effects of girdling treatments have been widely studied (Fisher *et al.*, 1983; Yamanishi, 1995; Yamanishi and Hasegawa, 1995; Peng and Rabe, 1996, Mataa *et al.*, 1998). Results in this study indicated no practical increase in soluble solids also found by Mataa *et al.* (1998). This is possibly due to the



late application of girdling treatments not allowing enough time to get a significant response. Work based on girdled branched is also not identical to data obtained from entire trees. One major difference is the lack of strong alternative sink systems such as the stem and roots (Fisher *et al.*, 1983).

That fruit position has an influence on the concentration of soluble solids has been confirmed. However, in all the literature reviewed and even in this study, no parallel studies of temperature and light intensities within canopy positions and exposures have accompanied these findings. These include several articles reviewed by Syvertsen and Lloyd (1994) with regard to the environmental physiology of citrus. Studies in this regard would be highly insightful.

References

- COHEN, E., 1988. The chemical composition and sensory flavour quality of 'Mineola' tangerines. Part 1: Effects of fruit size and within-tree position. J. Hort. Sci. 63, 175-178.
- FALLAHI, E. and MOON, J.W., 1989. Fruit quality and mineral nutrient from exposed verses internal canopy positions of four citrus varieties. J. Plant Nutr. 12, 523-534.
- FISHER, M., GOLDSCHMIDT, E.E. and MONSELISE, S.P., 1983. Leaf area and fruit size on girdled grapefruit branches. J. Amer. Soc. Hort. Sci. 108, 218-221.
- GROENEVELD, H.T., 1970. Method for testing contrasts among polynomials. Agro. Chemo. Physica. 2, 47-52.
- MATAA, M., TOMINAGA, S. and KOZAKI, I., 1998. The effect of time of girdling on carbohydrate contents and fruiting in Ponkan mandarin (*Citrus reticulata* Blanco). *Scientiae Hort.* **73**, 203-211.
- PENG, Y.H. and RABE, E., 1996. Effect of summer trunk girdling on fruit quality, maturation, yield, fruit size and tree performance in 'Mihowase' satsumas. J. Hort. Sci. 71, 581-589.



- REITZ, H.J. and SITES, J.W., 1948. Relation between position on tree and analysis of citrus fruit with special reference to sampling and meeting internal grades. *Proc. Fla. State Hort. Soc.* 54, 80-90.
- SINCLAIR, W.B., 1961. Principal juice constituents. Chapter 5, 113-160. In:
 W.B. SINCLAIR (ed.). The Orange: Its biochemistry and physiology.
 University of California, Division of Agricultural Sciences, Berkley, USA.
- SYVERTSEN, J.P. and ALBRIGO, L.G., 1980. Some effects of grapefruit tree canopy position on microclimate, water relations, fruit yield and juice quality. J. Amer. Soc. Hort. Sci. **105**, 454-459.
- SYVERTSEN, J.P. and SMITH, M.L., 1983. Environmental stress and seasonal changes in proline concentration of citrus tree tissues and juice. *J. Amer. Soc. Hort. Sci.* **108**, 861-866.
- SYVERTSEN, J.P. and LLOYD, J., 1994. Citrus. Chapter 4, 65-99. In: B. SCHAFFER and P.C. ANDERSON (eds), Handbook of environmental physiology of fruit crops, Volume 2: Sub-tropical and tropical crops. CRC Press, Inc., Florida, USA.
- WARDOWSKI, W., SOULE, J., GRIERSON, W. and WESTBROOK, G., 1979.
 Florida citrus quality test. University of Florida, USA. Coop. Ext. Serv. Bull.
 188.
- YAKUSHIJI, H., MORINAGA, K. and, NONAMI, H., 1998. Sugar accumulation and partitioning in satsuma mandarin tree tissues and fruit in response to drought stress. J. Amer. Soc. Hort. Sci. **123**, 719-726.
- YAKUSHIJI, H., NONAMI, H., FUKUYAMA, T., ONO, S., TAKAGI, N. and HASHIMOTO, Y., 1996. Sugar accumulation enhanced by osmoregulation in satsuma mandarin fruit. *J. Amer. Soc. Hort. Sci.* **121**, 466-472.
- YAMANISHI, O.K., 1995. Trunk strangulation and winter heating effects on fruit size, internal quality and maturation of 'Tosa Buntan' pummelo grown in a plastic house. *J. Hort. Sci.* **70**, 65-74.
- YAMANISHI, O.K. and HASEGAWA, K., 1995. Trunk strangulation responses to the detrimental effect of heavy shade on fruit size and quality of 'Tosa Buntan' pummelo. J. Hort. Sci. 70, 875-887.



Chapter 4

FRUIT CHEMICAL CHARACTERISTICS AS INFLUENCED BY SOIL AMENDMENTS IN TWO ORCHARDS

Abstract

Problems with marginal internal quality exists in the South African processing industry. Ten treatments were evaluated in two non-adjunct orchards primarily according to their improvement in soluble solids per metric ton and yield. For the first orchard treatments included were the placement of a white reflective plastic mulch, application of bark chip mulch, nitric acid for pH adjustment, aldicarb, metalaxyl, PI Plus and a combination of cow manure and Treatments for the second orchard included treatments of molasses. synthetic commercial as well as biological nematicides used individually and in combination with organic amendments. White reflective plastic increased yield and soluble solid production per hectare above control trees. Aldicarb increased fruit weight and kilogram soluble solids per metric ton. None of the other treatments lead to significant improvement of soluble solids per ton. The addition of organic mulch increased fruit size, soluble solids per metric ton and per hectare and yield although nematode counts were highly comparable with the control at harvest. In both treatments of bark chips and manure and molasses in single application, nematode counts were not significantly suppressed in comparison to the addition of aldicarb and PI Plus® in combination treatments. Fruit chemical characteristics were severely influenced by prevailing weather conditions experienced during September 2000. Harvest should thus be avoided after severe weather or stress extremes as the results in this study indicate that a financially viable level of soluble solids per metric ton was only again recovered after two weeks following the stress condition.



Introduction

A Mix Up

Throughout the literature reference is made to the effects of soil amendments on internal fruit quality (Materechera and Mehuys, 1991; Schroth *et al.*, 1992; Casale *et al.*, 1995; Walker and Morey, 1996; Agele *et al.*, 2000a; Agele *et al.*, 2000b), pests and diseases on root health and yield (Timmer *et al.*, 1989; Duncan *et al.*, 1993; Le Roux, 1995; Niles *et al.*, 1995; McClure and Schmitt, 1996; Matheron *et al.*, 1997; Noling, 1997; Westerdahl, 1997; Ohr and Menge, 1998). Seldom if ever, mention is made of the effects thereof on internal chemical characteristics of fruit from treated trees. Although the improvement of internal quality is a direct result of tree health status, chemical characteristics of citrus fruit are an indirect effect of applied soil amendments whether organic, synthetic or chemical.

The aim of this study was to investigate a range of organic, synthetic and chemical soil applications for the improvement of soluble solids per metric ton for the juicing industry.

Materials and methods

Characteristics of the experimental plot and surrounding area

The study was conducted during the 2000 and 2001 citrus seasons in two non-adjunct orchards of 2 ha each. The experimental sites consisted of 'Valencia' (*Citrus sinensis* (L.) Osb.) orange trees grafted on Rough lemon (*C. limon* (L.) Burm. f.) rootstock. Both orchards were planted in 1987 and situated in the North West Province, near Brits (25°S 27°E, 1107 m.a.s.l.) in South Africa. Trees were spaced 5.8 m apart within rows and 5.8 m between rows (300 trees / ha). Healthy vigorous trees, uniform in canopy size, were used in the trial designs. The second orchard was selected on the basis of proximity to the first, age of trees, and higher root nematode counts. In the first orchard drip irrigation was scheduled two times per week for five and four hours in the summer and winter respectively. Drippers delivered 8 L per hour





per tree. Nitrogen and phosphorus were delivered through the irrigation system at rates of 300 g urea and 250 g potassium chloride (20%) per tree per year. Soil applications of MAP consisted of 150 g per tree per year. Leaf applications of 1% oxifulvic acid (2%) (Enercom) were applied annually in September and December, and potassium nitrate (4000 g / 100 L) / urea combination as single application in November. In the second orchard micro irrigation was scheduled for once a week. Potassium nitrate was supplied through the irrigation system at 350 g per tree per year. Leaf applications of potassium nitrate (4000 g / 100 L) / urea combination were applied twice during November. For both orchards fertilisers were split over the recommended months by Central Agricultural Laboratories.

The general natural veld type and vegetation of the surrounding area consisted of tropical Bushveld of the Savannah biome (Anon, 2001). Soils in this area are generally regarded as being between 450 mm and 750 mm deep, with a clay percentage of 15 to 35%. Red, yellow and greyish, eutrophic soils with high base status are predominant, underlain by a plintic catena (Anon, 2001).

Treatment details

Orchard 1

Silex plastic (2 μ m) was applied in mid December 1999. The plastic consisted of black and white reversible sides. For purposes of this trial the white side faced upward (Figure 4.1b). The plastic was cut to the size of the drip line of each tree replica and holes punched for water infiltration. The rest of the treatments were applied early February 2000. Bark chips were applied as organic mulch at a rate of 0.5 m² per tree replica (Figure 4.1c). A litre of 60% nitric acid (HNO₃) was diluted with 150 L water per treatment replica in an attempt to lower the natural soil pH (water) of 7.1. The fourth and fifth treatments consisted of single applications of 300 g of aldicarb (temik) and metalaxyl (ridomil) respectively, per tree. The sixth treatment was a biological nematicide. PI Plus® was applied at the recommended rate of 4 kg per ha. Transmit Th Mic Theory Chipper's



PI Plus® applications were done twice during the season, the second application eight weeks after the first. The last treatment was a combination of cow manure and molasses. Three shovels of manure were applied together with 40 ml molasses diluted in water for even distribution for each tree repllica. The molasses was re-applied during the following spring.

Orchard 2

Bark chips, aldicarb, PI Plus®, and manure and molasses were applied as in Orchard 1. A combination treatment of aldicarb, manure, molasses and bark chips was also included into the trial. A second combination treatment consisted of PI Plus®, manure, molasses and bark chips. Application amounts were as for single treatments. The last treatment was a microbial soil inoculant claiming to promote plant root growth and decrease nematode populations. Biostart® was applied at the recommended rate of 1 L per ha per month. No applications were made during the cooler winter months of May, June and July.

All treatments were applied within the drip line of the trees. Control and treatment trees were subjected to normal commercial cultural practices. All trees in each orchard respectively were subjected to the same irrigation and fertilisation regimes throughout the duration of the trial period.

Soil samples and temperatures

Soil samples were taken at the onset of the study period and analysed for the conformation of *Tylenchulus semipenetrans* (Orchard 1 and 2) and *Phytophthora* (Orchard 1) present in the orchard according to the method applied by Duncan *et al.* (1994). Nematode populations were determined according to the centrifugal-flotation method of Jenkins (1964). *Phytophthora* presence was confirmed by applying the method used by Jeffers and Martin (1986) on PARPH selective media. Sampling was repeated at the end of July and at harvest. A pH-curve for soil from Orchard 1 was determined for application rates of nitric acid.



Soil temperatures in Orchard 1 were measured according to the method of Richardson and Mooney (1992). Shielded thermistors were used to monitor daily soil temperatures at reference, 10, 30 and 60 cm (Figure 4.2). Data was stored using a CR21X datalogger (Campbell Scientific Inc, Utah) at hourly intervals, during late May and June.

Fruit quality determinations

Fruit were picked from the northern, external position of the trees, at shoulder height and consisted of six fruit per treatment replica. Fruit diameter and weight, juice weight, rind thickness, total soluble solids and titratable acidity were measured every three weeks beginning in June (19/6), through July (10/7, 31/7), August (21/8), September (11/9) and early October (2/10), 2000 and August (21/8) and October (2/10) 2001. The results represented focus mainly on the 2000 season unless specified otherwise. Fruit were sectioned equatorally so that peel thickness could be measured with an electronic hand calliper and the juice extracted by hand with a Pineware CS2 citrus juicer. Total soluble solids were determined with a temperature-compensating digital refractometer (Palette PR-101) and titratable acidity by titration of a 10 ml aliquot of juice using 0.1N NaOH to an endpoint with phenolphthalein as an indicator (Wardowski *et al.*, 1979).

Yield

Individual tree yields were taken at the time of non-selective commercial picking at the beginning of October 2000. Yield was determined in kilogram per tree replica for each separate treatment.

Experimental design and statistical analyses

Data for each study was statistically analysed as a complete randomised block design with eight treatments and four, six-tree replicates. The data was tested for normality by a Proc Universate and variance analysis was performed using the GLM procedure of SAS (Statistical Analysis System) computer program (Anon, 1989). Means were compared according to a protected Fisher test at a 1 and 5% level of significance.






Figure 4.1 Applied treatments as discussed in Materials and methods. Bare soil as the control (a), white Silex plastic (b), and bark chips (c). Other treatments not represented in this figure were all applied within the drip line of tree canopies.




Figure 4.2 Representation of soil temperatures monitored during late May and June 2000 in Orchard 1. Temperature at soil surface and depths of 10, 30 and 60 cm were measured according to the modified method of Richardson and Mooney (1992). A Campbell Scientific datalogger was used to store data at hourly intervals.

Results

Orchard 1

There were no definite trends over sample dates with regard to the different treatments. Diameter, rind thickness, fresh weight, juice weight and juice percentage, were non-significant between applied treatments for the first four sample dates (Table 4.1). For the fifth and sixth sample dates, there were significant differences found between treatments with regard to the physical



characteristics. Total soluble solids, titratable acid and the solid to acid ratio were most significant during sample date three through five. For the purposes of this study the results and discussion will be limited to the chemical characteristics and only where of significance will physical parameters be discussed.

Soluble solids between treatments were significant only for the first (19/6), fourth (21/8) and fifth (11/9) sample dates (Figure 4.3). Fruit from the first sample date differed significantly only between the control and PI Plus treatments with the latter indicating higher soluble solid values. During the fourth sampling, fruit from the bark mulch, aldicarb and metalaxyl treatments were significantly higher when compared to the fruit from control trees. At this time control fruit were second lowest only to fruit from the pH treatment. Fruit from the fifth sampling were highly significant between treatments. Soluble solids were lowest for trees treated with nitric acid and aldicarb. Control fruit indicated the highest soluble solids with significantly lower differences for the bark mulch and metalaxyl treatments respectively. By harvest no significant differences were found among treatments.

Table 4.1 Significant differences between sample dates within treatments with regard to physical characteristics and chemical compositions analysed during the 2000 season. (P < 0.05 for significant and P < 0.01 for highly significant differences).

Sample No.	1	2	3	4	5	6
Sample Date	19/6	10/7	31/7	21/8	11/9	2/10
Diameter (mm)	ns	ns	ns	ns	*	*
Rind thickness (mm)	ns	ns	ns	ns	*	**
Fresh weight (g)	ns	ns	ns	ns	ns	*
Juice weight (g)	ns	ns	ns	ns	**	*
Percentage juice (%)	ns	ns	ns	ns	**	ns
TSS (°Brix)	*	ns	ns	*	**	ns
TA (%)	*	ns	**	*	ns	ns
Ratio TSS:TA	ns	ns	**	*	**	ns
Kg TSS/t	ns	ns	ns	ns	*	ns
Final yield (kg/tree)	÷.	4	2	9		*



The general trend of soluble solids over all treatments indicated a sharp decrease after the fourth sampling. However, when the treatments are displayed individually, the plastic mulch did not conform to this inclination (Figure 4.3). In the remaining treatments, the soluble solids increased from sample date five up to harvest with highest significant recovery from the aldicarb treatment, which was also found to have the largest decrease after the fourth sample date. In comparison, control fruit had the least decline in soluble solids after sample four and increase after sample five respectively.

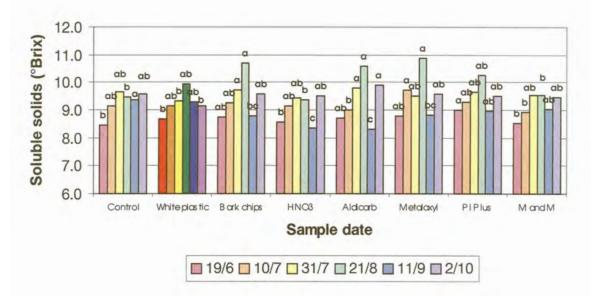


Figure 4.3 Seasonal changes in soluble solids as influenced by soil amendments during the 2000 season for 'Valencia Late' orange fruit. All treatments indicate a similar decrease in soluble solids during the fifth date of sampling in comparison to the fruit from trees to which plastic mulch was applied. Manure and molasses is referred to in the graph as 'M and M'. Means with different letters in each series differ significantly at 5% level between treatments for single sample dates.

The titratable acid decreased and solid to acid ratio increased significantly over the season for all treatments. Titratable acidity did not show a similar decline for the fifth sample as found in soluble solid, solid to acid ratio and soluble solids per metric ton. Similar to soluble solids, the titratable acid between treatments only differed significantly for three sample dates (Table 4.1). Titratable acid of fruit from the first sample date were significantly higher for the bark mulch treatment when compared to control, plastic mulch, HNO₃ and aldicarb treatments (results not shown). Six weeks later (31/7),



differences in titratable acid between treatments were highly significant. At this date, fruit from the bark mulch treatment were not significantly higher to control fruit, although fruit from the manure and molasses treatment was significantly lower than the bark mulch treatment. Fruit from the following sample indicated much the same trend. Bark mulch treated trees generally yielded fruit higher in titratable acid over the season although differences between treatments were not significant for all sample dates. Titratable acid in the fruit from the bark mulch treatment, when compared to the control and plastic mulch treatment had lost its significance by harvest. At harvest the titratable acid of the control and plastic mulch treatments were higher than of fruit from the bark chip treatment. This indicates that TA decreased at a faster rate in the bark mulch treatment in comparison to all the other treatments.

At the onset of sampling, no significant differences for the solid to acid ratios were found between treatments. By the third sample date (31/7), highly significant differences were found between treatments. Control fruit were significantly lower in the solid to acid ratio than fruit from the manure and molasses treatment. Fruit from the plastic mulch were significantly higher during the third sampling than the control and bark mulch treatments, which did not differ significantly from each other. Three weeks later (21/8), the difference between the later three treatments was much less pronounced. By the fifth sampling, control and plastic mulch treatments were significantly higher than that of bark mulched treatments. At this time all treatments, except fruit from the plastic mulch, were significantly lower than the control. And by harvest any significance between treatment reatments had diminished.

Only during the fifth sampling were differences between treatments significant for soluble solids per metric ton. Control fruit were significantly higher when compared to all other treatments due to a higher juice percentage. The lowest soluble solids per metric ton were found for trees treated with HNO₃. This effect diminished at harvest although values for this treatment were of the lowest (Figure 4.4a).



A significant difference was found for yield (t / ha) between treatments (Figure 4.4b). Yields were significantly lower for trees treated with Pl Plus® compared to plastic mulch and HNO₃ treatments. Walker and Morey (1999) found biological antagonists performed poorly in general and can even cause growth inhibition.

Soil temperatures for the period between 26/5 and 22/6 at soil level (reference temperature) and at depths of 10, 30 and 60 cm is shown in Table 4.2. The reference temperature for the white plastic was higher than the bare soil. Soil temperatures at 10, 30 and 60 cm were lower for the white plastic treatment, confirming the findings of Richardson and Mooney (1992) who found the same results for reflective foil.

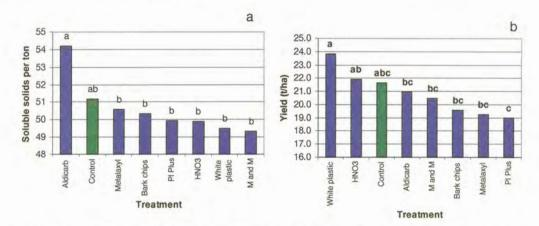


Figure 4.4 Effect of soil amendments on soluble solids per ton (a) and yield (b) of 'Valencia' orange fruit. Manure and molasses is referred to as 'M and M' in the graph. Means with different letters differ significantly at 5% level.

Three-weekly measurements of fruit diameter showed that fruit from the plastic mulched plots were slightly larger throughout the season compared to control fruit. However, although average fruit weight (g) and yield (kg / tree) at harvest was higher on plastic mulched trees, these differences were not statistically significant (Table 4.3), which confirmed results found by Richardson and Mooney (1992) on 'Satsuma' mandarins who found similar results.



Table 4.2 Average soil temperatures at soil surface, 10, 30 and 60 cm soildepth during late May and June 2000 in Orchard 1.

MS THESS Chauler I

Zone	Bare soil (°C)	White plastic (°C)	
Reference temperature	12.59	12.91	
Temperature at 10 cm	16.55	15.14	
Temperature at 30 cm	16.26	15.78	
Temperature at 60 cm	17.08	16.59	

Table 4.3 Yield, average fruit weight at harvest in 2000 for 'Valencia' fruit from control, plastic and organic mulched trees (as part of eight treatments).

Treatment	Yield (kg/tree)	Average fruit weight (g)		
Bare earth	72.2 abc	181.6 abc		
White polyethylene	79.4 a	194.0 a 173.6 bc		
Bark chips	65.3 bc			

Fruit samples collected during the 2001 season (21/8 and 2/10) did not indicate significant differences between mulched treatments for any of the measured parameters (fruit diameter and weight, juice percentage, rind thickness, total soluble solids and titratable acidity, solid to acid ratio and soluble solids per metric ton) although similar trends were found.

Orchard 2

During the first two sample dates no significant differences were found for the measured parameters among any of the treatments. Fruit diameter indicated no differences between treatments throughout the duration of the study and was only significant between dates of the 2000 season. Rind thickness differed between treatments for sample dates 31/7, 11/9 and at harvest, but not over time. Fresh weight of fruit differed only for the third sample date (31/7), and juice weight for the third (31/7) and fifth (11/9) sample dates. Fresh weight, juice weight and juice percentage increased significantly over



the duration of the trail period. For the two samples taken during the 2001 season, no significant differences were found fruit diameter and weight, juice percentage, rind thickness, total soluble solids and titratable acidity, solid to acid ratio and soluble solids per metric ton among control and mulched trees.

Neither titratable acidity nor the ratio of soluble solid content to acid were significantly different at harvest. For all treatments there were significant decreases in acid content and increases in the ratio over the sampling period. The chemical characteristics (soluble solids, soluble solid to acid ratio and soluble solids per metric ton) indicated differences for the fifth sampling date corresponding with the results in the previous section. As there were no significant differences noted among the treatments for any of the sample dates, excluding the fifth sample date, the percentage differences in increase over the first four samples, decreased after the fourth sample, and recovery after the fifth sample, were determined for total soluble solids and soluble solids per metric ton. No significant differences were found among treatments for percentages in increase and recovery.

Soluble solids in fruit from trees treated with PI Plus® and combination thereof indicated slightly higher increases over the control. Bark chips and aldicarb were similar in their percentage increase and decrease in soluble solids, while the Biotstart® and manure and molasses treatments were less than the control. The general trend among treatments indicated that a corresponding percentage decrease and recovery accompanied a high percentage increase in soluble solids.

However, percentages for total soluble solids (Figure 4.5a) and soluble solids per metric ton (Figure 4.5b) indicated an increase over the first four sample dates over the treatments. Fruit from the aldicarb combination treatment yielded the highest percentages increase, decrease and recovery for soluble solids per fruit and per metric ton. The soluble solids per metric ton indicated a decrease in fruit of trees treated with aldicarb alone (Figure 4.5b) for the first four sample dates due to the significantly lower juice percentage during the fourth sample. Recoveries in soluble solids per fruit were highest for fruit of



trees treated with aldicarb as single application and in combination treatment. In all treatments a positive recovery was noted after the fifth sampling except in the control. Fruit from control trees indicated a increase of solids followed a decrease, without the occurrence of a significant decrease in soluble solids for the fifth sample date.

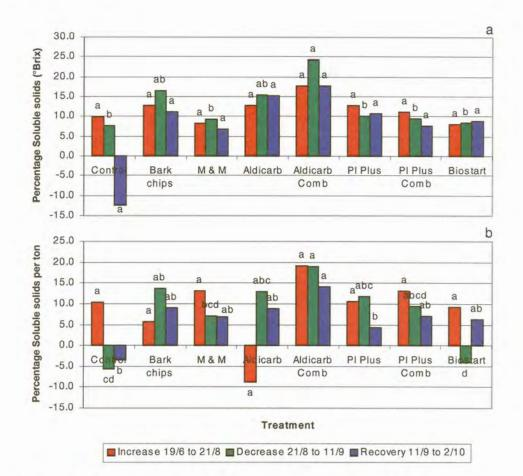


Figure 4.5 Comparison of the percentage increase of soluble solids (a) and soluble solids per metric ton (b) over the first four samples, decrease after the fourth sample and recovery after the fifth sample. Means with different letters in each series differ significantly at 5% level among treatments.

Fruit from the aldicarb combination treatment indicated a 9% increase above that of control fruit for soluble solids per metric ton over the first four sample dates. In Figure 4.5a and 4.5b, percentages for the aldicarb combination treatment stand out above the control and either of the single application treatments included in the aldicarb combination treatment. As found for the soluble solid content in fruit from control trees, the soluble solid content per



metric ton did not follow the general trend found for fruit in the other treatments.

There was no significant difference between the yield for treatments in 2000, except of trees treated with Biostart®, which were significantly lower than control trees (Figure 4.6). Trees treated with bark chips had the highest yield with a nematode count slightly higher than in the control although not significant. Fruit were larger from trees treated with aldicarb for the 2000 season.

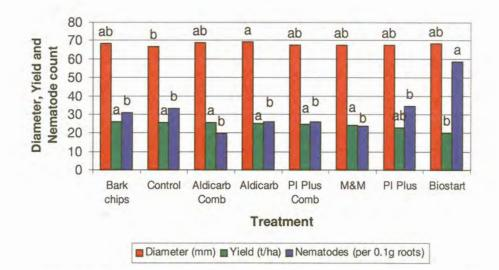


Figure 4.6 Comparison between the size of fruit (mm), yield (t/ha) and nematode count (per 0.1 g roots) per treatment. Treatments are arranged in the graph according to decreasing yield. Means with different letters in each series differ significantly at 5% level.

Nematode counts on root samples taken at harvest were highest in the Biostart® treatment followed by the PI Plus® combination and bark chip treatment. For both samplings at the end of July and at harvest, nematode counts for the aldicarb and aldicarb combination treatments were highly comparable for both mean and standard deviation. High nematode counts did not seem to significantly reduce fruit size in this treatment but did appear to reduce yield.



Discussion

Sinclair (1961) found that as citrus fruits mature, soluble solids increase titratable acid decreases and the solid to acid ratio increases. Comparable trends were observed in the juice of fruit from all treatments in both orchards. The decrease in soluble solids for the fifth sampling coincided with prevailing weather conditions two days prior to and during sampling where windspeeds of 130 and 120 km/h were encountered, peaking at 207 km/h on the day of sampling, and relative humidities 50% lower for two days before and after.

The application of plastic mulch in Orchard 1 buffered the severity of the wind and high evaporative losses from the soil in Orchard 1 (Figure 4.3). Yakushiji *et al.* (1998) observed that moderate stress increased soluble solids in fruit as well as soluble solids per metric ton while severe stress lead to a decrease in soluble solids. Possibly suggesting in part an explanation for results found in this study for the sudden decrease in soluble solids during the fifth sampling.

Besides the plastic layer conserving soil moisture, a second benefit was that the reflectivity of the plastic led to an increased reference temperature (Table 4.3). As found by Richardson and Mooney (1992) the diurnal temperature range in the canopy of trees mulched with reflective foil increased by 4°C above that of un-mulched trees during spring and early summer. The influence of temperature on source and sink regions primarily reflects the influence of temperature on the rate of translocation. That is, the effect of temperature on metabolic processes involved in the loading of sugar into the sieve tubes at the source and unloading out of the sieve tubes at the sink, primarily controls the rate of translocation (Devlin, 1975). Hence, warmer shoot temperatures compared to root temperatures, increases the translocation of photosynthates (sugars) to the aboveground sinks (Hartt, 1965). Also reflection of a high percentage of sunlight from reflective surfaces can significantly increase the canopy temperature during the day, thereby reducing the amount of energy stored in the soil which in turn delays the seasonal increase in soil temperature during spring (Richardson and Mooney, 1992). Considering the above discussion it is suggested that fruit from the



plastic mulched trees were buffered by the plastic layer and did not indicate as strong decline in soluble solids as observed in other treatments.

the second se

However, besides the buffer effect of the reflective plastic, the results found in this study did not confirm findings by Richardson and Mooney (1992) who found significant increases in soluble solids in fruit from foil mulched trees. The reflective plastic did increase fruit size, yield (Table 4.3) and soluble solid production per hectare with soluble solids per metric ton lower than control trees, although not significantly. The higher conservation of soil moisture under the trees with plastic mulch compared to bare soil control trees may have lead to lower levels of water stress in trees compared to fruit of control trees reducing levels of soluble solids in the fruit during harvest as discussed by Yakushiji *et al.* (1998). Juice percentage was higher and soluble solids lower, explaining the lower kilogram soluble solids per metric ton compared to fruit from control trees. Significant reductions in soluble solids, citric acid, and suspended solids were found with increased frequency of irrigation by Cruse *et al.* (1982) and Yakushiji *et al.* (1998).

In Orchard 1 aldicarb increased soluble solids per metric ton and per hectare above control trees confirming result found by Bullock and Pelosi (1995). Although the presence of citrus nematode was confirmed in the treatment trees, aldicarb did not significantly improve measured parameters above the control in this study. According to Walker and Morey (1996) and Walker and Morey (1999), aldicarb stimulated citrus tree growth, while cadusafos plus metalaxyl was more effective than metalaxyl alone in stimulating citrus growth and preventing leaf chlorosis in soils infested with *Phytophthora nicotianae*. The effect is not a direct one. Improved root health due to a decrease in infection, leads to increased growth and productivity of citrus trees.

The health status of trees might not always be visible as specific symptoms or deficiencies, but can influence the manner in which trees react to external stimuli such as stress. Wheaton *et al.* (1985) found trees receiving aldicarb suffered less severe freeze damage than control resulting in more rapid recovery of production even though no increase in trunk growth, flowering or



vegetative growth characteristics were observed above the control. Although there were no significant trends among treatments in Orchard 2, the fifth sample date stands out. Fruit from the aldicarb combination treatment indicated the highest percentage recovery (18%) above the control fruit after conditions of high wind velocity and evapotranspiration. Nematode values were lower in the aldicarb combination treatment indicating that the healthier trees have the ability to recover faster than trees infested with higher population densities of citrus nematodes. This also indicates that applications of bark chips, manure and molasses, and aldicarb did not have the same potential as when used in combination with each other. Thus, a healthier tree poses the ability to accumulate higher percentages of soluble solids in their fruit over the same time period.

T U -

In Orchard 2 juice quality was not significantly improved by the nematode treatments, as also found absent in the trials of Stansly and Rouse (1994). However, Wheaton *et al.* (1985) observed a significant increase in °Brix and solids per box in the second year of aldicarb application.

The application of nitric acid was found too diluted to create a significant effect (Orchard 1). Soil analysis did however indicate pH (water) for control and nitric acid treatments 7.03 and 6.98 during July and 6.69 and 5.68 at harvest, respectively. As the soil is a dynamic entity the decrease in soil pH (water) might be attributed to the dripper irrigation in the orchard (R. Abercrombie, 2001, ARC Institute for Tropical and Subtropical Crops, Nelspruit, South Africa).

The organic amendments in Orchard 1 did not improve measured parameters, and in some cases inhibited improvement in fruit quality in this study. Chicken manure, horse/cow manure mixture, and cow manure were found by Casale *et al.*, (1995) to be poor substrates for growth of biocontrol agents and reduced growth and root health of avocado and citrus due to large amounts of released ammonia. Decay of bark chips with high carbon/nitrogen ratio immobilises nitrogen and results in temporary nitrogen shortages (Casale *et al.*, 1995) possibly causing the reduction in fruit size and yield found in the



bark chip treatment found in Orchard 1. Pl Plus® applications were applied in the study as recommended by the manufacturers for conditions in banana plantations, which are very different from those, found in citrus orchards. The mulched plantations, which are shaded in most cases, provide a cool, moist environment for the micro-organisms in comparison to the citrus orchard, which receives drip irrigation in moderate amounts and where soil temperatures are much less buffered.

However, the addition of organic mulch in Orchard 2 increased fruit size, soluble solids per metric ton and per hectare and yield although nematode counts were highly comparable with the control at harvest. In both treatments of bark chips and manure and molasses in single application, nematode counts were not significantly suppressed in comparison to the addition of aldicarb and PI Plus® in combination treatments.

Previous reports indicate that aldicarb may or may not increase yield (Wheaton et al., 1985). Aldicarb may increase yield to a greater extent in trees producing well below their potential. Thus the extent of success is predetermined by the current health status of the trees involved. In Australia, aldicarb did not improve yield of 'Valencia' oranges (Harris, 1983), nor were benefits observed on 'Valencia's in an experiment in South Africa over a sixyear period where aldicarb was applied every third year (Fouche, 1977). The latter not rendering results may be due to the application amount and interval of timing. In Florida aldicarb applied for three consecutive years substantially increased third year yield at one location but had no effect at another (Wheaton et al., 1985). Because the dry weight in 'Valencia' fruit is the greatest two to four months after bloom (Phase 2 of fruit growth and development) and falls in the critical growth period, disruptions during this period are never fully recovered from (Anon, 1997). Gardner (1969) suggested the speculation surrounding the ultimate course that solid production might be determined early in the ontogeny of the fruit, to be without basis. Date of application is thus important in determining time required to observe a response. Applications in this trial may have been too late to obtain





a current season response in the first year. Earlier application dates should be evaluated in future studies over more growing seasons.

When considering yield in Orchard 2, microbial antagonists performed poorly even when used in a combination treatment. The lowest yield observed for trees treated with Biostart® was also the treatment with the highest nematode count confirming results found by Heald and O'Bannon (1994), Al-Qasem and Abu-Gharbieh (1995), Noling (1997) and Westerdahl (1997), due to a deteriorated root system. At harvest, even though fruit from the Biostart® treatment yielded of the highest solids per metric ton, it had the lowest solid production per hectare for all treatments.

Applications in this study may have been too late to obtain a current season response in the first year. The timing of applications is very important due to the dry weight accumulation in 'Valencia' fruit being the greatest two to four months after bloom (Phase 2 of fruit growth and development) and falls in the critical growth period (November to June). Disruptions during this period are never fully recovered from (Anon, 1997). Gardner (1969) who found that citrus fruit were characterised by the rootstock on which they completed their maturation opposed that the ultimate course of solids production might be determined early in the ontogeny of citrus fruit. Date of application remains important in determining time required to observe a response. Earlier application dates should be evaluated in future studies to coincide with main root growth flushes (August to November) and over longer periods. Also, the 2000 season was characterised by high rainfall, it would thus have been expected to observe greater differences between treatments during the 2001 season.

The highest soluble solids per metric ton in all treatments were obtained during the end of July and the beginning of October 2000. The late harvest did not significantly decrease the solids per ton but can have a negative effect on tree carbohydrate reserves and therefore inducing alternate bearing. In the longer term it would be a better option to harvest earlier in the season under conducive weather conditions.



The fact is that picking dates should be determined separately for fresh consumption and for processing, according to their particular needs as far as fruit quality is concerned (Tzur, 1992). Results obtained suggest that the highest soluble solids and juice percentages do not fall on the same dates. Results further indicated the strong influence of climatic conditions on the internal fruit quality and would suggest a more detailed study to confirm these findings. The lack of significant results in this study during the first year of application should not cast a shadow as to the possible effectiveness thereof. More attention should have been paid to chemical soil analyses as dominant soil factors can influence treatment effectiveness. According to Le Roux (1995), nutritional imbalances, which occur in citrus trees infested for many years with nematodes, may not be rectified immediately when the nematodes are eliminated. Thus the greater the damage to the trees, the longer it takes to recover.

References

- AL-QASEM, M.S. and ABU-GHARBIEH, W.I., 1995. Occurrence and distribution of the citrus nematode (*Tylenchulus semipenetrans*) in Jordan. *Nematol. Mediterr.* 23, 335-339.
- AGELE, S.O., IREMIREN, G.O. and OJENIYI, S.O., 2000a. Effects of plant density and mulching on the performance of late season tomato (*Lycopersicon esculentum L.*) in southern of Nigeria. *J. Agric. Sci.* **133**, 397-402.
- AGELE, S.O., IREMIREN, G.O. and OJENIYI, S.O., 2000b. Effects of tillage and mulching on the growth, development and yield of late season tomato (*Lycopersicon esculentum L.*) in the humid south of Nigeria. J. Agric. Sci. 134, 55-59.
 - AGROMET, 2000. Agricultural Research Council. Institute of Soil, Water and Climate. Station Name: Brits-AGR.
 - ANON, 1989. SAS/STAT* User's guide. CARRY, N.C.: SAS Institute Inc. Version 6, Fourth Edition, Volume 2, 891.





- ANON, 1997. Rootstock selections. Chapter 6, 8-10. Citrus Production Guidelines Part 1. Outspan International Ltd., South Africa.
- ANON, 2001. Agricultural Geographic Information System (AGIS). A joint venture of the ARC-ISCW and the National Department of Agriculture. http://www.agis.agric.za.
- BULLOCK, R.C. and PELOSI, R.R., 1995. Influence of temik aldicarb placement for production of 'Marsh' grapefruit in a bedded grove. *Proc. Fla. State Hort. Soc.* **108**, 122-125.
- CASALE, W.L., MINASSIAN, V.M., MENGE, J.A., LOVATT, C.J., POND, E., JOHNSON, E. and GUILLEMET, F., 1995. Urban and agricultural wastes for use as mulches on avocado and citrus and for delivery of microbial biocontrol agents. J. Hort. Sci. 70, 315-332.
- CRUSE, R.R., WIEGLAND, C.L. and SWANSON, W.A., 1982. The effects of rainfall and irrigation management on citrus juice quality in Texas. J. Amer. Soc. Hort. Sci. 107, 767-770.
- DEVLIN, R.M., 1975. Translocation of sugars. Chapter 9, 181-216. In: R.M. DEVLIN (ed.). Plant physiology. Third edition. University of Massachusetts. D. Van Nostrand Company.
- DUNCAN, L.W., GRAHAM, J.H. and TIMMER, L.W., 1993. Seasonal patterns associated with *Tylenchulus semipenetrans* and *Phytophthora parasitica* in the citrus rhizoshpere. *Phyt.* 83, 573-581.
- DUNCAN, L.W., INSERRA, R.N. and O'BANNON, J.H., 1994. Reproduction of a Florida population of *Tylenchulus semipenetrans* on resistant citrus rootstocks. *Plant Dis.* **78**, 1067-1071.
- FOUCE, P.S., BESTER, D.H. and VELDMAN, G.H., 1977. The influence of potassium applications and nematicides on the potassium nutrition of 'Valencia' orange trees on replant citrus soils. *J. Amer. Soc. Hort. Sci.* **102**, 546-547.
- GARDNER, F.E., 1969. A study of rootstock influence on citrus fruit quality by fruit grafting. *Proc. Ist Int. Citrus Symp.* **1**, 359-364.
- HARRIS, A.R., 1983. Effects of granular nematicides on 'Valencia' orange trees infested with *Tylenchulus semipenetrans*. Aust. J. Exp. Agric. Animal Husb. 23, 99-102.



HARTT, C.E., 1965. The effect of temperature upon translocation of C¹⁴ in sugarcane. *Plant Physiol.* **40**, 74.

_____ J.M._ =

HEALD, C.M. and O'BANNON, J.H., 1994. Citrus declines caused by nematodes in Florida v. slow decline. Florida Department of Agricultural Consumer Services, Division of Plant Industry, Gainesville, Florida.

- JEFFERS, S.N. and MARTIN, S.B., 1986. Comparison of two media selective for *Phytophthora* and *Pythium* species. *Plant Dis.* **70**, 1038-1043.
- JENKINS, W.R., 1964. A rapid centrifugal-flotation technique for separating nematodes from soil. *Plant Dis.* **48**, 692.
- LE ROUX, H.F., 1995. Control of the citrus nematode in South Africa. Ph.D. dissertation, Department of Microbiology and Plant Pathology, University of Pretoria, South Africa.
- MATERECHERA, S.A. and MEHUYS, G.R., 1991. Organic manure additions and the leaf water potential and yield of barley. *Plant Soil* **138**, 239-246.
- MATHERON, M.E., PORCHAS, M. and MATEJKA, J.C., 1997. Distribution and seasonal population dynamics of *Phytophthora citrophthora* and *P. parasitica* in Arizona citrus orchards and effect of fungicides on tree health. *Plant Dis.* **81**, 1384-1390.
- McCLURE, M.A. and SCHMITT, M.E., 1996. Control of citrus nematode, *Tylenchulus semipenetrans*, with cadusafos. *J. Nematol.* **28**, 624-628.
- NILES, R.K., FRECKMAN, D.W. and ROOSE, M.L., 1995. Use of trifoliate orange as comparative standard for assessing the resistance of citrus rootstock to citrus nematode. *Plant Dis.* **79**, 813-818.
- NOLING, J.W., 1997. Nematode management in fruit and nut crops: Citrus. Florida Nematode Management Guide. Department of Entomology and Nematology, Florida Co-operative Extension Service, Institute of Food and Agricultural Sciences, University of Florida.
- OHR, D.H. and MENGE, J.A., 1998. Phytophthora root rot. UC IPM Pest Management Guidelines: Citrus. UC Riverside, UC DANR Publication 3339.
- RICHARDSON, A.C. and MOONEY, P.A., 1992. Effect of modified soil and canopy temperatures on satsuma mandarin. *Proc. Int. Soc. Citric.* 1, 435-438.



SCHROTH, G., ZECH, W. and HEIMANN, G., 1992. Mulch decomposition under agroforestry conditions in a sub-humid tropical savannah processes and influence of perennial plants. *Plant Soil* **147**, 1-11.

- and 1998. Have I topla

- SINCLAIR, W.B., 1961. Principal juice constituents. Chapter 5, 131-160. In:
 W.B. SINCLAIR (ed.). The Orange: Its biochemistry and physiology.
 University of California, Division of Agricultural Sciences, Berkley, USA.
- STANSLY, P.A. and ROUSE, R.E., 1994. Pest and yield response of citrus to aldicarb in a flatwoods grove. *Proc. Fla. State Hort. Soc.* **107**, 69-72.
- TIMMER, L.W., SANDLER, H.A., GRAHAM, J.H. and ZITKO, S.E., 1989. Phytophthora feeder root rot of bearing citrus: Fungicide effects on soil populations of *Phytophthora parasitica* and citrus tree productivity. *Proc. Fla. State Hort. Soc.* **102**, 5-9.
- TZUR, A., GOREN, R. and ZEHAVI, U., 1992. Carbohydrate metabolism in developing citrus fruits. *Proc. Int. Soc. Citric.* **1**, 405-411.
- WALKER, G.E. and MOREY, B., 1996. Control of nematodes and root rot fungi in citrus. S. Aust. Res. Dev. Inst. 96.
- WALKER, G.E. and MOREY, B.G., 1999. Effects of chemicals and microbial antagonists on nematodes and fungal pathogens of citrus roots. *Aust. J. Exp. Agric.* **39**, 629-637.
- WARDOWSKI, W., SOULE, J., GRIERSON, W. and WESTBROOK, G., 1979. Florida citrus quality test. Univ. of Fla. *Coop. Ext. Serv. Bull.* **188.**
- WESTERDAHL, B.B., 1997. UC IPM Pest management guidelines: Citrus.U.C. Kordia, Plant Pathology, UC Davis. UC DANR Publication 3339.
- WHEATON, T.A., CHILDERS, C.C., TIMMER, L.W., DUNCAN, L. W. and NIKDEL, S., 1985. Effects of aldicarb on yield, fruit quality, and tree condition on Florida citrus. *Proc. Fla. State Hort. Soc.* **98**, 6-10.
- YAKUSHIJI, H., MORINAGA, K. and NONAMI, H., 1998. Sugar accumulation and partitioning in Satsuma mandarin tree tissues and fruit response to drought stress. J. Amer. Soc. Hort. Sci. 123, 791-726.



Chapter 5

DIFFERENCES IN FRUIT CHEMICAL CHARACTERISTICS IN TWO NON-ADJUNCT ORCHARDS

Abstract

Two non-adjunct orchards of similar character were compared for differences in chemical composition of 'Valencia' oranges over two seasons. During the first season of the study the orchards differed significantly in physical as well as chemical characteristics. In the first orchard fruit size, fresh and juice weight were higher throughout the 2000 season. Rind thickness and juice percentage did not differ. In the second orchard soluble solid content, titratable acid and kilogram soluble solids per metric ton were higher while the solid to acid ratio was comparable between the orchards. At harvest yield and soluble solids per hectare were higher for the second orchard. However, fruit from the second season did not indicate any significant differences between the orchards. Variation in subsoil layers enhanced differences between orchards in the first season due to high rainfall not found present in the second.



Introduction

Within the citrus production area of Brits certain growers produce fruit of much higher quality (total soluble solids) while utilising comparative standard management practices and plant material. In New Zealand, McAneney *et al.* (1995) observed consistent differences in juice quality between similarly managed orchards subject to the same synoptic weather patterns and inputs of photosynthetic radiation.

This study examines possible causes for such differences, using comparative orchards within a 2 km distance of each other underlain by the same mother material and both on a north facing slope.

Materials and methods

Characteristics of the experimental plot and surrounding area

The study was carried out during the 2000 and 2001 citrus season in two nonadjunct orchards of 2 ha each . The experimental sites consisted of 'Valencia' (*Citrus sinensis* (L.) Osb.) orange trees grafted on Rough lemon (*C. limon* (L.) Burm. f.) rootstock. Both orchards were planted in 1987 and situated in the North West Province, near Brits (25°S 27°E, 1107 m.a.s.l.) in South Africa. Trees were spaced 5.8 m apart within rows and 5.8 m between rows (300 trees / ha). Healthy vigorous trees, uniform in canopy size, were used in the trial. Refer to Chapter 4 for orchard practices were maintained throughout the duration of the study and for general natural veld type and vegetation of the surrounding area (Anon, 2001).

Fruit quality determinations

Fruit were picked from the northern, external position of the trees, at shoulder height and consisted of six fruit per treatment replica. Fruit diameter and weight, juice weight, rind thickness, total soluble solids and titratable acidity



were measured every three weeks beginning in June (19/6), through July (10/7, 31/7), August (21/8), September (11/9), early October (2/10), 2000 and August (21/8) and October (2/10) 2001. Fruit were sectioned equatorally so that peel thickness could be measured with an electronic hand calliper and the juice extracted by hand with a Pineware CS2 citrus juicer. Total soluble solids were determined with a temperature-compensating digital refractometer (Palette PR-101) and titratable acidity by titration of a 10 ml aliquot of juice using 0.1N NaOH to an endpoint with phenolphthalein as an indicator (Wardowski *et al.*, 1979).

Soil, leaf and fruit samples

The TWO SHOWS IN SHORE

A sample of forty sub-samples was taken in June 2000 and each analysed individually for percentages sand, silt and clay. During late August 2001 leaf samples were taken from ten randomised trees per orchard as described by Abercrombie (1994). In October 2001, four three fruit samples per locality were randomly selected over the orchard, at shoulder height and from northern, eastern, southern and western sides, for chemical analyses. Fruit were separated into the epicarp (flavedo) and mesocarp (albedo), and endocarp (edible portions). The endocarp consisted of segment cover, juice sacs carpellary membranes and vesicles. Fruit were analysed for nitrogen, phosphate, potassium, calcium, magnesium, zinc, copper, manganese, iron and boron.

Yield

Individual tree yields were taken at the time of non-selective commercial picking at the beginning of October 2000. Yield was determined in kilogram per tree replica for each separate treatment.

Statistical analyses

The data was tested for normality by a Proc Universate and variance analysis was performed using the GLM procedure of SAS (Statistical Analysis System) computer program (Anon, 1989). Means were compared according to a students t-test at a 1 and 5% level of significance.



Results

Fruit physical characteristics are compared over the 2000 season in Table 5.1. Only where of significance is reference made to the 2001 season. Rind thickness and juice percentage did not differ significantly between the orchards over the 2000 season. Diameter, fresh and juice weights were significantly larger in Orchard 1 over all samplings (Table 5.1).

Table 5.1 Table of physical characteristics comparing fruit from Orchard 1 with Orchard 2 over the duration of the 2000 sampling season. Means with different letters differ significantly at 1% level.

Physical					Sa	mp	le date					-
Characteristic	19/6	è	10/7	È.	31/7		21/8	k.	11/9	ĥ.	2/10	
Diameter								_		-		-
Orchard 1	67.98	а	68.58	а	68.01	а	68.98	а	69.21	а	70.06	a
Orchard 2	65.82	b	66.91	b	65.61	b	65.98	b	67.13	b	67.94	b
Rind	1.2											
Orchard 1	4.96	а	4.99	а	4.97	а	4.83	а	4.80	а	4.50	а
Orchard 2	5.00	а	4.93	а	4.77	b	5.89	а	4.71	а	4.55	а
Fresh weight												
Orchard 1	167.22	а	171.89	а	166.93	а	161.34	а	173.41	а	179.80	а
Orchard 2	152.15	b	161.62	b	151.29	b	149.68	b	162.08	b	172.20	b
Juice weight												
Orchard 1	87.17	а	90.79	а	87.55	а	80.24	а	91.97	а	95.49	а
Orchard 2	78.49	b	84.26	b	79.41	b	72.31	b	81.16	b	92,88	а
Juice %												
Orchard 1	51.78	а	52.88	a	52.33	а	49.63	а	52.92	а	53.03	а
Orchard 2	51.19	а	52.12	а	52.20	а	48.02	а	50.10	b	53,80	а

Seasonal changes in soluble solids and titratable acid were significantly higher (P<0.01) in Orchard 2 through out the season (Figure 5.1a and b). The solid to acid ratio between the orchards was highly comparable and only differed significantly on two occasions (Figure 5.1c).



Soluble solids per metric ton echoed the same trend as found with soluble solids and titratable acid. Fruit from trees in Orchard 2 yielded higher solids per ton over the entire season (P<0.01) (Figure 5.1d). In Orchard 2 the kilogram soluble solids was on average 9% higher than found in fruit from Orchard 1.

Significantly higher values were observed in yield (8.76 ton per hectare), kilogram soluble solids per ton fruit (3.55), and tonnage solids produced per hectare (1.15) for Orchard 2 at harvest (P<0.01). However, when fruit were sampled in August and October 2001 (for corresponding 2000 dates) no significant differences were found between the orchards for any of the measured parameters (Figure 5.2).

However, at harvest soluble solids per metric ton were 13.35 and 8.14 kilogram per ton higher for the 2001 season in Orchard 1 and 2 respectively (Table 5.2). In general, over both orchards fruit size and juice percentage were lower during the second season while soluble solids were higher for the same.

Sand, silt and clay percentages determined in the top 30 cm of the soil where highly comparable between the orchards (Table 5.3). When soil profiles were compared, no significant compaction layers were found. However, in the second orchard a significant increase of 12 to 21% in clay percentage was observed from 30 to 60 cm (Table 5.4).

Nutrient element concentrations in leaf samples taken in late August 2001 from the respective orchards are presented in Table 5.5. According to the standards for nutrient levels in citrus leaves presented by Weir and Cressewell (1993), nitrogen and phosphorus are deficient while potassium is considered to be low for both orchards. In Orchard 1 calcium and boron are deficient, zinc and copper low, magnesium high, and manganese and iron normal. In the second orchard zinc was found deficient, copper and boron low, manganese and iron high, and calcium and manganese normal.





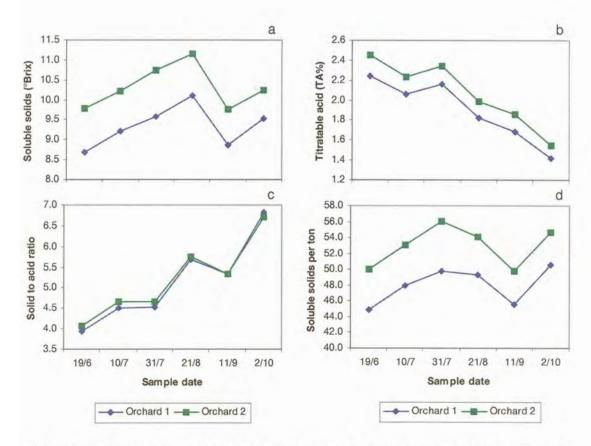


Figure 5.1 Comparison of seasonal changes in the chemical composition of 'Valencia Late' oranges grown on Rough lemon rootstock in two orchards in the Brits area during the 2000 season. Soluble solids (a), titratable acid (b) and the soluble solids per metric ton (d) differed significantly at a 1% level between orchards. However, the solid to acid ratio (c) was only significant on the second and third sample dates.

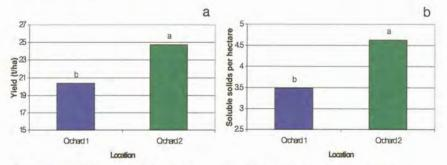


Figure 5.2 Yield (a) and production of soluble solids per hectare (b) of 'Valencia Late' oranges grown on Rough lemon for Orchard 1 and 2 in the Brits production area during the 2000 season. Trees are planted at a density of 300 trees / ha Means with different letters differ significantly at 1% level.

Analyses results for fruit samples analysed are presented in Table 5.6. No clear differences were found among most of the elements. Magnesium indicated the largest difference of 0.212 %, followed by iron (186 mg/kg) and



zinc (18 mg/kg). Larger amounts of calcium and magnesium are concentrated in the epicarp of fruit analysed also found by Sinclair (1984).

Table 5.2 Table of chemical characteristics comparing fruit from Orchard 1 with Orchard 2 at harvest for the 2000 and 2001 seasons. Means with different letters differ significantly at 1% level.

Chemical	Orch	ard 1	Orchard 2		
Characteristic	2000	2001	2000	2001	
Juice percentage	53.32	51.07	54.25	51.91	
TSS (°Brix)	9.44	12.45	10.05	12.03	
Kg TSS / t	50.32	63.67	54.51	62.65	

Table 5.3 Particle size distribution for the top 30 cm soil from Orchard 1 and 2 taken during June 2000.

Location	Sand %	Silt %	Clay %	pH(water)
Orchard 1	81	6	13	7.1
Orchard 2	82	5	14	6.8

Table 5.4 Particle size distribution for the top (0-30 cm) and bottom (30-60 cm) soil from Orchard 2 taken during August 2001.

Orchard 2	Sand %	Silt %	Clay %	
Top (0-30 cm)	86	2	12	
Bottom (30-60 cm)	78	1	21	

Table 5.5 Results for nutrient element concentrations for leaf samples taken in late August 2001.

Location / Element	Orchard 1	Orchard 2
Nitrogen	1.98	1.99
Phosphate	0.097	0.078
Potassium	0.42	0.46
Calcium	0.92	3.42
Magnesium	0.861	1.010
Zinc	22	15
Copper	5	6
Manganese	27	30
Iron	198	156
Boron	6.6	27.8
N:K	4.7	4.3



Location	Orchard 1		Orcha	ard 2	Total		
Sample	Epicarp and mesocarp	Endocarp	Epicarp and mesocarp	Endocarp	Orchard 1	Orchard 2	
Nitrogen	0.65	0.87	0.38	0.60	1.52	0.98	
Phosphate	0.061	0.153	0.050	0.153	0.169	0.203	
Potassium	0.73	1.18	0.65	1.28	1.91	1.93	
Calcium	0.63	0.25	0.61	0.23	0.88	0.84	
Magnesium	0.159	0.121	0.237	0.122	0.280	0.492	
Zinc	7	19	6	38	26	44	
Copper	2.1	2.3	2.1	2.7	4.4	4.8	
Manganese	10	3	7	3	13	10	
Iron	257	25	64	32	282	96	
Boron	24.6	13.8	22.2	13.1	38.4	35.3	

Table 5.6 Results of chemical analysis for fruit sampled on October 2001.

 Epicarp and mesocarp were analysed separate from the endocarp.

 nitrogen, phosphate, potassium, calcium, magnesium (macro elements) are presented in percentage while zinc, copper, manganese, iron and boron (trace elements) are presented in mg/kg.

Discussion

The value of continuous fruit collection and testing procedures for the interpretation of in-seasonal changes in juice quality and yields lies in the prediction of optimal picking dates. South Africa is generally regarded as a country of extremes in terms of its climate and topography and this is no different for producers in the Brits production area. Ripening in sweet citrus cultivars, with respect to internal parameters, is characterised by an increase in juice percentage, a decrease in acidity an increase in soluble solids, mainly sugars, and ratio of soluble solids to acid (Sinclair, 1961; Howie and Lloyd, 1989; Richardson and Mooney, 1992; McAneney *et al.*, 1995). Results obtained in this study confirmed the findings of Chen (1990) and Yakushiji *et al.* (1996) for 'Washington Navel' oranges grown in California and Satsuma mandarin fruit in Japan respectively. In general, total soluble solids increase as the fruit develop and ripen on the tree, but a decline in total soluble solids occur in overripe fruit left to hang indefinitely (Sinclair, 1961). The results



attained from continuous sampling over the 2000 season indicated the soluble solids in 'Valencia' fruit to increased towards the end of August where-after it decreased. Data taken one season previously indicated a similar trend (Chapter 3, Figure 3.2). A similar trend was found for kilogram soluble solids per metric ton, indicating that fruit were left too long before harvest. Tzur *et al.* (1992) described soluble solids per metric ton increasing up to a point, where after it decreased and again increased beyond the original peak of increase, similar to the results found in this study although Tzur *et al.* (1992) made no attempt to clarify the reason for the trend observed.

- LOC Transaction

Due to the long fruit growth period and the dependency of harvest date on the processing factory's potential intake for that time frame in the season, fruit are left to hang on trees until earlier maturing cultivars have been harvested and processed. This has an important implication for the carbohydrate economy of the tree in that the period between harvest of the current season's fruit, which is a strong sink, and the following seasons flowering, is shortened. It is not uncommon to find a tree in full bloom, or even with a newly set crop, with the previous crop still on the tree. In citrus the spring flush, floral development, anthesis, and fruit set demand large amounts of energy that cannot be furnished by current photosynthesis and must be obtained from tree reserves (Bustan and Goldschmidt, 1998). The relatively low rates of photosynthate production and annual fluctuations in carbohydrate reserves underscore the limitations of carbon for citrus tree growth. Thus, the intensity of carbon limitations in citrus trees may result in alternating years of high and low yield (Syvertson and Lloyd, 1994). Experiments with labelled CO₂ indicated that reserve carbohydrates were utilised mainly to support reproductive development, while photosynthesis from mature leaves supplied the needs of vegetative growth (Akao et al., 1981). It is thus hypothesised that carbohydrates in the tree are concentrated in the fruit resulting in a potential source of energy for the following season's growth and flowering, which have become stronger sinks than the current fruit. Reserves are then translocated out of the fruit resulting in a decline in soluble solids because current burst in spring growth can not be supported by photosynthesis alone and reserves, other than in the fruit.



When considering the effects of stress on citrus trees it has been well documented that the soluble solid content in fruit are increased when levels of stress are increased (Cruse *et al.*, 1982; Yakushiji *et al.*, 1996; Yakushiji *et al.*, 1998). This is true for moderate stress when sugar accumulation is caused by an increase in the translocation of photosynthates into fruit, especially into the juice sacs, which have a high sink activity (Yakushiji *et al.*, 1998). However, when trees are exposed to severe stress, the percentage of photosynthates in the juice sacs is lower than for control fruit (Yakushiji *et al.*, 1998). The sharp decline in soluble solid content and soluble solids per metric ton observed on the fifth sampling can be ascribed to stress due to prevailing weather conditions (Figure 5.1a and d).

Description, Theorem Con-

The weather conditions were compared for days prior to sampling where windspeeds of 130 and 120 km/h were encountered, peaking at 207 km/h on the day of sampling (Agromet, 2000). The relative humidity was 50% lower for two days before and after. Increase in transpiration as a result of wind is not proportional to the wind velocity. When plants are suddenly exposed to wind, there is a sharp increase in the rate of transpiration, followed by a gradual decrease in the rate of increase, indicating that the effect of wind on transpiration may be rather complex (Devlin, 1975). However, when wind blows over an evaporative surface, there is a significant cooling effect. It can then be suggested that there was a significant decrease in the temperature of the orchard microclimate and that specifically the temperature of the leaf canopy decreased. Hartt (1965) found that when root temperature is kept higher than shoot temperature, translocation to the root increases and translocation to the top decreases. The warmer root temperatures can be ascribed to the buffering properties of the soil. With the combined stress of a significant decrease in temperature and increase in evaporation, as well as transpiration of soil and leaf surfaces, it would therefore be suggested that firstly, the translocation of photosynthates from source leaves to fruit was decreased (Hartt, 1965) and secondly that solutes were possibly extracted from the fruit (Yakushiji et al., 1998), resulting in the drop in total soluble solids and consequently, soluble solids per metric ton. A detailed physiological study would have to confirm this hypothesis.



The optimal picking date for fresh marketing differs from that of picking for processing. When orchards are designed for fresh marketing, there is often a conflict of interest, since the solid to acid ratio which determines dates for fresh marketing often occurs earlier than the soluble solids per metric ton required by the processing industry (Sinclair, 1961; Tzur et al., 1992). Results in this study indicate that the highest soluble solid values did not coincide with that of the solid to acid ratio or soluble solids per metric ton. The latter two parameters, as well as juice percentage reached their maximum on the last sample date (2/10) (Figure 5.1). In the first orchard, solids produced per metric ton and per hectare were highest during harvest indicating that although soluble solids were not at an optimum, it should not be considered in seclusion when considering the optimum harvest date for maximum solids per metric ton. However, solids produced per metric ton and per hectare in the second orchard, were highest at the end of July (31/7), although not significant, while soluble solid content reached its maximum for the season three weeks later (21/8). The decrease in soluble solids per ton and per hectare from the end of July (31/7) to harvest (2/10) was a non-significant at 1.4 kilogram soluble solids per metric ton and 0.1 ton soluble solids produced per hectare.

1 1/8, mm Charles 5

If a regression line (not shown) is fitted to data points for samples one, two, three and six of the first orchard's data, a R^2 =0.9995 is achieved for soluble solids per metric ton (Figure 5.1d). The line indicates a maximum of 51.3 kilogram soluble solids per metric ton is reached on 10/9, a day before the fifth sample was taken. If a regression line is fitted to data points of the second orchard for the same sample dates, a R^2 =0.9863 is achieved for soluble solids per metric ton (Figure 5.1d). The line indicates a maximum of 56.82 kilogram soluble solids per metric ton is reached on 27/8. This principle forms an important component for a modelling program to estimate dates for the optimum gain of soluble solids per metric ton and should receive detailed attention in future studies due to the various factors and seasonal variation influencing the accumulation of soluble solids in citrus fruit.



Du Plessis and Koen (1988) suggested that leaf samples taken during April should indicate N:K values between 2.4 and 3.0 with nitrogen higher than 2.1% and potassium higher than 0.8% for maximum yield. For maximum fruit size, they found the ratio to be between 1.6 and 2.2 with nitrogen higher than 1.8% and potassium higher than 0.9%. Results from leaf analysis in August 2001 suggested that N:K values are much higher with both nitrogen and potassium being lower than suggested by Du Plessis and Koen (1988) for maximum yield. However, according to Weir and Cresswell (1993) nitrogen values indicated by Du Plessis and Koen (1988) would be deficient. From leaf samples it would seem as if all the major macro-elements are either low or deficient.

No obvious differences could be found between the orchards during the 2001 season. Suggestions for differences in fruit quality during the 2000 season can be suggested on two levels. Firstly, according to irrigation. In the first orchard drip and in the second micro irrigation is applied. As this was not a irrigation trial, no specific data was obtained other than personal communication. In general the second orchard received higher rates of irrigation over a larger area while the drip irrigation supplied moisture from only three to four drippers (personal observation). On several occasions during June to October, for both seasons, leaves from the first orchard indicated signs of water stress (curled leaves). Yakushiji *et al.* (1998) observed a decrease in the partitioning rate in the translocation of photosynthates and consequently sugar accumulation in fruit of severe stressed trees. From visual observations the trees from the second orchard were larger and in no specific way, healthier looking.

The second would be the subsoil layers as no significant differences were found for top soil layers (0-30 cm). As nitrogen and potassium are readily leached out of soil profiles under conditions of high water supply, it is suggested that the high clay percentage found in the subsoil from 30 cm in the second orchard preserved these elements to a larger extent than in the first orchard. Studies on the distribution of citrus fibrous roots have shown that the highest density of roots are usually located in the top 60 cm of soil (Noling,



1997). The amount of water supply could have played a critical role as statistical differences were found in fruit quality for the 2000 season but not for the 2001 season where 1257 and 525 mm rain fell during the fruit growth and maturation period respectively.

In comparing orchards McAneney *et al.* (1995) cautioned against seeking better understanding via statistical analyses in that small differences could amount to large variation in juice quality. Underlying differences have more pronounced effects on internal fruit quality under severe conditions. Comparison should in future be regarded with discretion.

References

- ABERCROMBIE, R.A., 1994. Sampling of leaves and soil in citrus orchard. Pamphlet Series. Institute for Tropical and Subtropical Crops, Nelspruit, South Africa. E.6
- AGROMET, 2000. Agricultural Research Council. Institute of Soil, Water and Climate. Station Name: Brits-AGR.
- AKAO, S., TSUKAHARA, S., HISADA, H. and ONO, S., 1981. Contribution of photosynthetic assimilates to development of flower and spring flush in *Citrus unshiu* Marc. J. Jpn. Soc. Hort. Sci. 50, 1-9.
- ANON, 1989. SAS/STAT* User's guide. Version 6, Fourth Edition, Volume 2, CARRY, N.C.: SAS Institute Inc. 891.
- ANON, 2001. Agricultural Geographic Information System (AGIS). A joint venture of the ARC-ISCW and the National Department of Agriculture. http://www.agis.agric.za.
- BUSTAN, A. and GOLDSCHMIDT, E.E., 1998. Estimating the cost of flowering in a grapefruit tree. *Plant Sci. Eviron.* **21**, 217-224.
- CHEN, C.S., 1990. Models for seasonal changes in °Brix and ratio of citrus fruit juice. *Proc. Fla. State Hort. Soc.* **103**, 251-255.



- CRUSE, R.R., WIEGLAND, C.L. and SWANSON, W.A., 1982. The effects of rainfall and irrigation management on citrus juice quality in Texas. J. Amer. Soc. Hort. Sci. 107, 767-770.
- DEVLIN, R.M., 1975. Translocation of sugars. Chapter 9, 181-216. In: R.M.
 DEVLIN (ed.). Plant physiology. Third edition. University of Massachusetts. D. Van Nostrand Company.
- DU PLESSIS, S.F. and KOEN, T.J., 1988. The effect of N and K fertilisation on yield and fruit size of 'Valencia'. *Proc. VIth Int. Citrus Congr.* 2, 663-672.
- HARTT, C.E., 1965. The effect of temperature upon translocation of C¹⁴ in sugarcane. *Plant Physiol.* **40**, 74.
- HOWIE, H. and LLOYD, J., 1989. Response of orchard 'Washington Navel' orange, *Citrus sinensis* (L) Osbeck to saline irrigation water. Part 2: Flowering, fruit set and fruit growth. *Aust. J. Agric. Res.* **40**, 371-380.
- McANENEY, K.J., RICHARDSON, A.C., ASTILL, M.S. and ANDERSON, P.A., 1995. The inscrutable mandarin. J. Agric. For. Meteorol. **75**, 71-84.
- NOLING, J.W., 1997. Nematode management in fruit and nut crops: Citrus. Florida Nematode Management Guide. Department of Entomology and Nematology, Florida Co-operative Extension Service, Institute of Food and Agricultural Sciences, University of Florida.
- RICHARDSON, A.C. and MOONEY, P.A., 1992. Effect of modified soil and canopy temperatures on Satsuma mandarin. *Proc. Int. Soc. Citric.* 1, 435-438.
- SINCLAIR W.B., 1961. Principal juice constituents. Chapter 5, 131-160. In:
 W.B. SINCLAIR (ed.). The Orange: Its biochemistry and physiology.
 University of California, Division of Agricultural Sciences, Berkley, USA.
- SINCLAIR, W.B., 1984. Soluble and insoluble constituents. In: W.B. SINCLAIR (ed.). The biochemistry and physiology of the lemon and other citrus fruits. University of California, Division of Agriculture and Natural Resources, Riverside, USA.
- SYVERTSON, J.P. and LLOYD, J.J., 1994. Citrus. Chapter 4, 65-99. In: B. SCHAFFER and P.C. ANDERSON (eds). Handbook of environmental physiology of fruit crops, Volume 2: Sub-tropical and tropical crops, CRC Press, Boca Raton.



TZUR, A., GOREN, R. and ZEHAVI, U., 1992. Carbohydrate metabolism in developing citrus fruits. *Proc. Int. Soc. Citric.* 1, 405-411.

Comment Unit Print of States

WARDOWSKI, W., SOULE, J., GRIERSON, W. and WESTBROOK, G., 1979. Florida citrus quality test. Univ. of Fla.. *Coop. Ext. Serv. Bull.* **188.**

- WEIR, R.G. and CRESSWELL, G.C., 1993. Plant nutrient disorders. Volume
 1. Temperate and subtropical fruit and nut crops. Biological and Chemical Research Institute. Inkata Press, Melbourne / Sidney. 78
- YAKUSHIJI, H., MORINAGA, K. and NONAMI, H., 1998. Sugar accumulation and partitioning in Satsuma mandarin tree tissues and fruit response to drought stress. J. Amer. Soc. Hort. Sci. 123, 791-726.
- YAKUSHIJI, H., NONAMI, H., FUKUYAMA, T., ONO, S., TAKAGI, N. and HASHIMOTO, Y., 1996. Sugar accumulation enhanced by osmoregulation in Satsuma mandarin fruit. *J. Amer. Soc. Hort. Sci.* **121**, 446-472.



Chapter 6

FRUIT CHEMICAL CHARACTERISTICS AS INFLUENCED BY ROOTSTOCK

Abstract

In a study conducted at the Experimental farm of the University of Pretoria in 2001, three rootstocks (Rough lemon, Swingle citrumelo and X639) were evaluated for their effect on soluble solid content in the juice of fruit and per ton fruit of 'Valencia' oranges. Two samples were taken during the maturation period (13/6 and 21/8). Juice percentage and titratable acid decreased while soluble solids, the solid to acid ratio and soluble solids per ton increased between sample dates. The highest soluble solids for juice and per ton was achieved by fruit from scions grafted on Swingle citrumelo. Fruit from Rough lemon rootstock yielded the highest solid to acid ratio and lowest titratable acid.



Introduction

That rootstocks influence the quality of citrus fruits produced by the scion cultivar has long been recognised (Bitters, 1961; Gardner, 1969; Monteverde *et al.*, 1988; Recupero *et al.*, 1992; Sosa *et al.*, 1992; Tuzcu *et al.*, 1992; Georgiou and Gregoriou, 1999; Georgiou, 2000). Rootstocks have also been found to cause variation in nutrient concentrations in citrus leaves through the enhancement of absorption and translocation of some nutrients (EI-Shazly *et al.*, 1992, Georgiou, 2000; Zekri, 2000). Yield (Wright and Aubert, 1999; Georgiou, 2000; Zekri, 2000), disease (Casale and Baldwin, 1996) and nematode (Duncan *et al.*, 1994; Noling, 1997; Niles *et al.*, 1995) resistance, and salt tolerance (Vardi *et al.*, 1988; Syvertson and Lloyd, 1994) to name a few, are also affected by rootstock.

The objective of this study was to confirm previous findings on the influence of various rootstocks on the physical characteristics and chemical composition of scion fruit. And in specific that of Rough lemon, Swingle citrumelo and X639 on four year old 'Valencia' orange fruit.

Materials and Methods

Characteristics of the experimental plot

Trees used in this study originated from a trial started at the University of Pretoria Experimental farm in 1997 and planted in 200 L black planting bags supported by wire mesh. The study was abondoned in 2000 after which no fertilisation was applied and trees were irrigated once a week. During the previous study (1997-2000), the trees were subjected to a nutrient solution containing 25 mg N / L as NH₄NO₃, 20 mg K / L as K₂SO₄, and trace elements of a commercial foliar spray (Microplex, South Africa), containing 1.68 Fe, 0.03 Cu, 0.02 Zn, 0.05 B and 0.05 mg Mo / L. Sodium and chloride were added to the nutrient solution as combination (12.7 mM Na / L and 13.1 mM Cl / L). The irrigation was carried out manually using a watering can when the



soil matrix potential reached the threshold of 30 kPa. Fruit were sampled from 'Valencia' (*Citrus sinensis* (L.) Osb.) orange trees grafted on Rough lemon (*C. limon* (L.) Burm. f.), Swingle citrumelo (*C. paradisi X P. trifoliata*) and X639 (*C. reticulata X P. trifoliata*) rootstocks on 13/6/2001 and 21/8/2001 with six and three fruit per treatment replica respectively.

Fruit quality determinations

Fruit weight, juice weight, peel thickness, total soluble solids, titratable acidity, and solid to acid ratio were measured for individual fruit. Fruit were sectioned equatorally so that peel thickness could be measured with an electronic hand caliper and the juice extracted by hand with a Pineware CS2 citrus juicer. Total soluble solids were determined with a temperature-compensating digital refractometer (Palette PR-101) and titratable acidity by titration of a 10 ml aliquot of juice using 0.1N NaOH to an endpoint with phenolphthalein as an indicator (Wardowski *et al.*, 1979).

Experimental design and statistical analyses

Data was statistically analysed as a complete randomised design with three treatments and ten replications per treatment. One way Anova according to Tukey's t-test at 5% level of significance was applied to the data.

Results

Fruit grafted on Rough lemon (RL) rootstock were larger with thicker rinds on both sample dates, followed by X639 (Table 6.1). In all cases the larger the fruit, the thicker the rind. Fruit diameter and rind thickness decreased between sample dates.

Juice percentage during the first sampling (13/6) was highest for Swingle citrumelo (SC) which differed significantly from X639 (Figure 6.1a). By the second sampling (21/8) juice percentage for all rootstocks decreased with SC indicating the highest decrease at 7.2 %, X639 at 6.9 % and RL at 0.3 %. In



all rootstocks an increase in soluble solids was observed between samplings in Figure 6.1b. No significant trends between rootstocks were found for soluble solid content in the juice of fruit for either sampling dates. Titratable acid did not differ between SC and X639, and were significantly higher than in RL (Figure 6.1c). Acid content decreased between sample dates continuing a comparable trend between rootstocks. The solid to acid ratio (Figure 6.1d) was higher for fruit from RL on both sample dates due to the lower titratable acid on both occasions.

Table 6.1 Fruit diameter and rind thickness of 'Valencia' orange fruit as influenced by rootstock on two sample dates. Means with different letters differ significantly at 5% level between rootstocks for single dates.

Rootstock	Rough lemon	Swingle citrumelo	X639	
Physical characteristic				
Fruit diameter				
13/6	64.14 a	58.74 b	59.27 b	
21/8	61.28 a	57.22 b	58.05 b	
Rind thickness	1.00			
13/6	5.56 a	5.14 b	5.23 b	
21/8	5.14 a	4.35 b	4.63 b	

The highest soluble solids per metric ton were yielded during the first sample date by fruit from scions grafted on RL but were surpassed by fruit on SC in the second sampling (Figure 6.2). The rootstock X639 achieved intermediate values during the second date above that of RL.

Discussion

A rootstock should be adaptable to climate and soil, tolerant to disease, and induce high yield and fruit quality (Monteverde *et al.*, 1988). Principle juice constituents followed normal changes in chemical composition during maturation, soluble solids increased, titratable acid decreased, and the solid to acid ratio increased for fruit in this study as described by Sinclair (1961).





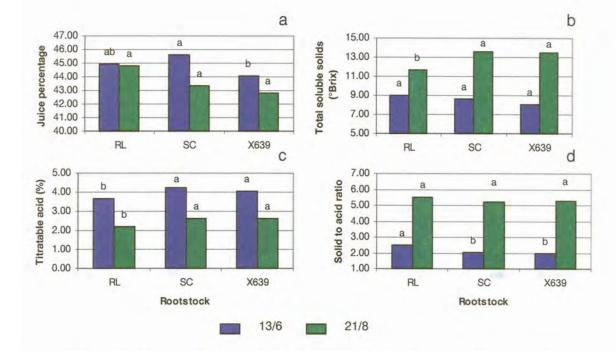


Figure 6.1 Changes in juice percentage (a), soluble solids (b), titratable acid (c) and solid to acid ratio (d) at two sample dates (13/6 and 21/8) for 'Valencia' oranges grafted on Rough lemon (RL), Swingle citrumelo (SC) and X639. Means with different letters in each series differ at 5% level between rootstocks for a single sample date.

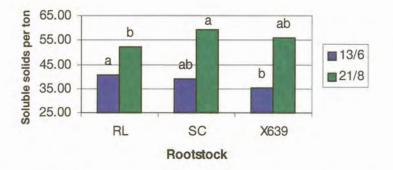


Figure 6.2 Soluble solids per metric ton at two sample dates (13/6 and 21/8) for 'Valencia' oranges grafted on Rough lemon (RL), Swingle citrumelo (SC) and X639. Means with different letters in each series differ at 5% level between rootstocks for a single sample date.



Juice percentage decreased in this study which is contrary to findings by Sinclair (1961). This could be due to the fact that August 2001 was accompanied by very hot and dry conditions, and that fruit were sampled beyond standards for fresh consumption and had already started to dehydrate after transpiration from stomata of fruit peel surfaces (Yakushiji *et al.*, 1998).

The South African Citrus Industry has placed its focus largely on the breeding and evaluation of scion and rootstock selections for fresh consumption, grossly neglecting the requirements for that of processing. Even in international literature reference is seldom made to the suitability of a scion or rootstock for the production of high soluble solids per metric ton. Rough lemon is regarded as a vigorous rootstock susceptible to the citrus nematode (Tylenchulus semipenetrans) and Pythophthora root rot. The rootstock is excellent for the production of round oranges used for processing (Anon, 1997). Swingle citrumelo and X639 are considered as intermediate rootstocks under South African conditions (Anon, 1997). Hybrid X639 is a Cleopatra mandarin (Citrus reticulata) and P. trifoliata crossing made in the early fifties by Dr. Hojby (Von Broembsen, 1985). Results obtained indicated X639 to have characteristics similar to that of Swingle citrumelo (Von Broembsen, 1985). Fruit sizes are medium to large with excellent internal quality (Anon, 1997).

From results attained in this study indicated higher soluble solids in juice and per metric ton for rootstocks derived from *P. trifoliata* crossings. In a study conducted by Anderson and Beñatena (1996) twelve orange cultivars budded on Rough lemon were most productive while Trifoliate orange (*P. trifoliata*) and Troyer citrange (*C. sinensis* X *P. trifoliata*) produced smaller trees with highest values of soluble solids out of six rootstocks evaluated. The practical implications of this study would be to consider Swingle citrumelo and X639 for new plantings of 'Valencia' oranges due to high soluble solids in juice and per ton, average titratable acid and solid to acid ratio. However, the high productivity of Rough lemon could lead to a higher production of soluble solids per hectare (Anon, 1997) which should be kept in mind when markets for produce are considered before planting. Unfortunately in this experiment yield



and thus the solids production per tree could not be attained due to the theft of fruit during the season. Yield is an important consideration when comparing rootstock and especially when fruit are produced solely for processing.

References

- ANDERSON, C.M. and BEñATENA, H.N., 1996. Behaviour of twelve orange cultivars on six rootstocks in Argentina. *Proc. Int. Soc. Citric.* **1**, 103-108.
- ANON, 1997. Rootstock selections. Chapter 6, 8-10. Citrus Production Guidelines Part 1. Outspan International Ltd., South Africa.
- BITTERS, W.P., 1961. Physical characteristics and chemical composition as affected by scions and rootstocks. Chapter 3, 56-95. In W.B. SINCLAIR (ed.), The orange: Its biochemistry and physiology. University of California, Division of Agricultural Sciences, Berkley, USA.
- CASALE, W.S. and BALDWIN, J.C., 1996. Tree survival in long-term citrus rootstock field trials. *Proc. Fla. State Hort. Soc.* **108**, 73-77.
- DUNCAN, L.W., INSERRA, R.N. and O'BANNON, J.H., 1994. Reproduction of a Florida population of *Tylenchulus semipenetrans* on resistant citrus rootstocks. *Plant Dis.* **78**, 1067-1071.
- EL-SHAZLY, S.M., ALCARAZ, C.F. and CARPENA, O., 1992. Effect of some citrus rootstocks on leaf mineral contents of young and adults lemon trees. *Proc. Int. Soc. Citric.* 1, 275-279.
- GARDNER, F.E., 1969. A study of rootstock influence on citrus fruit quality by fruit grafting. *Proc. Ist Int. Citrus Symp.* **1**, 359-364.
- GEORGIOU, A., 2000. Performance of 'Nova' mandarin on eleven rootstocks in Cyprus. Scientiae Hort. 84, 115-126.
- GEORGIOU, A. and GREGORIOU, C., 1999. Growth, yield and fruit quality of 'Shamouti' orange on fourteen rootstocks in Cyprus. *Scientiae Hort.* **80**, 113-121.



- MONTEVERDE, E.E., REYES, F.J., LABOREM, G. and RUIZ, J.R., 1988. Citrus rootstocks in Venezuela: Behaviour of 'Valencia' orange on ten rootstocks. *Proc. VIth Int. Citrus Congr.* 1, 47-55.
- NILES, R.K., FRECKMAN, D.W. and ROOSE, M.L., 1995. Use of trifoliate orange as a comparative standard for assessing the resistance of citrus rootstock to citrus nematode. *Plant Dis.* **79**, 813-818.
- NOLING, J.W., 1997. Nematode management in fruit and nut crops: Citrus. Florida Nematode Management Guide. Department of Entomology and Nematology, Florida Co-operative Extension Service, Institute of Food and Agricultural Sciences, University of Florida.
- RECUPERO, R.G., STARRANTINO, A., MERTELLI, S. and SELLETTI, A., 1992. Performance of 'Navelina' ISA315 on 15 rootstocks in 'Metaponto' area. Proc. Int. Soc. Citric. 1, 259-261.
- SOSA, F., MENDT, R., AVILAN, L., GOMEZ, K. and OCHOA, F., 1992. Behaviour of limes and lemons budded on Volkamer lemon in Venezuela. *Proc. Int. Soc. Citric.* 1, 252-255.
- SINCLAIR W.B., 1961. Principle juice constituents. Chapter 5, 131-160. In:
 W.B. SINCLAIR (ed.), The orange: Its biochemistry and physiology.
 University of California, Division of Agricultural Sciences, Berkeley, USA.
- SYVERTSON, J.P. and LLOYD, J.J., 1994. Citrus. Chapter 4, 65-99. In: B. SCHAFFER and P.C. ANDERSON (eds), Handbook of environmental physiology of fruit crops, Volume 2: Sub-tropical and tropical crops. CRC Press, Inc.
- TUZCU, Ö., KAPLANKIRAN, M., DÜZENOGLU, S., BAHÇECI, I. and YESILIGLU, T., 1992. Effect of some citrus rootstocks on the yield and quality of the 'Washington Navel' orange variety in Adana (Turkey) conditions. *Proc. Int. Soc. Citric.* 1, 270-274.
- VARDI, A., SPEIGEL-ROY, P., BEN-HAYYIM, G., NEUMANN, H. and SHALHEVET, J., 1988. Response of Shamouti orange and Minneola Tangelo on six rootstocks to salt stress. *Proc. VIth Int. Citrus Congr.* 1, 75-82.
- VON BROEMBSEN, L.A., 1985. Citrus rootstocks How to choose? South African Citrus Exchange Ltd., South Africa.



- WARDOWSKI, W., SOULE, J., GRIERSON, W. and WESTBROOK, G., 1979.
 Florida citrus quality test. University of Florida, USA. *Coop. Ext. Serv. Bull.*188.
- WRIGHT, G.C. and AUBERT, B., 1999. Early results of scion and rootstock trials for lemon in Arizona. Proc. Vth World Congr. Int. Soc. Citrus Nurserymen, 2, 231-239.
- YAKUSHIJI, H., MORINAGA, K. and, NONAMI, H., 1998. Sugar accumulation and partitioning in satsuma mandarin tree tissues and fruit in response to drought stress. J. Amer. Soc. Hort. Sci. **123**, 719-726.
- ZERKI, M., 2000. Citrus rootstock affect scion nutrition, fruit quality, growth, yield and economic return. *Fruits Paris*, **55**, 231-239.



Chapter 7

FRUIT CHEMICAL CHARACTERISTICS AS INFLUENCED BY CLIMATIC CONDITIONS

Abstract

The fact that climate affects fruit quality is well known. Fruit quality data was obtained from the Magaliesburg Citrus Co-operation (MCC) for the last three seasons. Soluble solids (°Brix) and soluble solids per metric ton were annually compared to rainfall within the production area. Heat units for the years 1999 and 2000 were correlated to the soluble solids per metric ton for fruit delivered at the MCC. A high correlation was found between the internal quality and rainfall indicating a decrease in fruit quality within years of high downpour. Although no high correlation coefficient was found for heat units, in general the soluble solids per ton increased linearly over time but plateaued towards the end, before decreasing.



Introduction

More than most fruits, citrus quality varies sharply with climate (Grierson and Ting, 1978). The comparison of fruit quality parameters is a useful diagnostic tool for the rapid detection of differences between the effects of year-to-year weather patterns (Shalhevet and Levy, 1990).

The heat unit approach has been widely used to predict crop maturity for corn, tomatoes and peas for harvesting and has also been suggested to predict seasonal changes in the solid to acid ratio for practical applications in the citrus industry (Chen, 1990).

Jones *et al.* (1962) determined that fruit composition was more closely related to heat units than to other measured factors of climate such as maximum, minimum or mean temperature, total sunlight, etc. Chandler and Nicol (1978) developed mathematical relations between maturation periods and quality factors, such as soluble solids and acid contents, and the ratios thereof, for the prediction of the best date to harvest several months in advance of commercial maturity. The accuracy of linear models was also found comparable to that of the conventional heat unit system for early estimation of seasonal change in soluble solids and solid to acid ratio (Chen, 1990).

The aim of this study was to attempt to establish possible reasons for the large variation observed in soluble solids per metric ton between years within the production area of the Magaliesburg Citrus Co-operation (MCC).

The MCC has only in recent years implemented a program for detailed data collection of fruit to be processed. Thus, due to the limited seasonal data available from the MCC the results represented are only indicative of possible trends and it is recommended that a minimum of at least ten seasons data be used to obtain more reliable trends.

Freemen T.: MSc Thesis Chapter 7



Materials and Methods

Four years consecutive fruit quality data for 'Valencia Late' orange fruit grown in the Brits production area was obtained from the MCC for the years 1998, 1999, 2000 and available data for 2001. Data from three weather stations (Brits, Buffelspoort, and Rustenburg) were obtained from the AGROMET Section of the ARC-ISWC (Agricultural Research Council Institute for Soil, Water and Climate). Rainfall was confirmed by producers within the production area. Rainfall for a season was determined from September of the previous year to the end of September of the current year encompassing an entire fruit growth and maturation period. The cumulative summation of heat units was determined similarly to that of rainfall except summation continued to date of delivery to the processing plant. Upon closer inspection of the fruit quality data, it was found that the 1998 season was too incomplete to include in the study.

Soluble solids per metric ton were tested for normality by the REG procedure of SAS (Statistical Analysis System). The remaining data was tested for normality by a Proc Universite and variance analysis was performed using the GLM procedure of SAS computer program (Anon, 1989). Means were compared according to a students t-test at a 5% level of significance.

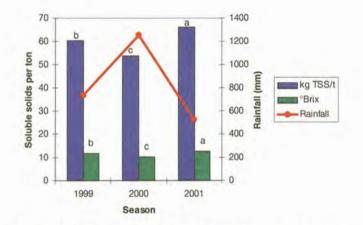
Results

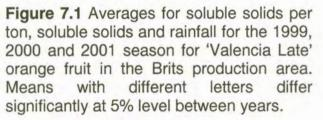
The 2000 season was characterised by abnormal high rainfall (Figure 7.1). Juice percentage, and to a lesser extent soluble solids (°Brix), remained constant over the three seasons while soluble solids per metric ton varied more distinctly according to rainfall experienced during the fruit growth and maturation period.

Over the three seasons studied for soluble solids and four seasons for soluble solids per metric ton, rainfall indicated a strong correlation for both parameters



(Figure 7.2). The 100% fit of the regression line to soluble solid data (Figure 7.2a) is due to the too few data points, and will decrease with the addition of new seasons data. The line is however useful to indicate trends over the past three seasons in that with decreasing rainfall during fruit growth and maturation, an increase in soluble solids is observed. Similarly, soluble solids per metric ton increase with decreasing rainfall (Figure 7.2b) until reaching a minimum at 473 mm rainfall.





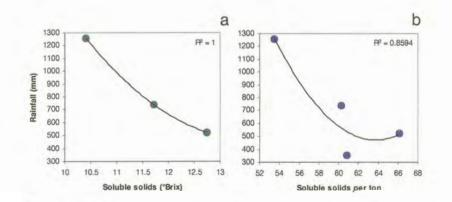


Figure 7.2 Regression analysis for averages over a three year period for soluble solids (a) and four year period for soluble solids per metric ton (b), in the 'Valencia Late' orange fruit from the Brits production area. Data represented is not sufficient to conclude reliable long term trends.



In Figure 7.3 a correlation between heat units accumulated over the fruit growth and maturation period and total soluble solids per metric ton delivered is indicated for the 2000 season. The regression line showed a poor (less than 10%) fit to data. As increase in heat units is connected to time, the trend displayed in Figure 7.3 is comparable to that found for data in Chapter 3 and 5, where soluble solids per metric ton initially increase, plateau and then decrease.

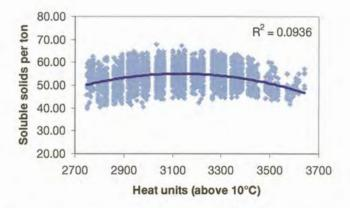


Figure 7.3 Regression analysis for 2668 individual data points during the 2000 season for 'Valencia Late' orange fruit produced in the Brits production area. Heat units were compiled from three weather stations and summed cumulatively per day from September 1999 to date of delivery in 2000 covering the entire fruit growth and maturation period.

Discussion

The decisive factor for fruit quality remains climate of which rainfall has the greatest influence. The higher soluble solids per metric ton observed in lower rainfall seasons can be attributed to increased photosynthate translocation into fruit leading to higher sugar accumulation in juice sacs as found by Yakushiji *et al.* (1998) for moderately drought stressed trees. In general water shortage causes increased concentrations of soluble solids in citrus juice (Kuriymama *et al.*, 1981; Cruse *et al.*, 1982; Ginestar and Casale, 1996; Yakushiji *et al.*, 1996). Trees grown under conditions of abundant soil



moisture produce fruit high in juice, low in soluble solids, and low in acid content (Jones, 1961; Jones *et al.*, 1962).

The fact of the matter is that the available data obtained from the MCC is too little to be able to formulate reliable long term conclusions within the Brits production area. The information generated is however useful in the formation of a preliminary understanding of factors affecting juice quality parameters, as mean average temperatures did not differ significantly between years.

References

- ANON, 1989. SAS/STAT* User's guide. Version 6, Fourth Edition, Volume 2, CARRY, N.C.: SAS Institute Inc, 891.
- CHANDLER, B.V. and NICOL, K.J., 1978. Can we predict the quality of citrus crops? *Proc. Int. Soc. Citric.* **1**, 30.
- CHEN, C.S., 1990. Models for seasonal changes in °Brix and ratio of citrus fruit juices. *Proc. Fla. State Hort. Soc.* **103**, 251-255.
- CRUSE, R.R., WIEGLAND, C.L. and SWANSON, W.A., 1982. The effects of rainfall and irrigation management on citrus juice quality in Texas. J. Amer. Soc. Hort. Sci. 107, 767-770.
- GINESTAR, C. and CASTLE, J.R., 1996. Responses of young Clementine citrus trees to water stress during different phenological periods. J. Hort. Sci. 71, 551-559.
- GRIERSON, W. and TING, S.V., 1978. Quality control of fruit and products. Proc. Int. Soc. Citric. 1, 21-27.
- JONES, W.W., 1961. Environmental and cultural factors influencing the chemical composition and physical characters. Chapter 2, 25-55. In: W.B. SINCLAIR (ed.), The Orange: Its Biochemistry and Physiology. University of California, Division of Agricultural Sciences, Berkley, USA.



- JONES, W.W., EMBLETON, T.W. and CREE, C.B., 1962. Temperature effects on acid, brix in 'Washington Navel' oranges. *Calif. Citrogr.* **2**, 132-134.
- KURIYAMA, T., SHIMOOSAKO, M., YOSHIDA, M. and SHIRAISHI, S., 1981. The effect of soil moisture on the fruit quality of satsuma mandarin (*Citrus unshiu* Marc.). *Proc. Int. Soc. Citric.* 2, 524-527.
- SHALHEVET, J. and LEVY, Y., 1990. Citrus trees. Chapter 32, 951-985. In: STEWART, B.A. and NIELSEN, D.R. (eds). Irrigation of agricultural crops. Agronomy Monograph, ASA, Madison, Wisconsin, USA.
- YAKUSHIJI, H., MORINAGA, K. and NONAMI, H., 1998. Sugar accumulation and partitioning in Satsuma mandarin tree tissues and fruit response to drought stress. J. Amer. Soc. Hort. Sci. 123, 791-726.
- YAKUSHIJI, H., NONAMI, H., FUKUYAMA, T., ONO, S., TAKAGI, N. and HASHIMOTO, Y., 1996. Sugar accumulation enhanced by osmoregulation in Satsuma mandarin fruit. J. Amer. Soc. Hort. Sci. 121, 446-472.



Chapter 8

OVERALL DISCUSSION AND CONCLUSION

Members of the Magaliesburg Citrus Co-operative (MCC) are rewarded according to the kilogram total soluble solids per metric ton delivered. In Figure 8.1 the influence of juice percentage and measured °Brix are indicated. These two factors go hand in hand. A high soluble solid per metric ton can hardly be achieved if both variables are not at an optimum. However, these two factors should not be seen in isolation. Although juice percentage and °Brix determine the kilogram soluble solids per metric ton, yield has the most profound effect on the amount of soluble solids produced per hectare, followed by °Brix and juice percentage respectively.

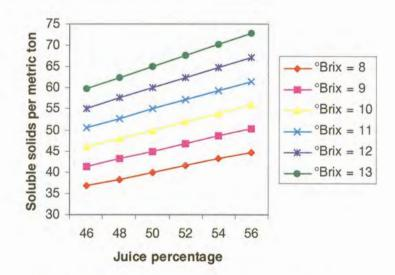


Figure 8.1 Soluble solids per metric ton as influenced by juice percentage and °Brix. Kilogram soluble solids per metric ton = (Juice% x °Brix) / 10.

Fruit from different canopy positions differ in internal fruit quality. Winter girdling of branches did not improve the soluble solid content in fruit from various canopy positions and would not be recommended on a commercial scale although earlier girdling treatments could prove more effective. Citrus trees were found insensitive to girdling treatments by Verynne (2000).



Soluble solids per fruit and per metric ton were influenced by the fruits position in the canopy, with external upper fruit having higher soluble solid concentrations. Verynne (2000) observed an increase in soluble solids for Nules clemintines but not in Mihowase satsumas during the second year of exposing internally-borne fruit to direct sunlight, by means of summer girdling. Further studies should be conducted to determine temperature and irradiance levels for specific positions in the canopy and correlated to internal fruit quality for the specific position. Lighting in an orchard should also remain an important consideration. The more light penetrating into the canopy the better, as has been proved by several authors (Reitz and Sites, 1948; Richardson and Mooney, 1992; Verynne, 2000).

The application of various organic, inorganic and biological amendments to the soil yielded various results on the improvement of soluble solids per fruit and per metric ton. Biological nematicides performed poorly in comparison to commercial aldicarb treatments. White reflective plastic increased yield and soluble solid production per hectare while aldicarb increased fruit weight and kilogram soluble solids per metric ton. Organic mulch indicated no obvious increase in internal fruit quality. Tree crops do not react immediately to treatments applied to the soil and good root health is always advisable even though there is no direct influence on internal quality. According to the findings of Verynne (2000) riding increased the soluble solid content of Bahaininha Navel. Less focus should be placed on trying to increase established orchards and more on the increase of soluble solids from the-getgo of new plantings.

When comparing two non-adjunct orchards in terms of fruit quality, large variation in physical as well as chemical parameters were found present in the 2000 season and absent in the 2001 season. While no apparent differences could be found between the orchards, the most probable explanation would be the subsoil clay layer found from 30 cm in the orchard with highest soluble solid per fruit and per metric ton. The 2000 was characterised by abnormal high rainfall and leached most of the plant available nitrogen and potassium in the orchard with no restricting soil layers.



The monitoring of changes in physical and chemical characteristics during the growth and maturation of the fruit yielded valuable information in reconsidering the harvest date for optimal gain in soluble solids per metric ton. Results indicate that the highest levels of soluble solids (°Brix) do not coincide with that of soluble solids per metric ton as juice percentage is still increasing. In the long run it would be advisable to determine these trends for all the cultivars used for processing at the MCC to gain maximum profits. Fruit chemical characteristics were severely influenced by prevailing weather conditions experienced during September 2000. Harvest should thus be avoided after severe weather or stress extremes as the results in this study indicate that a financially viable level of soluble solids per metric ton was only again recovered after two weeks following the stress condition.

Three rootstocks, Rough lemon, Swingle citrumelo and X639 were evaluated on the University Experimental farm. Swingle citrumelo has progressed to one of the most popular rootstocks in use by the citrus industry (Anon, 1997) and yielded the best results when soluble solids per metric ton were compared.

Climate has long been known to influence the vegetation found in a particular region. This is no different for citrus. The high rainfall experienced in the 2000 season made for good comparison between years. After the best choice of cultivar, rootstock, location, soil preparation and cultural practices have been made, climate still has the determining effect on internal quality. Under abnormal conditions, the best choices made will buffer the severity of the effects on fruit quality, but will always play a minor role.

References

ANON, 1997. ANON, 1997. Rootstock selections. Chapter **6**, 8-10. Citrus Production Guidelines Part 1. Outspan International Ltd., South Africa.



REITZ, H.J. and SITES, J.W., 1948. Relation between position on tree and analysis of citrus fruit with special reference to sampling and meeting internal grades. *Proc. Fla. State Hort. Soc.* **54**, 80-90.

vises through the ment-

- RICHARDSON, A.C. and MOONEY, P.A., 1992. Effect of modified soil and canopy temperatures on satsuma mandarin. *Proc. Int. Soc. Citric.* **1**, 435-438.
- VERYNNE, J. S., 2000. Manipulation of internal fruit quality in citrus. MSc dissertation, Department of Horticultural Sciences, University of Stellenbosch, South Africa.